					200G=i4s8i1T7WKD8	
PIONEER INVESTMENTS	Donnelley Financial	lswdoc3	LSW	07-Oct-2024 07:49 EST	844673 N-CSR_2.CTL	4
<b>ANNUAL REPORT (FUNDS</b>			ICB			00

Page 1 of 2

**Edgar Submission** Flags> Submission Type>N-CSR Contact> Name>Donnelley Financial Solutions Phone Number>212-341-7770 Filer> Filer Id>0001331854 Filer Ccc>fy#te5dk Sros> Sro Id>NONE Period Of Report>07-31-2024 Inv Company> Inv Company Type>N-1A Notifications> Internet Notification Address>icb@dfinsolutions.com Series Classes> Report Series Class> Rpt Series Class Info> Series Id>**S000010109** Class Id>C000028039 Class Id>C000028041 Class Id>C000028042 Class Id>C000160063 Class Id>C000166298 Rpt Series Class Info> Series Id>S000035110 Class Id>C000108029 Class Id>C000108030 Class Id>C000108031 Class Id>C000149634 Class Id>C000149635 Rpt Series Class Info> Series Id>S000072337 Class Id>C000228470 Class Id>C000228471 Class Id>C000228472 Class Id>C000228473 Rpt Series Class Info> Series Id>S000077846 Class Id>C000238425 Class Id>C000238426 Class Id>C000238427 Class Id>C000238428 Documents> Document> Conformed Document Type>N-CSR Description>N-CSR Ixbrl> [844673.IXBRL] Html> [844673.ITEM2] [844673.FIN1] [844673.FIN2] [844673.FIN3] [844673.FIN4] [844673.ITEM8] [844673.SIG] Document> Conformed Document Type>EX-99.CODE ETH Description>EX-99.CODE ETH Html> [844673.EX99\_CODE] Document> Conformed Document Type>EX-99.CERT Description>EX-99.CERT Html>

					200G=i4s8i1T7WKD8	
PIONEER INVESTMENTS	Donnelley Financial	lswdoc3	LSW	07-Oct-2024 07:49 EST	844673 N-CSR_2.CTL	4
<b>ANNUAL REPORT (FUNDS</b>			ICB			0C
					Page 2 o	f 2

[844673.EX99\_CERT] Document> Conformed Document Type>EX-99.906 CERT Description>EX-99.906 CERT Html> [844673.EX99\_906CT] Document> Conformed Document Type>EX-99.IND PUB ACCT Description>EX-99.IND PUB ACCT Html> [844673.EX99\_ACCT] Document> Conformed Document Type>EX-101 Description>EX-101 Xbrl> [844673.EX-101]

PIONEER INVESTMENTS	Donnelley Financial	FWPLAN-PR33	LSW	02-0ct-2024 10:06 EST	844673 IXBR	L output	1*
<b>ANNUAL REPORT (FUNDS</b>			ICB		hartim _83838 charti charti charti charti charti charti	IXB	00
						Page 1 o	of 35

					200G=i4s8h5vPPpmR		
PIONEER INVESTMENTS	Donnelley Financial	FWPLAN-PR33	LSW	02-Oct-2024 10:06 EST	844673 IXBR	L output	1*
<b>ANNUAL REPORT (FUNDS</b>			ICB		hartim _83838 charti charti charti charti charti charti	IXB	0C
						Page 2 o	f 35

**UNITED STATES** SECURITIES AND EXCHANGE COMMISSION Washington, D.C. 20549

# FORM N-CSR

# CERTIFIED SHAREHOLDER REPORT OF REGISTERED MANAGEMENT INVESTMENT COMPANIES

# Investment Company Act file number 811-21781

**Pioneer Series Trust IV** (Exact name of registrant as specified in charter)

60 State Street, Boston, MA 02109 (Address of principal executive offices) (ZIP code)

Christopher J. Kelley, Amundi Asset Management, Inc., 60 State Street, Boston, MA 02109 (Name and address of agent for service)

Registrant's telephone number, including area code: (617) 742-7825

Date of fiscal year end: July 31

Date of reporting period: July 31, 2024

# Item 1. Report to Stockholders.

(a) The registrant's annual report transmitted to shareholders pursuant to Rule 30e-1 under the Investment Company Act of 1940 is as follows:



# **Pioneer Securitized Income Fund**

CLASS A / SIFFX

# ANNUAL SHAREHOLDER REPORT | JULY 31, 2024

This annual shareholder report contains important information about Pioneer Securitized Income Fund ("Fund") for the period of August 1, 2023 to July 31, 2024. You can find additional information about the Fund at <a href="https://www.amundi.com/usinvestors/Resources/Shareholder-Reports">https://www.amundi.com/usinvestors/Resources/Shareholder-Reports</a>. You can also request this information by contacting us at 1-800-

225-6292. This report describes changes to the Fund that occurred during the reporting period.

# What were the Fund costs for the last year?

(Based on a hypothetical \$10,000 investment)

Class Name	Costs of a \$10,000 investment	Costs paid as a percentage of a \$10,000 investment
Class A	\$95	0.90%

# How did the Fund perform last year and what affected the Fund performance?

- For the fiscal year ended July 31, 2024, the Fund's Class A shares at NAV returned 11.88%. For the same period, the Fund's broad-based benchmark, the Bloomberg U.S. Aggregate Bond Index, returned 5.10%. The performance benchmark, the Bloomberg U.S. Securitized MBS/ABS/CMBS Index, returned 5.07% over the period.
- The Fund's returns relative to the performance benchmark benefited from allocations to non-agency mortgage-backed securities (RMBS), collateralized loan obligations (CLO), asset-backed securities, U.S. government agency mortgagebacked securities, and commercial mortgage-backed securities (CMBS).
- Both sector allocation and security selection contributed to the Fund's returns relative to the performance benchmark.
- Residential mortgage credit generated positive returns for the year and was the strongest performing sector as US housing
  prices remained resilient despite still-elevated mortgage rates. The portfolio's allocation to residential credit-risk-transfer
  securities was the strongest contributing subsector.
- Asset-backed securities (ABS) were an overall contributor to total return and relative returns versus the performance benchmark for the year led by a strong showing from the portfolio's auto ABS exposure. As corporate spreads tightened during the year, so did auto ABS spreads. The elevated short-end of the yield curve benefited many of the ABS subsector's short duration exposure.
- The portfolio's exposure to CMBS contributed over the year to returns relative to the performance benchmark, with the securities' high coupons and discount prices leading to gains despite broadly waning investor appetite for CMBS securities with any collateral tied to retail or office.
- The only notable detractor from performance was the Fund's U.S. Treasury futures (derivatives held in the Fund to hedge against interest rate risk) which decreased in value as rates rallied during the period.

# **Fund Performance**

The line graph below shows the change in value of a \$10,000 investment made in Class A shares of the Fund at public offering price during the periods shown, compared to that of the Bloomberg U.S. Aggregate Bond Index and the Bloomberg U.S. Securitized MBS/ABS/CMBS Index.

## GROWTH OF \$10,000

\$12,000			
\$10,000		TID GID O GID O TID GID O	
\$8,000			
\$6,000			
\$4,000			
\$2,000			
so		1	
7/2/21 7/21	7/22	7/23	7/24
	Class A Shares: as of 7/31/24 value of \$11,170		
	Bloomberg U.S. Aggregate Bond Index: as of 7/	31/24 value of \$9,230	

- - - Bloomberg U.S. Securitized MBS/ABS/CMBS Index: as of 7/31/24 value of \$9,357

AVERAGE ANNUAL TOTAL RETURN	1 Year	Since Inception <sup>*</sup>
Class A (with sales charge)	6.85%	3.66%
Class A (without sales charge)	11.88%	5.23%
Bloomberg U.S. Aggregate Bond Index	5.10%	(2.26)%
Bloomherg U.S. Securitized MBS/ABS/CMBS Index	5.07%	(1.95)%

\* Performance of Class A shares shown in the graph above is from the inception of Class A shares on 7/2/21 through 7/31/24. Index information shown in the graph above is from 7/31/21 through 7/31/24.

Call 1-800-225-6292 or visit <u>https://www.amundi.com/usinvestors/Resources/Shareholder-Reports</u> for the most recent month-end performance results. Current performance may be lower or higher than the performance data quoted.

# The performance data quoted represents past performance, which is no guarantee of future results.

The graph and table do not reflect the deduction of taxes that a shareholder would pay on fund distributions or redemption of fund shares.

KEY FUND STATISTICS (as of July 31, 2024)

					200G=i4s8h5vPPpmR		
PIONEER INVESTMENTS	Donnelley Financial	FWPLAN-PR33	LSW	02-Oct-2024 10:06 EST	844673 IXBR	L output	1*
ANNUAL REPORT (FUNDS			ICB		hartim _83838 charti charti charti charti charti charti	IXB	0C
						Page 4 of	f 35

			Page
Fund net assets	\$86,676,905	Asset Backed Securities	38.6%
Total number of portfolio holdings	194^^	Collateralized Mortgage Obligations	33.1%
otal advisory fee paid	\$4,736	U.S. Government and Agency Obligations	17.4%
ortfolio turnover rate	30%	Commercial Mortgage-Backed Securities	10.8%
<ul> <li>Excluding short-term investments an contracts except for options purchase</li> </ul>		Corporate Bonds	0.1%
		* As a percentage of total investments excluding investments and all derivative contracts except a	

Material Fund Changes

Amundi Asset Management US, Inc. (the "Adviser"), the Fund's investment adviser, is currently an indirect, wholly-owned subsidiary of Amundi. On July 9, 2024, Amundi announced that it had entered into a definitive agreement with Victory Capital Holdings, Inc. ("Victory Capital") to combine the Adviser with Victory Capital, and for Amundi to become a strategic shareholder of Victory Capital (the "Transaction"). Victory Capital is headquartered in San Antonio, Texas. The closing of the Transaction is subject to certain regulatory approvals and other conditions. There is no assurance that the Transaction will close.

purchased.

The closing of the Transaction would cause the Fund's current investment advisory agreement with the Adviser to terminate. Under the terms of the Transaction, the Fund's Board of Trustees will be asked to approve a reorganization of the Fund into a corresponding, newly established Victory Fund advised by Victory Capital Management Inc., an affiliate of Victory Capital. The proposed reorganization of the Fund would be sought in connection with the closing of the Transaction. If approved by the Board, the proposal to reorganize the Fund will be submitted to the shareholders of the Fund for their approval. There is no assurance that the Board or the shareholders of the Fund will approve the proposal to reorganize the Fund.

For more complete information, you may review the Fund's next prospectus, which we expect to be available by December 1, 2024 at <u>https://www.amundi.com/usinvestors/Products/Mutual-Funds</u> or upon request at 1-800-225-6292.

# **Changes in Accountants**

On March 25, 2024, Ernst & Young LLP (the "Prior Auditor") resigned as the independent registered public accounting firm of the Fund. There were no disagreements with the Prior Auditor during the two most recent fiscal years and the subsequent interim period through March 25, 2024.

On March 25, 2024, the Audit Committee of the Board approved, and on March 25, 2024, the Board approved, Deloitte & Touche LLP as the independent registered accounting firm of the Fund for fiscal periods ending after March 25, 2024.

# Availability of Additional Information

You can find additional information about the Fund, including the Fund's prospectus, financial information, holdings and proxy voting information, at <a href="https://www.amundi.com/usinvestors/Resources/Shareholder-Reports">https://www.amundi.com/usinvestors/Resources/Shareholder-Reports</a>. You can also request this information by contacting us at 1-800-225-6292.

# Important notice to shareholders

In order to reduce expenses, we will deliver a single copy of prospectuses, proxies, financial reports and other communications to shareholders with the same residential address, provided they have the same last name or we reasonably believe them to be members of the same family. Unless we are notified otherwise, we will continue to send recipients only one copy of these materials for as long as they remain a shareholder of the Fund. If you would like to receive individual mailings, please call 1-800-225-6292 and we will begin sending you separate copies of these materials within 30 days after receiving your request.

33927-00-A-0924



# **Pioneer Securitized Income Fund**

CLASS Y / SYFFX

# ANNUAL SHAREHOLDER REPORT | JULY 31, 2024

This annual shareholder report contains important information about Pioneer Securitized Income Fund ("Fund") for the period of August 1, 2023 to July 31, 2024. You can find additional information about the Fund at https://www.amundi.com/usinvestors/Resources/Shareholder-Reports, You can also request this information by contacting us at 1-800-

https://www.amundi.com/usinvestors/Resources/Shareholder-Reports. You can also request this information by contacting us at 1-800-225-6292. This report describes changes to the Fund that occurred during the reporting period.

# What were the Fund costs for the last year?

(Based on a hypothetical \$10,000 investment)

Class Name	Costs of a \$10,000 investment	Costs paid as a percentage of a \$10,000 investment
Class Y	\$69	0.65%

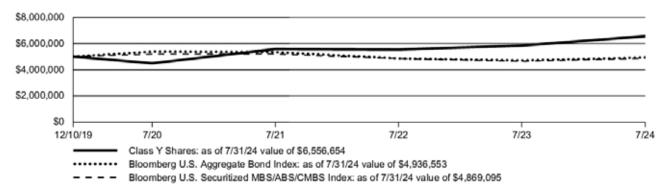
# How did the Fund perform last year and what affected the Fund performance?

- For the fiscal year ended July 31, 2024, the Fund's Class Y shares at NAV returned 12.16%. For the same period, the Fund's broad-based benchmark, the Bloomberg U.S. Aggregate Bond Index, returned 5.10%. The performance benchmark, the Bloomberg U.S. Securitized MBS/ABS/CMBS Index, returned 5.07% over the period.
- The Fund's returns relative to the performance benchmark benefited from allocations to non-agency mortgage-backed securities (RMBS), collateralized loan obligations (CLO), asset-backed securities, U.S. government agency mortgagebacked securities, and commercial mortgage-backed securities (CMBS).
- Both sector allocation and security selection contributed to the Fund's returns relative to the performance benchmark.
- Residential mortgage credit generated positive returns for the year and was the strongest performing sector as US housing
  prices remained resilient despite still-elevated mortgage rates. The portfolio's allocation to residential credit-risk-transfer
  securities was the strongest contributing subsector.
- Asset-backed securities (ABS) were an overall contributor to total return and relative returns versus the performance benchmark for the year led by a strong showing from the portfolio's auto ABS exposure. As corporate spreads tightened during the year, so did auto ABS spreads. The elevated short-end of the yield curve benefited many of the ABS subsector's short duration exposure.
- The portfolio's exposure to CMBS contributed over the year to returns relative to the performance benchmark, with the
  securities' high coupons and discount prices leading to gains despite broadly waning investor appetite for CMBS securities
  with any collateral tied to retail or office.
- The only notable detractor from performance was the Fund's U.S. Treasury futures (derivatives held in the Fund to hedge against interest rate risk) which decreased in value as rates rallied during the period.

# **Fund Performance**

The line graph below shows the change in value of a \$5 Million investment made in Class Y shares of the Fund during the periods shown, compared to that of the Bloomberg U.S. Aggregate Bond Index and the Bloomberg U.S. Securitized MBS/ABS/CMBS Index.

# **GROWTH OF \$5 million**



AVERAGE ANNUAL TOTAL RETURN	1 Year	Since Inception <sup>*</sup>
Class Y	12.16%	6.01%
Bloomberg U.S. Aggregate Bond Index	5.10%	(0.26)%
Bloomberg U.S. Securitized MBS/ABS/CMBS Index	5.07%	(0.51)%

\* Performance of Class Y shares shown in the graph above is from the inception of Class Y shares on 12/10/19 through 7/31/24. Index information shown in the graph above is from 12/31/19 through 7/31/24.

The Fund acquired the assets and liabilities of Pioneer Securitized Income Fund (the "Predecessor Fund") on June 30, 2021 (the "Reorganization"). As a result of the Reorganization, the Predecessor Fund's performance and financial history became the performance and financial history of the Fund. The performance of Class Y shares of the Fund is the performance of the common shares of the Predecessor Fund for periods prior to the Reorganization, and has not been restated to reflect any differences in expenses.

Call 1-800-225-6292 or visit <u>https://www.amundi.com/usinvestors/Resources/Shareholder-Reports</u> for the most recent month-end performance results. Current performance may be lower or higher than the performance data quoted.

## The performance data quoted represents past performance, which is no guarantee of future results.

The graph and table do not reflect the deduction of taxes that a shareholder would pay on fund distributions or redemption of fund shares.

				200G=14s8h5vPPpmR	
PIONEER INVESTMENTS	Donnelley Financial	FWPLAN-PR33 LSW	02-Oct-2024 10:06 EST	844673 IXBRL output	1,
<b>ANNUAL REPORT (FUNDS</b>		ICB		hartim_83838 charti charti IXB	00

# (as of July 31, 2024)

Fund net assets	\$86,676,905
Total number of portfolio holdings	194^^^
Total advisory fee paid	\$4,736
Portfolio turnover rate	30%

Excluding short-term investments and all derivative contracts except for options purchased.

# (as of July 31, 2024)<sup>\*</sup>

Page 6 of 35

Asset Backed Securities	38.6%
Collateralized Mortgage Obligations	33.1%
U.S. Government and Agency Obligations	17.4%
Commercial Mortgage-Backed Securities	10.8%
Corporate Bonds	0.1%
* As a percentage of total investments excluding short-te	- rm

\* As a percentage of total investments excluding short-term investments and all derivative contracts except for options purchased.

# **Material Fund Changes**

Amundi Asset Management US, Inc. (the "Adviser"), the Fund's investment adviser, is currently an indirect, wholly-owned subsidiary of Amundi. On July 9, 2024, Amundi announced that it had entered into a definitive agreement with Victory Capital Holdings, Inc. ("Victory Capital") to combine the Adviser with Victory Capital, and for Amundi to become a strategic shareholder of Victory Capital (the "Transaction"). Victory Capital is headquartered in San Antonio, Texas. The closing of the Transaction is subject to certain regulatory approvals and other conditions. There is no assurance that the Transaction will close.

The closing of the Transaction would cause the Fund's current investment advisory agreement with the Adviser to terminate. Under the terms of the Transaction, the Fund's Board of Trustees will be asked to approve a reorganization of the Fund into a corresponding, newly established Victory Fund advised by Victory Capital Management Inc., an affiliate of Victory Capital. The proposed reorganization of the Fund would be sought in connection with the closing of the Transaction. If approved by the Board, the proposal to reorganize the Fund will be submitted to the shareholders of the Fund for their approval. There is no assurance that the Board or the shareholders of the Fund will approve the proposal to reorganize the Fund.

For more complete information, you may review the Fund's next prospectus, which we expect to be available by December 1, 2024 at <a href="https://www.amundi.com/usinvestors/Products/Mutual-Funds">https://www.amundi.com/usinvestors/Products/Mutual-Funds</a> or upon request at 1-800-225-6292.

# **Changes in Accountants**

On March 25, 2024, Ernst & Young LLP (the "Prior Auditor") resigned as the independent registered public accounting firm of the Fund. There were no disagreements with the Prior Auditor during the two most recent fiscal years and the subsequent interim period through March 25, 2024.

On March 25, 2024, the Audit Committee of the Board approved, and on March 25, 2024, the Board approved, Deloitte & Touche LLP as the independent registered accounting firm of the Fund for fiscal periods ending after March 25, 2024.

# Availability of Additional Information

You can find additional information about the Fund, including the Fund's prospectus, financial information, holdings and proxy voting information, at <a href="https://www.amundi.com/usinvestors/Resources/Shareholder-Reports">https://www.amundi.com/usinvestors/Resources/Shareholder-Reports</a>. You can also request this information by contacting us at 1-800-225-6292.

# Important notice to shareholders

In order to reduce expenses, we will deliver a single copy of prospectuses, proxies, financial reports and other communications to shareholders with the same residential address, provided they have the same last name or we reasonably believe them to be members of the same family. Unless we are notified otherwise, we will continue to send recipients only one copy of these materials for as long as they remain a shareholder of the Fund. If you would like to receive individual mailings, please call 1-800-225-6292 and we will begin sending you separate copies of these materials within 30 days after receiving your request.

33928-00-Y-0924



# **Pioneer Multi-Asset Income Fund**

CLASS A / PMAIX

# ANNUAL SHAREHOLDER REPORT | JULY 31, 2024

This annual shareholder report contains important information about Pioneer Multi-Asset Income Fund ("Fund") for the period of August 1, 2023 to July 31, 2024. You can find additional information about the Fund at <a href="https://www.amundi.com/usinvestors/Resources/Shareholder-Reports">https://www.amundi.com/usinvestors/Resources/Shareholder-Reports</a>. You can also request this information by contacting us at 1-800-

225-6292. This report describes changes to the Fund that occurred during the reporting period.

# What were the Fund costs for the last year?

(Based on a hypothetical \$10,000 investment)

Class Name	Costs of a \$10,000 investment	Costs paid as a percentage of a \$10,000 investment
Class A	\$88	0.83%

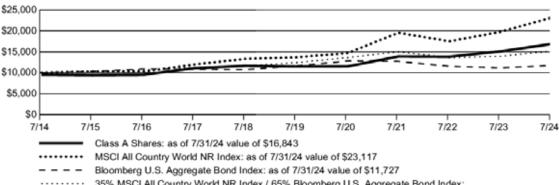
# How did the Fund perform last year and what affected the Fund performance?

- For the fiscal year ended July 31, 2024, the Fund's Class A shares at NAV returned 11.56%. For the same period, the Fund's broad-based benchmarks, the MSCI All Country World NR Index (MSCI ACWI) and the Bloomberg U.S. Aggregate Bond Index, returned 17.02% and 5.10%, respectively. The performance benchmark, a blended benchmark (35% MSCI All Country World NR Index and 65% Bloomberg U.S. Aggregate Bond Index), returned 9.22% over the period.
- Security selection and sector allocation both contributed positively to benchmark relative performance in the period, mainly due to positions in several international bank stocks as well as individual opportunities in industrials, energy, and information technology stocks. Fixed income selection and allocations to U.S. Treasury securities, securitized investments, and investment grade corporate bonds also contributed positively to benchmark relative performance.
- The largest detractor from performance were positions in index futures, as a result of the positive performance of the equity markets during the period. The Fund maintains a significant position in equity-linked notes. The Fund holds positions in index futures in an effort to reduce risk associated with the equity-linked notes. Within fixed income, the Fund's overweight allocation to U.S. government agency bonds detracted from benchmark relative performance.

# **Fund Performance**

The line graph below shows the change in value of a \$10,000 investment made in Class A shares of the Fund at public offering price during the periods shown, compared to that of the MSCI All Country World NR Index, the Bloomberg U.S. Aggregate Bond Index, and the blended benchmark (65% MSCI All Country World NR Index and 35% Bloomberg U.S. Aggregate Bond Index).

# GROWTH OF \$10,000



35% MSCI All Country World NR Index / 65% Bloomberg U.S. Aggregate Bond Index: as of 7/31/24 value of \$15,194

AVERAGE ANNUAL TOTAL RETURN	1 Year	5 Years	10 Years
Class A (with sales charge)	6.57%	6.98%	5.35%
Class A (without sales charge)	11.56%	7.98%	5.84%
MSCI All Country World NR Index	17.02%	11.05%	8.74%
Bloomberg U.S. Aggregate Bond Index	5.10%	0.19%	1.61%
35% MSCI All Country World NR Index / 65% Bloomberg U.S. Aggregate Bond Index	9.22%	4.13%	4.27%

Call 1-800-225-6292 or visit <u>https://www.amundi.com/usinvestors/Resources/Shareholder-Reports</u> for the most recent month-end performance results. Current performance may be lower or higher than the performance data quoted.

# The performance data quoted represents past performance, which is no guarantee of future results.

The graph and table do not reflect the deduction of taxes that a shareholder would pay on fund distributions or redemption of fund shares.

### KEY FUND STATISTICS (as of July 31, 2024)

# Fund net assets\$3,623,720,285Total number of portfolio holdings491^^^Total advisory fee paid\$13,905,080

# SECTOR DISTRIBUTION (as of July 31, 2024)<sup>\*</sup>

Financials	27.3%
U.S. Government	12.2%
Energy	10.3%

<b>ONEER INVESTMENTS</b> Donnelley Financial	FWPLAN-PR33	LSW	02-Oct-2024 10:06 EST	844673 IXBRL output
INUAL REPORT (FUNDS		ICB		hartim_83838 charti charti charti charti charti IXB
				Page 8 of
Portfolio turnover rate	62%	%	Information Technology	9.8%
* Excluding short-term investments and all c contracts except for options purchased.	derivative		Basic Materials	7.8%
			Health Care	6.3%
			Consumer Discretionary	4.6%
			Industrials	4.6%
			Mortgage Securities	3.9%
			Asset Backed Securities	2.8%
			Utilities	2.6%
			Communication Services	2.6%
			Consumer, Cyclical	1.3%
			Consumer, Non-cyclical	1.2%
			Consumer Staples	1.2%
			Foreign Government	1.0%
			Closed-End Funds	0.3%
			Real Estate	0.2%

Material Fund Changes

Amundi Asset Management US, Inc. (the "Adviser"), the Fund's investment adviser, is currently an indirect, wholly-owned subsidiary of Amundi. On July 9, 2024, Amundi announced that it had entered into a definitive agreement with Victory Capital Holdings, Inc. ("Victory Capital") to combine the Adviser with Victory Capital, and for Amundi to become a strategic shareholder of Victory Capital (the "Transaction"). Victory Capital is headquartered in San Antonio, Texas. The closing of the Transaction is subject to certain regulatory approvals and other conditions. There is no assurance that the Transaction will close.

purchased.

The closing of the Transaction would cause the Fund's current investment advisory agreement with the Adviser to terminate. Under the terms of the Transaction, the Fund's Board of Trustees will be asked to approve a reorganization of the Fund into a corresponding, newly established Victory Fund advised by Victory Capital Management Inc., an affiliate of Victory Capital. The proposed reorganization of the Fund would be sought in connection with the closing of the Transaction. If approved by the Board, the proposal to reorganize the Fund will be submitted to the shareholders of the Fund for their approval. There is no assurance that the Board or the shareholders of the Fund will approve the proposal to reorganize the Fund.

For more complete information, you may review the Fund's next prospectus, which we expect to be available by December 1, 2024 at <a href="https://www.amundi.com/usinvestors/Products/Mutual-Funds">https://www.amundi.com/usinvestors/Products/Mutual-Funds</a> or upon request at 1-800-225-6292.

# **Changes in Accountants**

On March 25, 2024, Ernst & Young LLP (the "Prior Auditor") resigned as the independent registered public accounting firm of the Fund. There were no disagreements with the Prior Auditor during the two most recent fiscal years and the subsequent interim period through March 25, 2024.

On March 25, 2024, the Audit Committee of the Board approved, and on March 25, 2024, the Board approved, Deloitte & Touche LLP as the independent registered accounting firm of the Fund for fiscal periods ending after March 25, 2024.

# Availability of Additional Information

You can find additional information about the Fund, including the Fund's prospectus, financial information, holdings and proxy voting information, at <a href="https://www.amundi.com/usinvestors/Resources/Shareholder-Reports">https://www.amundi.com/usinvestors/Resources/Shareholder-Reports</a>. You can also request this information by contacting us at 1-800-225-6292.

# Important notice to shareholders

In order to reduce expenses, we will deliver a single copy of prospectuses, proxies, financial reports and other communications to shareholders with the same residential address, provided they have the same last name or we reasonably believe them to be members of the same family. Unless we are notified otherwise, we will continue to send recipients only one copy of these materials for as long as they remain a shareholder of the Fund. If you would like to receive individual mailings, please call 1-800-225-6292 and we will begin sending you separate copies of these materials within 30 days after receiving your request.

33922-00-A-0924



# **Pioneer Multi-Asset Income Fund**

CLASS C / PMACX

# ANNUAL SHAREHOLDER REPORT | JULY 31, 2024

This annual shareholder report contains important information about Pioneer Multi-Asset Income Fund ("Fund") for the period of August 1, 2023 to July 31, 2024. You can find additional information about the Fund at <a href="https://www.amundi.com/usinvestors/Resources/Shareholder-Reports">https://www.amundi.com/usinvestors/Resources/Shareholder-Reports</a>. You can also request this information by contacting us at 1-800-

225-6292. This report describes changes to the Fund that occurred during the reporting period.

# What were the Fund costs for the last year?

(Based on a hypothetical \$10,000 investment)

Class Name	Costs of a \$10,000 investment	Costs paid as a percentage of a \$10,000 investment
Class C	\$169	1.60%

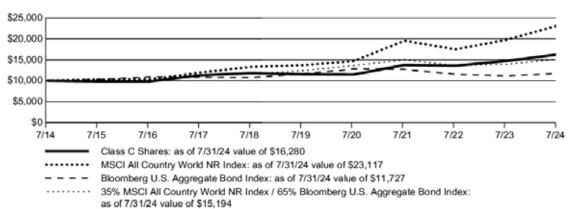
# How did the Fund perform last year and what affected the Fund performance?

- For the fiscal year ended July 31, 2024, the Fund's Class C shares at NAV returned 10.64%. For the same period, the
  Fund's broad-based benchmarks, the MSCI All Country World NR Index (MSCI ACWI) and the Bloomberg U.S. Aggregate
  Bond Index, returned 17.02% and 5.10%, respectively. The performance benchmark, a blended benchmark (35% MSCI All
  Country World NR Index and 65% Bloomberg U.S. Aggregate Bond Index), returned 9.22% over the period.
- Security selection and sector allocation both contributed positively to benchmark relative performance in the period, mainly due to positions in several international bank stocks as well as individual opportunities in industrials, energy, and information technology stocks. Fixed income selection and allocations to U.S. Treasury securities, securitized investments, and investment grade corporate bonds also contributed positively to benchmark relative performance.
- The largest detractor from performance were positions in index futures, as a result of the positive performance of the equity markets during the period. The Fund maintains a significant position in equity-linked notes. The Fund holds positions in index futures in an effort to reduce risk associated with the equity-linked notes. Within fixed income, the Fund's overweight allocation to U.S. government agency bonds detracted from benchmark relative performance.

# **Fund Performance**

The line graph below shows the change in value of a \$10,000 investment made in Class C shares of the Fund during the periods shown, compared to that of the MSCI All Country World NR Index, the Bloomberg U.S. Aggregate Bond Index, and the blended benchmark (65% MSCI All Country World NR Index and 35% Bloomberg U.S. Aggregate Bond Index).

# GROWTH OF \$10,000



AVERAGE ANNUAL TOTAL RETURN	1 Year	5 Years	10 Years
Class C (with contingent deferred sales charge)	9.64%	7.14%	4.99%
Class C (without contingent deferred sales charge)	10.64%	7.14%	4.99%
MSCI All Country World NR Index	17.02%	11.05%	8.74%
Bloomberg U.S. Aggregate Bond Index	5.10%	0.19%	1.61%
35% MSCI All Country World NR Index / 65% Bloomberg U.S. Aggregate Bond Index	9.22%	4.13%	4.27%

Call 1-800-225-6292 or visit <u>https://www.amundi.com/usinvestors/Resources/Shareholder-Reports</u> for the most recent month-end performance results. Current performance may be lower or higher than the performance data quoted.

The performance data quoted represents past performance, which is no guarantee of future results.

The graph and table do not reflect the deduction of taxes that a shareholder would pay on fund distributions or redemption of fund shares.

## KEY FUND STATISTICS (as of July 31, 2024)

Fund net assets	\$3,623,720,285
Total number of portfolio holdings	491^^
Total advisory fee paid	\$13,905,080

# SECTOR DISTRIBUTION (as of July 31, 2024)\*

Financials	27.3%
U.S. Government	12.2%
Energy	10.3%

					200G=i4s8h5vPPpmR	
PIONEER INVESTMENTS	Donnelley Financial	FWPLAN-PR33	LSW	02-Oct-2024 10:06 EST	844673 IXBRL output	1*
ANNUAL REPORT (FUNDS			ICB		hartim_83838 charti charti charti charti charti IXB	0C
					Page 10	of 35
Portfolio turnover rate		629	%	Information Technology	9.8%	
A Excluding short-term contracts except for	investments and all a options purchased.	lerivative		Basic Materials	7.8%	
				Health Care	6.3%	
				Consumer Discretionary	4.6%	
				Industrials	4.6%	
				Mortgage Securities	3.9%	
				Asset Backed Securities	2.8%	
				Utilities	2.6%	
				Communication Services	2.6%	
				Consumer, Cyclical	1.3%	
				Consumer, Non-cyclical	1.2%	
				Consumer Staples	1.2%	
				Foreign Government	1.0%	
				Closed-End Funds	0.3%	
				Real Estate	0.2%	
				* As a percentage of total investme investments and all derivative con purchased.		

Material Fund Changes

Amundi Asset Management US, Inc. (the "Adviser"), the Fund's investment adviser, is currently an indirect, wholly-owned subsidiary of Amundi. On July 9, 2024, Amundi announced that it had entered into a definitive agreement with Victory Capital Holdings, Inc. ("Victory Capital") to combine the Adviser with Victory Capital, and for Amundi to become a strategic shareholder of Victory Capital (the "Transaction"). Victory Capital is headquartered in San Antonio, Texas. The closing of the Transaction is subject to certain regulatory approvals and other conditions. There is no assurance that the Transaction will close.

The closing of the Transaction would cause the Fund's current investment advisory agreement with the Adviser to terminate. Under the terms of the Transaction, the Fund's Board of Trustees will be asked to approve a reorganization of the Fund into a corresponding, newly established Victory Fund advised by Victory Capital Management Inc., an affiliate of Victory Capital. The proposed reorganization of the Fund would be sought in connection with the closing of the Transaction. If approved by the Board, the proposal to reorganize the Fund will be submitted to the shareholders of the Fund for their approval. There is no assurance that the Board or the shareholders of the Fund will approve the proposal to reorganize the Fund.

For more complete information, you may review the Fund's next prospectus, which we expect to be available by December 1, 2024 at <a href="https://www.amundi.com/usinvestors/Products/Mutual-Funds">https://www.amundi.com/usinvestors/Products/Mutual-Funds</a> or upon request at 1-800-225-6292.

# **Changes in Accountants**

On March 25, 2024, Ernst & Young LLP (the "Prior Auditor") resigned as the independent registered public accounting firm of the Fund. There were no disagreements with the Prior Auditor during the two most recent fiscal years and the subsequent interim period through March 25, 2024.

On March 25, 2024, the Audit Committee of the Board approved, and on March 25, 2024, the Board approved, Deloitte & Touche LLP as the independent registered accounting firm of the Fund for fiscal periods ending after March 25, 2024.

# Availability of Additional Information

You can find additional information about the Fund, including the Fund's prospectus, financial information, holdings and proxy voting information, at <a href="https://www.amundi.com/usinvestors/Resources/Shareholder-Reports">https://www.amundi.com/usinvestors/Resources/Shareholder-Reports</a>. You can also request this information by contacting us at 1-800-225-6292.

# Important notice to shareholders

In order to reduce expenses, we will deliver a single copy of prospectuses, proxies, financial reports and other communications to shareholders with the same residential address, provided they have the same last name or we reasonably believe them to be members of the same family. Unless we are notified otherwise, we will continue to send recipients only one copy of these materials for as long as they remain a shareholder of the Fund. If you would like to receive individual mailings, please call 1-800-225-6292 and we will begin sending you separate copies of these materials within 30 days after receiving your request.

33923-00-C-0924



# **Pioneer Multi-Asset Income Fund**

CLASS K / PMFKX

# ANNUAL SHAREHOLDER REPORT | JULY 31, 2024

This annual shareholder report contains important information about Pioneer Multi-Asset Income Fund ("Fund") for the period of August 1, 2023 to July 31, 2024. You can find additional information about the Fund at https://www.amundi.com/usinvestors/Resources/Shareholder-Reports, You can also request this information by contacting us at 1-800-

https://www.amundi.com/usinvestors/Resources/Shareholder-Reports. You can also request this information by contacting us at 1-800-225-6292. This report describes changes to the Fund that occurred during the reporting period.

# What were the Fund costs for the last year?

(Based on a hypothetical \$10,000 investment)

Class Name	Costs of a \$10,000 investment	Costs paid as a percentage of a \$10,000 investment
Class K	\$57	0.54%

# How did the Fund perform last year and what affected the Fund performance?

- For the fiscal year ended July 31, 2024, the Fund's Class K shares at NAV returned 11.84%. For the same period, the Fund's broad-based benchmarks, the MSCI All Country World NR Index (MSCI ACWI) and the Bloomberg U.S. Aggregate Bond Index, returned 17.02% and 5.10%, respectively. The performance benchmark, a blended benchmark (35% MSCI All Country World NR Index and 65% Bloomberg U.S. Aggregate Bond Index), returned 9.22% over the period.
- Security selection and sector allocation both contributed positively to benchmark relative performance in the period, mainly
  due to positions in several international bank stocks as well as individual opportunities in industrials, energy, and information
  technology stocks. Fixed income selection and allocations to U.S. Treasury securities, securitized investments, and
  investment grade corporate bonds also contributed positively to benchmark relative performance.
- The largest detractor from performance were positions in index futures, as a result of the positive performance of the equity markets during the period. The Fund maintains a significant position in equity-linked notes. The Fund holds positions in index futures in an effort to reduce risk associated with the equity-linked notes. Within fixed income, the Fund's overweight allocation to U.S. government agency bonds detracted from benchmark relative performance.

# **Fund Performance**

The line graph below shows the change in value of a \$5 Million investment made in Class K shares of the Fund during the periods shown, compared to that of the MSCI All Country World NR Index, the Bloomberg U.S. Aggregate Bond Index, and the blended benchmark (65% MSCI All Country World NR Index and 35% Bloomberg U.S. Aggregate Bond Index).

# **GROWTH OF \$5 million**

\$12,000,000											
\$10,000,000	<u> </u>								••••••		
\$8,000,000	<u> </u>										
\$6,000,000											
\$4,000,000											
\$2,000,000											
\$0	<u> </u>	-					-	1			
7	/14	7/15	7/16	7/17	7/18	7/19	7/20	7/21	7/22	7/23	7/24
		<ul> <li>Class K</li> </ul>	Shares: as o	of 7/31/24 val	ue of \$9,300,	111					
	•••••	<ul> <li>MSCLA</li> </ul>	I Country W	orld NR Index	c as of 7/31/2	4 value of \$1	1,558,435				
		<ul> <li>Bloomb</li> </ul>	erg U.S. Agg	regate Bond	Index: as of 7	/31/24 value	of \$5,863,402	2			
		· 35% M	SCI All Count	try World NR	Index / 65% B	Bloomberg U.	S. Accrecate	Bond Index:			

35% MSCI All Country World NR Index / 65% Bloomberg U.S. Aggregate Bond Index: as of 7/31/24 value of \$7,596,873

AVERAGE ANNUAL TOTAL RETURN	1 Year	5 Years	10 Years
Class K	11.84%	8.21%	6.40%
MSCI All Country World NR Index	17.02%	11.05%	8.74%
Bloomberg U.S. Aggregate Bond Index	5.10%	0.19%	1.61%
35% MSCI All Country World NR Index / 65% Bloomberg U.S. Aggregate Bond Index	9.22%	4.13%	4.27%

Call 1-800-225-6292 or visit <u>https://www.amundi.com/usinvestors/Resources/Shareholder-Reports</u> for the most recent month-end performance results. Current performance may be lower or higher than the performance data quoted.

The performance shown for Class K shares for the period prior to the commencement of operations of Class K shares on December 1, 2014, is the net asset value performance of the Fund's Class A shares, which has not been restated to reflect any differences in expenses, including Rule 12b-1 fees applicable to Class A shares. Since fees for Class A shares generally are higher than those of Class K shares, the performance of Class K shares prior to their inception on December 1, 2014, would have been higher than the performance shown. For the period beginning December 1, 2014, the actual performance of Class K shares is reflected.

The performance data quoted represents past performance, which is no guarantee of future results.

The graph and table do not reflect the deduction of taxes that a shareholder would pay on fund distributions or redemption of fund shares.

KEY FUND STATISTICS	
(as of July 31, 2024)	

SECTOR DISTRIBUTION (as of July 31, 2024)<sup>\*</sup>

Fund net assets

\$3,623,720,285

Financials

PIONEER INVESTMENTS Donne	elley Financial FWPLAN-PR33	LSW 02-Oct-2024 10:06 EST	844673 IXBRL output
ANNUAL REPORT (FUNDS		ICB	hartim_83838 charti charti charti charti charti charti IXB (
Total number of portfolio holdings	s 491 <sup>^^</sup>	U.S. Government	Page 12 of 12.2%
Total advisory fee paid	\$13,905,080	Energy	10.3%
Portfolio turnover rate	62%	Information Technology	9.8%
* Excluding short-term investm contracts except for options p		Basic Materials	7.8%
		Health Care	6.3%
		Consumer Discretionary	4.6%
		Industrials	4.6%
		Mortgage Securities	3.9%
		Asset Backed Securities	2.8%
		Utilities	2.6%
		Communication Services	2.6%
		Consumer, Cyclical	1.3%
		Consumer, Non-cyclical	1.2%
		Consumer Staples	1.2%
		Foreign Government	1.0%
		Closed-End Funds	0.3%
		Real Estate	0.2%

\* As a percentage of total investments excluding short-term investments and all derivative contracts except for options purchased. 0C

# **Material Fund Changes**

Amundi Asset Management US, Inc. (the "Adviser"), the Fund's investment adviser, is currently an indirect, wholly-owned subsidiary of Amundi. On July 9, 2024, Amundi announced that it had entered into a definitive agreement with Victory Capital Holdings, Inc. ("Victory Capital") to combine the Adviser with Victory Capital, and for Amundi to become a strategic shareholder of Victory Capital (the "Transaction"). Victory Capital is headquartered in San Antonio, Texas. The closing of the Transaction is subject to certain regulatory approvals and other conditions. There is no assurance that the Transaction will close.

The closing of the Transaction would cause the Fund's current investment advisory agreement with the Adviser to terminate. Under the terms of the Transaction, the Fund's Board of Trustees will be asked to approve a reorganization of the Fund into a corresponding, newly established Victory Fund advised by Victory Capital Management Inc., an affiliate of Victory Capital. The proposed reorganization of the Fund would be sought in connection with the closing of the Transaction. If approved by the Board, the proposal to reorganize the Fund will be submitted to the shareholders of the Fund for their approval. There is no assurance that the Board or the shareholders of the Fund will approve the proposal to reorganize the Fund.

For more complete information, you may review the Fund's next prospectus, which we expect to be available by December 1, 2024 at <a href="https://www.amundi.com/usinvestors/Products/Mutual-Funds">https://www.amundi.com/usinvestors/Products/Mutual-Funds</a> or upon request at 1-800-225-6292.

# **Changes in Accountants**

On March 25, 2024, Ernst & Young LLP (the "Prior Auditor") resigned as the independent registered public accounting firm of the Fund. There were no disagreements with the Prior Auditor during the two most recent fiscal years and the subsequent interim period through March 25, 2024.

On March 25, 2024, the Audit Committee of the Board approved, and on March 25, 2024, the Board approved, Deloitte & Touche LLP as the independent registered accounting firm of the Fund for fiscal periods ending after March 25, 2024.

# Availability of Additional Information

You can find additional information about the Fund, including the Fund's prospectus, financial information, holdings and proxy voting information, at <a href="https://www.amundi.com/usinvestors/Resources/Shareholder-Reports">https://www.amundi.com/usinvestors/Resources/Shareholder-Reports</a>. You can also request this information by contacting us at 1-800-225-6292.

# Important notice to shareholders

In order to reduce expenses, we will deliver a single copy of prospectuses, proxies, financial reports and other communications to shareholders with the same residential address, provided they have the same last name or we reasonably believe them to be members of the same family. Unless we are notified otherwise, we will continue to send recipients only one copy of these materials for as long as they remain a shareholder of the Fund. If you would like to receive individual mailings, please call 1-800-225-6292 and we will begin sending you separate copies of these materials within 30 days after receiving your request.

33924-00-K-0924



# Pioneer Multi-Asset Income Fund

CLASS R / PMFRX

# **ANNUAL SHAREHOLDER REPORT | JULY 31, 2024**

This annual shareholder report contains important information about Pioneer Multi-Asset Income Fund ("Fund") for the period of August 1, 2023 to July 31, 2024. You can find additional information about the Fund at https://www.amundi.com/usinvestors/Resources/Shareholder-Reports. You can also request this information by contacting us at 1-800-225-6292. This report describes changes to the Fund that occurred during the reporting period.

# What were the Fund costs for the last year?

(Based on a hypothetical \$10,000 investment)

Class Name	Costs of a \$10,000 investment	Costs paid as a percentage of a \$10,000 investment
Class R	\$122	1.16%

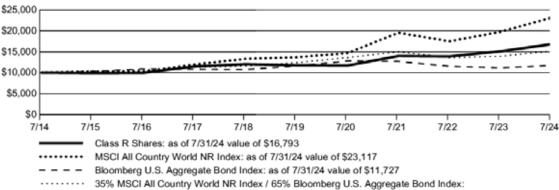
# How did the Fund perform last year and what affected the Fund performance?

- For the fiscal year ended July 31, 2024, the Fund's Class R shares at NAV returned 11.10%. For the same period, the Fund's broad-based benchmarks, the MSCI All Country World NR Index (MSCI ACWI) and the Bloomberg U.S. Aggregate Bond Index, returned 17.02% and 5.10%, respectively. The performance benchmark, a blended benchmark (35% MSCI All Country World NR Index and 65% Bloomberg U.S. Aggregate Bond Index), returned 9.22% over the period.
- Security selection and sector allocation both contributed positively to benchmark relative performance in the period, mainly due to positions in several international bank stocks as well as individual opportunities in industrials, energy, and information technology stocks. Fixed income selection and allocations to U.S. Treasury securities, securitized investments, and investment grade corporate bonds also contributed positively to benchmark relative performance.
- The largest detractor from performance were positions in index futures, as a result of the positive performance of the equity markets during the period. The Fund maintains a significant position in equity-linked notes. The Fund holds positions in index futures in an effort to reduce risk associated with the equity-linked notes. Within fixed income, the Fund's overweight allocation to U.S. government agency bonds detracted from benchmark relative performance.

# Fund Performance

The line graph below shows the change in value of a \$10,000 investment made in Class R shares of the Fund during the periods shown, compared to that of the MSCI All Country World NR Index, the Bloomberg U.S. Aggregate Bond Index, and the blended benchmark (65% MSCI All Country World NR Index and 35% Bloomberg U.S. Aggregate Bond Index).

## **GROWTH OF \$10,000**



as of 7/31/24 value of \$15,194

AVERAGE ANNUAL TOTAL RETURN 1 Year 5 Years 10 Years Class R 11.10% 7.35% 5.32% **MSCI All Country World NR Index** 17.02% 11.05% 8.74% **Bloomberg U.S. Aggregate Bond Index** 5.10% 0.19% 1.61% 35% MSCI All Country World NR Index / 65% Bloomberg U.S. Aggregate Bond Index 9.22% 4.13% 4.27%

Call 1-800-225-6292 or visit https://www.amundi.com/usinvestors/Resources/Shareholder-Reports for the most recent month-end performance results. Current performance may be lower or higher than the performance data quoted.

The performance shown for Class R shares for the period prior to the commencement of operations of Class R shares on December 1. 2014, is based on the performance of Class A shares, reduced to reflect the higher distribution and service fees of Class R shares. For the period beginning December 1, 2014, the actual performance of Class R shares is reflected.

The performance data quoted represents past performance, which is no guarantee of future results.

The graph and table do not reflect the deduction of taxes that a shareholder would pay on fund distributions or redemption of fund shares.

KEY FUND STATI (as of July 31, 2		
Fund net assets	\$3,623,720,285	Financials
Total number of portfolio holdings	491^^	U.S. Governn

# SECTOR DISTRIBUTION (as of July 31, 2024)<sup>\*</sup>

Financials	27.3%
U.S. Government	12.2%

ER INVESTMENTS	Donnelley Financial	FWPLAN-PR33	LSW	02-Oct-2024 10:06 EST	200G=i4s8h5vPPpmR 844673 IXBRL output	
L REPORT (FUNDS			ICB		hartim_83838 charti charti charti charti charti LXB	
Total advisory fee paid		\$13,905,08	0	Energy	Page 14 10.3%	+ 0'
Portfolio turnover rate		629		Information Technology	9.8%	
^^ Excluding short-term				Basic Materials	7.8%	
contracts except for c	opuons purchased.			Health Care	6.3%	
				Consumer Discretionary	4.6%	
				Industrials	4.6%	
				Mortgage Securities	3.9%	
				Asset Backed Securities	2.8%	
				Utilities	2.6%	
				Communication Services	2.6%	
				Consumer, Cyclical	1.3%	
				Consumer, Non-cyclical	1.2%	
				Consumer Staples	1.2%	
				Foreign Government	1.0%	
				Closed-End Funds	0.3%	
				Real Estate	0.2%	
				* As a percentage of total investm investments and all derivative co purchased.		

# **Material Fund Changes**

Amundi Asset Management US, Inc. (the "Adviser"), the Fund's investment adviser, is currently an indirect, wholly-owned subsidiary of Amundi. On July 9, 2024, Amundi announced that it had entered into a definitive agreement with Victory Capital Holdings, Inc. ("Victory Capital") to combine the Adviser with Victory Capital, and for Amundi to become a strategic shareholder of Victory Capital (the "Transaction"). Victory Capital is headquartered in San Antonio, Texas. The closing of the Transaction is subject to certain regulatory approvals and other conditions. There is no assurance that the Transaction will close.

The closing of the Transaction would cause the Fund's current investment advisory agreement with the Adviser to terminate. Under the terms of the Transaction, the Fund's Board of Trustees will be asked to approve a reorganization of the Fund into a corresponding, newly established Victory Fund advised by Victory Capital Management Inc., an affiliate of Victory Capital. The proposed reorganization of the Fund would be sought in connection with the closing of the Transaction. If approved by the Board, the proposal to reorganize the Fund will be submitted to the shareholders of the Fund for their approval. There is no assurance that the Board or the shareholders of the Fund will approve the proposal to reorganize the Fund.

For more complete information, you may review the Fund's next prospectus, which we expect to be available by December 1, 2024 at <a href="https://www.amundi.com/usinvestors/Products/Mutual-Funds">https://www.amundi.com/usinvestors/Products/Mutual-Funds</a> or upon request at 1-800-225-6292.

# **Changes in Accountants**

On March 25, 2024, Ernst & Young LLP (the "Prior Auditor") resigned as the independent registered public accounting firm of the Fund. There were no disagreements with the Prior Auditor during the two most recent fiscal years and the subsequent interim period through March 25, 2024.

On March 25, 2024, the Audit Committee of the Board approved, and on March 25, 2024, the Board approved, Deloitte & Touche LLP as the independent registered accounting firm of the Fund for fiscal periods ending after March 25, 2024.

# Availability of Additional Information

You can find additional information about the Fund, including the Fund's prospectus, financial information, holdings and proxy voting information, at <a href="https://www.amundi.com/usinvestors/Resources/Shareholder-Reports">https://www.amundi.com/usinvestors/Resources/Shareholder-Reports</a>. You can also request this information by contacting us at 1-800-225-6292.

## Important notice to shareholders

In order to reduce expenses, we will deliver a single copy of prospectuses, proxies, financial reports and other communications to shareholders with the same residential address, provided they have the same last name or we reasonably believe them to be members of the same family. Unless we are notified otherwise, we will continue to send recipients only one copy of these materials for as long as they remain a shareholder of the Fund. If you would like to receive individual mailings, please call 1-800-225-6292 and we will begin sending you separate copies of these materials within 30 days after receiving your request.

33925-00-R-0924



# **Pioneer Multi-Asset Income Fund**

CLASS Y / PMFYX

# ANNUAL SHAREHOLDER REPORT | JULY 31, 2024

This annual shareholder report contains important information about Pioneer Multi-Asset Income Fund ("Fund") for the period of August 1, 2023 to July 31, 2024. You can find additional information about the Fund at https://www.amundi.com/usinvestors/Resources/Shareholder-Reports, You can also request this information by contacting us at 1-800-

https://www.amundi.com/usinvestors/Resources/Shareholder-Reports. You can also request this information by contacting us at 1-800-225-6292. This report describes changes to the Fund that occurred during the reporting period.

# What were the Fund costs for the last year?

(Based on a hypothetical \$10,000 investment)

Class Name	Costs of a \$10,000 investment	Costs paid as a percentage of a \$10,000 investment
Class Y	\$68	0.64%

# How did the Fund perform last year and what affected the Fund performance?

- For the fiscal year ended July 31, 2024, the Fund's Class Y shares at NAV returned 11.80%. For the same period, the Fund's broad-based benchmarks, the MSCI All Country World NR Index (MSCI ACWI) and the Bloomberg U.S. Aggregate Bond Index, returned 17.02% and 5.10%, respectively. The performance benchmark, a blended benchmark (35% MSCI All Country World NR Index and 65% Bloomberg U.S. Aggregate Bond Index), returned 9.22% over the period.
- Security selection and sector allocation both contributed positively to benchmark relative performance in the period, mainly
  due to positions in several international bank stocks as well as individual opportunities in industrials, energy, and information
  technology stocks. Fixed income selection and allocations to U.S. Treasury securities, securitized investments, and
  investment grade corporate bonds also contributed positively to benchmark relative performance.
- investment grade corporate bonds also contributed positively to benchmark relative performance. The largest detractor from performance were positions in index futures, as a result of the positive performance of the equity markets during the period. The Fund maintains a significant position in equity-linked notes. The Fund holds positions in index futures in an effort to reduce risk associated with the equity-linked notes. Within fixed income, the Fund's overweight allocation to U.S. government agency bonds detracted from benchmark relative performance.

# **Fund Performance**

The line graph below shows the change in value of a \$5 Million investment made in Class Y shares of the Fund during the periods shown, compared to that of the MSCI All Country World NR Index, the Bloomberg U.S. Aggregate Bond Index, and the blended benchmark (65% MSCI All Country World NR Index and 35% Bloomberg U.S. Aggregate Bond Index).

# **GROWTH OF \$5 million**

\$12,000,000											
\$10,000,000									•••••		
\$8,000,000											
\$6,000,000											
\$4,000,000											
\$2,000,000											
\$0	<u> </u>										
7	/14	7/15	7/16	7/17	7/18	7/19	7/20	7/21	7/22	7/23	7/24
		<ul> <li>Class Y</li> </ul>	Shares: as o	of 7/31/24 val	ue of \$8,975,	930					
	•••••	<ul> <li>MSCLA</li> </ul>	II Country We	orld NR Index	c as of 7/31/2	4 value of \$1	1,558,435				
		<ul> <li>Bloomb</li> </ul>	erg U.S. Agg	regate Bond	Index: as of 7	/31/24 value	of \$5,863,402	2			
		- 35% M	SCLAIL Count	ry World NR	Index / 65% F	Bloomberg III	S Annaranata	Bond Index:			

35% MSCI All Country World NR Index / 65% Bloomberg U.S. Aggregate Bond Index: as of 7/31/24 value of \$7,596,873

AVERAGE ANNUAL TOTAL RETURN	1 Year	5 Years	10 Years
Class Y	11.80%	8.16%	6.03%
MSCI All Country World NR Index	17.02%	11.05%	8.74%
Bloomberg U.S. Aggregate Bond Index	5.10%	0.19%	1.61%
35% MSCI All Country World NR Index / 65% Bloomberg U.S. Aggregate Bond Index	9.22%	4.13%	4.27%

Call 1-800-225-6292 or visit <u>https://www.amundi.com/usinvestors/Resources/Shareholder-Reports</u> for the most recent month-end performance results. Current performance may be lower or higher than the performance data quoted.

## The performance data quoted represents past performance, which is no guarantee of future results.

The graph and table do not reflect the deduction of taxes that a shareholder would pay on fund distributions or redemption of fund shares.

KEY FUND STATISTICS (as of July 31, 2024)				
Fund net assets	\$3,623,720,285			
Total number of portfolio holdings	491^^			
Total advisory fee paid	\$13,905,080			
Portfolio turnover rate 62				

# SECTOR DISTRIBUTION (as of July 31, 2024)<sup>\*</sup>

Financials	27.3%
U.S. Government	12.2%
Energy	10.3%
Information Technology	9.8%

					200G=i4s8h5vPPpmR		
PIONEER INVESTMENTS	Donnelley Financial	FWPLAN-PR33	LSW	02-Oct-2024 10:06 EST	844673 IXBR	L output	1*
<b>ANNUAL REPORT (FUNDS</b>			ICB		hartim _83838 charti charti charti charti charti charti	IXB	00
						Page 16	of 35
^ Excluding short-tern contracts except for	n investments and all o options purchased.	lerivative		Basic Materials		7.8%	

	Page
Basic Materials	7.8%
Health Care	6.3%
Consumer Discretionary	4.6%
Industrials	4.6%
Mortgage Securities	3.9%
Asset Backed Securities	2.8%
Utilities	2.6%
Communication Services	2.6%
Consumer, Cyclical	1.3%
Consumer, Non-cyclical	1.2%
Consumer Staples	1.2%
Foreign Government	1.0%
Closed-End Funds	0.3%
Real Estate * As a percentage of total investments excluding short-te	0.2%
As a percentage of total investments excluding short-te	71111

\* As a percentage of total investments excluding short-term investments and all derivative contracts except for options purchased.

# **Material Fund Changes**

Amundi Asset Management US, Inc. (the "Adviser"), the Fund's investment adviser, is currently an indirect, wholly-owned subsidiary of Amundi. On July 9, 2024, Amundi announced that it had entered into a definitive agreement with Victory Capital Holdings, Inc. ("Victory Capital") to combine the Adviser with Victory Capital, and for Amundi to become a strategic shareholder of Victory Capital (the "Transaction"). Victory Capital is headquartered in San Antonio, Texas. The closing of the Transaction is subject to certain regulatory approvals and other conditions. There is no assurance that the Transaction will close.

The closing of the Transaction would cause the Fund's current investment advisory agreement with the Adviser to terminate. Under the terms of the Transaction, the Fund's Board of Trustees will be asked to approve a reorganization of the Fund into a corresponding, newly established Victory Fund advised by Victory Capital Management Inc., an affiliate of Victory Capital. The proposed reorganization of the Fund would be sought in connection with the closing of the Transaction. If approved by the Board, the proposal to reorganize the Fund will be submitted to the shareholders of the Fund for their approval. There is no assurance that the Board or the shareholders of the Fund will approve the proposal to reorganize the Fund.

For more complete information, you may review the Fund's next prospectus, which we expect to be available by December 1, 2024 at <a href="https://www.amundi.com/usinvestors/Products/Mutual-Funds">https://www.amundi.com/usinvestors/Products/Mutual-Funds</a> or upon request at 1-800-225-6292.

# **Changes in Accountants**

On March 25, 2024, Ernst & Young LLP (the "Prior Auditor") resigned as the independent registered public accounting firm of the Fund. There were no disagreements with the Prior Auditor during the two most recent fiscal years and the subsequent interim period through March 25, 2024.

On March 25, 2024, the Audit Committee of the Board approved, and on March 25, 2024, the Board approved, Deloitte & Touche LLP as the independent registered accounting firm of the Fund for fiscal periods ending after March 25, 2024.

# Availability of Additional Information

You can find additional information about the Fund, including the Fund's prospectus, financial information, holdings and proxy voting information, at <a href="https://www.amundi.com/usinvestors/Resources/Shareholder-Reports">https://www.amundi.com/usinvestors/Resources/Shareholder-Reports</a>. You can also request this information by contacting us at 1-800-225-6292.

## Important notice to shareholders

In order to reduce expenses, we will deliver a single copy of prospectuses, proxies, financial reports and other communications to shareholders with the same residential address, provided they have the same last name or we reasonably believe them to be members of the same family. Unless we are notified otherwise, we will continue to send recipients only one copy of these materials for as long as they remain a shareholder of the Fund. If you would like to receive individual mailings, please call 1-800-225-6292 and we will begin sending you separate copies of these materials within 30 days after receiving your request.

33926-00-Y-0924

**PIONEER INVESTMENTS ANNUAL REPORT (FUNDS** 

844673 IXBR IXB

Page 17 of 35

00



# Pioneer Balanced ESG Fund

CLASS A / AOBLX

**ANNUAL SHAREHOLDER REPORT | JULY 31, 2024** 

This annual shareholder report contains important information about Pioneer Balanced ESG Fund ("Fund") for the period of August 1, 2023 to July 31, 2024. You can find additional information about the Fund at

https://www.amundi.com/usinvestors/Resources/Shareholder-Reports. You can also request this information by contacting us at 1-800-225-6292. This report describes changes to the Fund that occurred during the reporting period.

# What were the Fund costs for the last year?

(Based on a hypothetical \$10,000 investment)

Class Name	Costs of a \$10,000 investment	Costs paid as a percentage of a \$10,000 investment
Class A	\$99	0.93%

# How did the Fund perform last year and what affected the Fund performance?

- For the fiscal year ended July 31, 2024, the Fund's Class A shares at NAV returned 12.85%. For the same period, the Fund's broad-based benchmarks, the Standard & Poor's 500 (S&P 500) Total Return Index and the Bloomberg U.S. Aggregate Bond Index, returned 22.15% and 5.10%, respectively. The performance benchmark, a blended benchmark (60% S&P 500 Total Return Index and 40% Bloomberg U.S. Aggregate Bond Index), returned 15.16% over the period.
- Security selection in the equity portfolio was the primary detractor from benchmark relative performance in the period, mainly due to weaker relative selection in the information technology sector. An overweight to Asset Backed Securities and Collateralized Mortgage Obligations also detracted from relative returns.
- Sector allocation decisions contributed to Fund performance overall due to an underweight to U.S. Treasury Securities and U.S. Government Agency-issued Mortgage-Backed Securities. Additionally, security selection in corporate bonds was additive to relative returns.

# **Fund Performance**

The line graph below shows the change in value of a \$10,000 investment made in Class A shares of the Fund at public offering price during the periods shown, compared to that of the S&P 500 Total Return Index, the Bloomberg U.S. Aggregate Bond Index, and the blended benchmark (60% S&P 500 Total Return Index and 40% Bloomberg U.S. Aggregate Bond Index).

# **GROWTH OF \$10.000**

\$40,000									
\$30,000									
\$20,000									
\$10,000									
\$0 7/14 7	/15 7	/16 7/17	7/18	7/19	7/20	7/21	7/22	7/23	7/24
//14 /		hares: as of 7/31			//20	//21	1122	1123	//24
	S&P 500	Total Return Inde	ex: as of 7/31/	24 value of 5	\$34,403				
	Bloomber	g U.S. Aggregate	Bond Index:	as of 7/31/2	4 value of \$	11,727			
		500 Total Return alue of \$22,939	n Index / 40%	Bloomberg	U.S. Aggreg	ate Bond In	dex: as of		

AVERAGE ANNUAL TOTAL RETURN 1 Year 5 Years 10 Years 7.76% 6.76% Class A (with sales charge) 6.67% Class A (without sales charge) 12.85% 7.66% 7.25% S&P 500 Total Return Index 22.15% 15.00% 13.15% Bloomberg U.S. Aggregate Bond Index 5.10% 0.19% 1.61% 60% S&P 500 Total Return Index / 40% Bloomberg U.S. Aggregate Bond Index 15.16% 9.16% 8.66%

Call 1-800-225-6292 or visit https://www.amundi.com/usinvestors/Resources/Shareholder-Reports for the most recent month-end performance results. Current performance may be lower or higher than the performance data quoted.

# The performance data quoted represents past performance, which is no guarantee of future results.

The graph and table do not reflect the deduction of taxes that a shareholder would pay on fund distributions or redemption of fund shares

## **KEY FUND STATISTICS** (as of July 31, 2024)

Fund net assets	\$426,709,956
Total number of portfolio holdings	678^^
Total advisory fee paid	\$2,043,303
Portfolio turnover rate	33%

# SECTOR DISTRIBUTION (as of July 31, 2024)

Information Technology	17.7%
U.S. Government	17.0%
Financials	14.1%
Health Care	9.6%

				200G=i4s8h5vPPpmR		
PIONEER INVESTMENTS	Donnelley Financial	<sup>FWPLAN-PR33</sup> LSW	02-Oct-2024 10:06 EST	844673 IXBR	L output	1*
<b>ANNUAL REPORT (FUNDS</b>		ICB		hartim _83838 charti charti charti charti charti charti	IXB	0C
					Page 18	of 35

\* Excluding short-term investments, TBA sale commitments and all derivative contracts except for options purchased.

	hartim _83838 charti charti charti charti charti charti	IXB
		Page
Industrials		8.0%
Communication Services		6.7%
Energy		4.5%
Basic Materials		4.0%
Mortgage Securities		3.9%
Consumer Discretionary		3.5%
Consumer Staples		3.0%
Asset Backed Securities		2.9%
Real Estate		1.5%
Consumer, Cyclical		1.2%
Consumer, Non-cyclical		0.9%
Utilities		0.9%
Affiliated Closed-End Fund <sup><math>\infty</math></sup>		0.3%
Foreign Government		0.2%
Government		0.1%
* * * * * * * * *		

\* As a percentage of total investments excluding short-term investments, TBA sale commitments and all derivative contracts except for options purchased.

Pioneer ILS Interval Fund is an affiliated closed-end fund managed by Amundi Asset Management US, Inc.

# **Material Fund Changes**

Amundi Asset Management US, Inc. (the "Adviser"), the Fund's investment adviser, is currently an indirect, wholly-owned subsidiary of Amundi. On July 9, 2024, Amundi announced that it had entered into a definitive agreement with Victory Capital Holdings, Inc. ("Victory Capital") to combine the Adviser with Victory Capital, and for Amundi to become a strategic shareholder of Victory Capital (the "Transaction"). Victory Capital is headquartered in San Antonio, Texas. The closing of the Transaction is subject to certain regulatory approvals and other conditions. There is no assurance that the Transaction will close.

The closing of the Transaction would cause the Fund's current investment advisory agreement with the Adviser to terminate. Under the terms of the Transaction, the Fund's Board of Trustees will be asked to approve a reorganization of the Fund into a corresponding, newly established Victory Fund advised by Victory Capital Management Inc., an affiliate of Victory Capital. The proposed reorganization of the Fund would be sought in connection with the closing of the Transaction. If approved by the Board, the proposal to reorganize the Fund will be submitted to the shareholders of the Fund for their approval. There is no assurance that the Board or the shareholders of the Fund will approve the proposal to reorganize the Fund.

For more complete information, you may review the Fund's next prospectus, which we expect to be available by December 1, 2024 at <u>https://www.amundi.com/usinvestors/Products/Mutual-Funds</u> or upon request at 1-800-225-6292.

# **Changes in Accountants**

On March 25, 2024, Ernst & Young LLP (the "Prior Auditor") resigned as the independent registered public accounting firm of the Fund. There were no disagreements with the Prior Auditor during the two most recent fiscal years and the subsequent interim period through March 25, 2024.

On March 25, 2024, the Audit Committee of the Board approved, and on March 25, 2024, the Board approved, Deloitte & Touche LLP as the independent registered accounting firm of the Fund for fiscal periods ending after March 25, 2024.

# Availability of Additional Information

You can find additional information about the Fund, including the Fund's prospectus, financial information, holdings and proxy voting information, at <a href="https://www.amundi.com/usinvestors/Resources/Shareholder-Reports">https://www.amundi.com/usinvestors/Resources/Shareholder-Reports</a>. You can also request this information by contacting us at 1-800-225-6292.

# Important notice to shareholders

In order to reduce expenses, we will deliver a single copy of prospectuses, proxies, financial reports and other communications to shareholders with the same residential address, provided they have the same last name or we reasonably believe them to be members of the same family. Unless we are notified otherwise, we will continue to send recipients only one copy of these materials for as long as they remain a shareholder of the Fund. If you would like to receive individual mailings, please call 1-800-225-6292 and we will begin sending you separate copies of these materials within 30 days after receiving your request.

33917-00-A-0924

**PIONEER INVESTMENTS ANNUAL REPORT (FUNDS** 

844673 IXBR IXB



0C



# Pioneer Balanced ESG Fund

CLASS C / PCBCX

**ANNUAL SHAREHOLDER REPORT | JULY 31, 2024** 

This annual shareholder report contains important information about Pioneer Balanced ESG Fund ("Fund") for the period of August 1, 2023 to July 31, 2024. You can find additional information about the Fund at https://www.amundi.com/usinvestors/Resources/Shareholder-Reports. You can also request this information by contacting us at 1-800-225-6292. This report describes changes to the Fund that occurred during the reporting period.

What were the Fund costs for the last year?

(Based on a hypothetical \$10,000 investment)

Class Name	Costs of a \$10,000 investment	Costs paid as a percentage of a \$10,000 investment
Class C	\$178	1.68%

# How did the Fund perform last year and what affected the Fund performance?

- For the fiscal year ended July 31, 2024, the Fund's Class C shares at NAV returned 11.95%. For the same period, the Fund's broad-based benchmarks, the Standard & Poor's 500 (S&P 500) Total Return Index and the Bloomberg U.S. Aggregate Bond Index, returned 22.15% and 5.10%, respectively. The performance benchmark, a blended benchmark (60% S&P 500 Total Return Index and 40% Bloomberg U.S. Aggregate Bond Index), returned 15.16% over the period. Security selection in the equity portfolio was the primary detractor from benchmark relative performance in the period, mainly
- due to weaker relative selection in the information technology sector. An overweight to Asset Backed Securities and Collateralized Mortgage Obligations also detracted from relative returns.
- Sector allocation decisions contributed to Fund performance overall due to an underweight to U.S. Treasury Securities and U.S. Government Agency-issued Mortgage-Backed Securities. Additionally, security selection in corporate bonds was additive to relative returns.

# **Fund Performance**

The line graph below shows the change in value of a \$10,000 investment made in Class C shares of the Fund during the periods shown, compared to that of the S&P 500 Total Return Index, the Bloomberg U.S. Aggregate Bond Index, and the blended benchmark (60% S&P 500 Total Return Index and 40% Bloomberg U.S. Aggregate Bond Index).

# **GROWTH OF \$10.000**

\$40,000									
\$30,000									<u></u>
\$20,000									
\$10,000									
\$0 7/14 7	/15 7/16	7/17	7/18	7/19	7/20	7/21	7/22	7/23	7/24
	Class C Sha	res: as of 7/31/2	24 value of \$	\$18,693		.,		1120	
		al Return Index I.S. Aggregate I				11,727			
	60% S&P 50 7/31/24 valu	0 Total Return   of \$22,939	Index / 40%	Bloomberg	U.S. Aggreg	ate Bond In	dex: as of		

AVERAGE ANNUAL TOTAL RETURN	1 Year	5 Years	10 Years
Class C (with contingent deferred sales charge)	10.95%	6.84%	6.45%
Class C (without contingent deferred sales charge)	11.95%	6.84%	6.45%
S&P 500 Total Return Index	22.15%	15.00%	13.15%
Bloomberg U.S. Aggregate Bond Index	5.10%	0.19%	1.61%
60% S&P 500 Total Return Index / 40% Bloomberg U.S. Aggregate Bond Index	15.16%	9.16%	8.66%

Call 1-800-225-6292 or visit https://www.amundi.com/usinvestors/Resources/Shareholder-Reports for the most recent month-end performance results. Current performance may be lower or higher than the performance data quoted.

# The performance data quoted represents past performance, which is no guarantee of future results.

The graph and table do not reflect the deduction of taxes that a shareholder would pay on fund distributions or redemption of fund shares

## **KEY FUND STATISTICS** (as of July 31, 2024)

Fund net assets	\$426,709,956
Total number of portfolio holdings	678^^
Total advisory fee paid	\$2,043,303
Portfolio turnover rate	33%

# SECTOR DISTRIBUTION (as of July 31, 2024)

Information Technology	17.7%
U.S. Government	17.0%
Financials	14.1%
Health Care	9.6%

					200G=i4s8h5vPPpmR		
PIONEER INVESTMENTS	Donnelley Financial	FWPLAN-PR33	LSW	02-Oct-2024 10:06 EST	844673 IXBR	L output	1*
<b>ANNUAL REPORT (FUNDS</b>			ICB		hartim _83838 charti charti charti charti charti charti	IXB	00
						Page 20	of 35

\* Excluding short-term investments, TBA sale commitments and all derivative contracts except for options purchased.

	hartim _83838 charti charti charti charti charti charti	IXB
		Page 2
Industrials		8.0%
Communication Services		6.7%
Energy		4.5%
Basic Materials		4.0%
Mortgage Securities		3.9%
Consumer Discretionary		3.5%
Consumer Staples		3.0%
Asset Backed Securities		2.9%
Real Estate		1.5%
Consumer, Cyclical		1.2%
Consumer, Non-cyclical		0.9%
Utilities		0.9%
Affiliated Closed-End Fund <sup>∞</sup>		0.3%
Foreign Government		0.2%
Government		0.1%

As a percentage of total investments excluding short-term investments, TBA sale commitments and all derivative contracts except for options purchased.

Pioneer ILS Interval Fund is an affiliated closed-end fund managed by Amundi Asset Management US, Inc.

# **Material Fund Changes**

Amundi Asset Management US, Inc. (the "Adviser"), the Fund's investment adviser, is currently an indirect, wholly-owned subsidiary of Amundi. On July 9, 2024, Amundi announced that it had entered into a definitive agreement with Victory Capital Holdings, Inc. ("Victory Capital") to combine the Adviser with Victory Capital, and for Amundi to become a strategic shareholder of Victory Capital (the "Transaction"). Victory Capital is headquartered in San Antonio, Texas. The closing of the Transaction is subject to certain regulatory approvals and other conditions. There is no assurance that the Transaction will close.

The closing of the Transaction would cause the Fund's current investment advisory agreement with the Adviser to terminate. Under the terms of the Transaction, the Fund's Board of Trustees will be asked to approve a reorganization of the Fund into a corresponding, newly established Victory Fund advised by Victory Capital Management Inc., an affiliate of Victory Capital. The proposed reorganization of the Fund would be sought in connection with the closing of the Transaction. If approved by the Board, the proposal to reorganize the Fund will be submitted to the shareholders of the Fund for their approval. There is no assurance that the Board or the shareholders of the Fund will approve the proposal to reorganize the Fund.

For more complete information, you may review the Fund's next prospectus, which we expect to be available by December 1, 2024 at <u>https://www.amundi.com/usinvestors/Products/Mutual-Funds</u> or upon request at 1-800-225-6292.

# **Changes in Accountants**

On March 25, 2024, Ernst & Young LLP (the "Prior Auditor") resigned as the independent registered public accounting firm of the Fund. There were no disagreements with the Prior Auditor during the two most recent fiscal years and the subsequent interim period through March 25, 2024.

On March 25, 2024, the Audit Committee of the Board approved, and on March 25, 2024, the Board approved, Deloitte & Touche LLP as the independent registered accounting firm of the Fund for fiscal periods ending after March 25, 2024.

# Availability of Additional Information

You can find additional information about the Fund, including the Fund's prospectus, financial information, holdings and proxy voting information, at <a href="https://www.amundi.com/usinvestors/Resources/Shareholder-Reports">https://www.amundi.com/usinvestors/Resources/Shareholder-Reports</a>. You can also request this information by contacting us at 1-800-225-6292.

# Important notice to shareholders

In order to reduce expenses, we will deliver a single copy of prospectuses, proxies, financial reports and other communications to shareholders with the same residential address, provided they have the same last name or we reasonably believe them to be members of the same family. Unless we are notified otherwise, we will continue to send recipients only one copy of these materials for as long as they remain a shareholder of the Fund. If you would like to receive individual mailings, please call 1-800-225-6292 and we will begin sending you separate copies of these materials within 30 days after receiving your request.

33918-00-C-0924

**PIONEER INVESTMENTS** ANNUAL REPORT (FUNDS

# ICB

844673 IXBR IXB

Page 21 of 35

17.7% 17.0% 00



# Pioneer Balanced ESG Fund

CLASS K / PCBKX

ANNUAL SHAREHOLDER REPORT | JULY 31, 2024

This annual shareholder report contains important information about Pioneer Balanced ESG Fund ("Fund") for the period of August 1, 2023 to July 31, 2024. You can find additional information about the Fund at

https://www.amundi.com/usinvestors/Resources/Shareholder-Reports. You can also request this information by contacting us at 1-800-225-6292. This report describes changes to the Fund that occurred during the reporting period.

# What were the Fund costs for the last year?

(Based on a hypothetical \$10,000 investment)

Class Name	Costs of a \$10,000 investment	Costs paid as a percentage of a \$10,000 investment
Class K	\$66	0.62%

# How did the Fund perform last year and what affected the Fund performance?

- For the fiscal year ended July 31, 2024, the Fund's Class K shares at NAV returned 13.19%. For the same period, the Fund's broad-based benchmarks, the Standard & Poor's 500 (S&P 500) Total Return Index and the Bloomberg U.S. Aggregate Bond Index, returned 22.15% and 5.10%, respectively. The performance benchmark, a blended benchmark (60% S&P 500 Total Return Index and 40% Bloomberg U.S. Aggregate Bond Index), returned 15.16% over the period.
- Security selection in the equity portfolio was the primary detractor from benchmark relative performance in the period, mainly due to weaker relative selection in the information technology sector. An overweight to Asset Backed Securities and Collateralized Mortgage Obligations also detracted from relative returns.
- Sector allocation decisions contributed to Fund performance overall due to an underweight to U.S. Treasury Securities and U.S. Government Agency-issued Mortgage-Backed Securities. Additionally, security selection in corporate bonds was additive to relative returns.

# **Fund Performance**

The line graph below shows the change in value of a \$5 Million investment made in Class K shares of the Fund during the periods shown, compared to that of the S&P 500 Total Return Index, the Bloomberg U.S. Aggregate Bond Index, and the blended benchmark (60% S&P 500 Total Return Index and 40% Bloomberg U.S. Aggregate Bond Index).

# **GROWTH OF \$5 million**

\$20,000,000											
\$15,000,000	<u> </u>										
\$10,000,000	<u> </u>										
\$5,000,000											
\$0	<u> </u>		-								
7	/14	7/15	7/16	7/17	7/18	7/19	7/20	7/21	7/22	7/23	7/24
		<ul> <li>Class K</li> </ul>	Shares: as o	of 7/31/24 val	ue of \$10,314	4,179					
	•••••	<ul> <li>S&amp;P 50</li> </ul>	0 Total Retur	m Index: as o	of 7/31/24 valu	ue of \$17,201	,570				
		<ul> <li>Bloomb</li> </ul>	erg U.S. Agg	regate Bond	Index: as of 7	/31/24 value	of \$5,863,402	2			
		· 60% S8	P 500 Total	Return Index	/ 40% Bloom	berg U.S. Ag	gregate Bond	Index: as of			

7/31/24 value of \$11,469,688

AVERAGE ANNUAL TOTAL RETURN	1 Year	5 Years	10 Years
Class K	13.19%	7.98%	7.51%
S&P 500 Total Return Index	22.15%	15.00%	13.15%
Bloomberg U.S. Aggregate Bond Index	5.10%	0.19%	1.61%
60% S&P 500 Total Return Index / 40% Bloomberg U.S. Aggregate Bond Index	15.16%	9.16%	8.66%

Call 1-800-225-6292 or visit https://www.amundi.com/usinvestors/Resources/Shareholder-Reports for the most recent month-end performance results. Current performance may be lower or higher than the performance data quoted.

The performance shown for Class K shares for the period prior to the commencement of operations of Class K shares on December 1, 2015, is the net asset value performance of the Fund's Class A shares, which has not been restated to reflect any differences in expenses, including Rule 12b-1 fees applicable to Class A shares. Since fees for Class A shares generally are higher than those of Class K shares, the performance of Class K shares prior to their inception on December 1, 2015, would have been higher than the performance shown. For the period beginning December 1, 2015, the actual performance of Class K shares is reflected.

The performance data quoted represents past performance, which is no guarantee of future results.

The graph and table do not reflect the deduction of taxes that a shareholder would pay on fund distributions or redemption of fund shares.

KEY FUND STATIST (as of July 31, 202		SECTOR DISTRIBUTION (as of July 31, 2024) <sup>*</sup>
Fund net assets	\$426,709,956	Information Technology
Total number of portfolio holdings	678^^	U.S. Government

<b>IEER INVESTMENTS</b> Donnelley Financial	FWPLAN-PR33 LSW	02-Oct-2024 10:06 EST	200G=14sBh5vPPpmR 844673 IXBRL output
UAL REPORT (FUNDS	ICB		hartim_83838 charti charti charti charti charti Page 22
Total advisory fee paid	\$2,043,303	Financials	14.1%
Portfolio turnover rate	33%	Health Care	9.6%
** Excluding short-term investments, TBA sa commitments and all derivative contracts		Industrials	8.0%
options purchased.		Communication Services	6.7%
		Energy	4.5%
		Basic Materials	4.0%
		Mortgage Securities	3.9%
		Consumer Discretionary	3.5%
		Consumer Staples	3.0%
		Asset Backed Securities	2.9%
		Real Estate	1.5%
		Consumer, Cyclical	1.2%
		Consumer, Non-cyclical	0.9%
		Utilities	0.9%
		Affiliated Closed-End Fund <sup><math>\infty</math></sup>	0.3%
		Foreign Government	0.2%
		Government * As a percentage of total investm	0.1% nents excluding short-term
		investments, TBA sale commitm contracts except for options pur <sup>∞</sup> Pioneer ILS Interval Fund is an managed by Amundi Asset Man	nents and all derivative chased. affiliated closed-end fund

# **Material Fund Changes**

Amundi Asset Management US, Inc. (the "Adviser"), the Fund's investment adviser, is currently an indirect, wholly-owned subsidiary of Amundi. On July 9, 2024, Amundi announced that it had entered into a definitive agreement with Victory Capital Holdings, Inc. ("Victory Capital") to combine the Adviser with Victory Capital, and for Amundi to become a strategic shareholder of Victory Capital (the "Transaction"). Victory Capital is headquartered in San Antonio, Texas. The closing of the Transaction is subject to certain regulatory approvals and other conditions. There is no assurance that the Transaction will close.

The closing of the Transaction would cause the Fund's current investment advisory agreement with the Adviser to terminate. Under the terms of the Transaction, the Fund's Board of Trustees will be asked to approve a reorganization of the Fund into a corresponding, newly established Victory Fund advised by Victory Capital Management Inc., an affiliate of Victory Capital. The proposed reorganization of the Fund would be sought in connection with the closing of the Transaction. If approved by the Board, the proposal to reorganize the Fund will be submitted to the shareholders of the Fund for their approval. There is no assurance that the Board or the shareholders of the Fund will approve the proposal to reorganize the Fund.

For more complete information, you may review the Fund's next prospectus, which we expect to be available by December 1, 2024 at <u>https://www.amundi.com/usinvestors/Products/Mutual-Funds</u> or upon request at 1-800-225-6292.

# **Changes in Accountants**

On March 25, 2024, Ernst & Young LLP (the "Prior Auditor") resigned as the independent registered public accounting firm of the Fund. There were no disagreements with the Prior Auditor during the two most recent fiscal years and the subsequent interim period through March 25, 2024.

On March 25, 2024, the Audit Committee of the Board approved, and on March 25, 2024, the Board approved, Deloitte & Touche LLP as the independent registered accounting firm of the Fund for fiscal periods ending after March 25, 2024.

# Availability of Additional Information

You can find additional information about the Fund, including the Fund's prospectus, financial information, holdings and proxy voting information, at <a href="https://www.amundi.com/usinvestors/Resources/Shareholder-Reports">https://www.amundi.com/usinvestors/Resources/Shareholder-Reports</a>. You can also request this information by contacting us at 1-800-225-6292.

# Important notice to shareholders

In order to reduce expenses, we will deliver a single copy of prospectuses, proxies, financial reports and other communications to shareholders with the same residential address, provided they have the same last name or we reasonably believe them to be members of the same family. Unless we are notified otherwise, we will continue to send recipients only one copy of these materials for as long as they remain a shareholder of the Fund. If you would like to receive individual mailings, please call 1-800-225-6292 and we will begin sending you separate copies of these materials within 30 days after receiving your request.

33919-00-K-0924

**PIONEER INVESTMENTS** ANNUAL REPORT (FUNDS

844673 IXBR IXB

Page 23 of 35

0C



# Pioneer Balanced ESG Fund

CLASS R / CBPRX

**ANNUAL SHAREHOLDER REPORT | JULY 31, 2024** 

This annual shareholder report contains important information about Pioneer Balanced ESG Fund ("Fund") for the period of August 1, 2023 to July 31, 2024. You can find additional information about the Fund at

https://www.amundi.com/usinvestors/Resources/Shareholder-Reports. You can also request this information by contacting us at 1-800-225-6292. This report describes changes to the Fund that occurred during the reporting period.

# What were the Fund costs for the last year?

(Based on a hypothetical \$10,000 investment)

Class Name	Costs of a \$10,000 investment	Costs paid as a percentage of a \$10,000 investment
Class R	\$136	1.28%

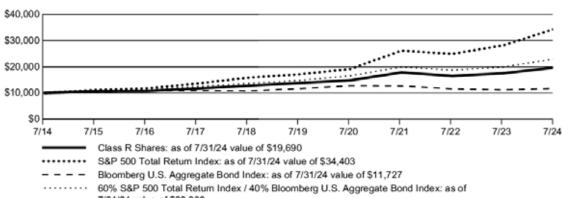
# How did the Fund perform last year and what affected the Fund performance?

- For the fiscal year ended July 31, 2024, the Fund's Class R shares at NAV returned 12.43%. For the same period, the Fund's broad-based benchmarks, the Standard & Poor's 500 (S&P 500) Total Return Index and the Bloomberg U.S. Aggregate Bond Index, returned 22.15% and 5.10%, respectively. The performance benchmark, a blended benchmark (60% S&P 500 Total Return Index and 40% Bloomberg U.S. Aggregate Bond Index), returned 15.16% over the period.
- Security selection in the equity portfolio was the primary detractor from benchmark relative performance in the period, mainly due to weaker relative selection in the information technology sector. An overweight to Asset Backed Securities and Collateralized Mortgage Obligations also detracted from relative returns.
- Sector allocation decisions contributed to Fund performance overall due to an underweight to U.S. Treasury Securities and U.S. Government Agency-issued Mortgage-Backed Securities. Additionally, security selection in corporate bonds was additive to relative returns.

# **Fund Performance**

The line graph below shows the change in value of a \$10,000 investment made in Class R shares of the Fund during the periods shown, compared to that of the S&P 500 Total Return Index, the Bloomberg U.S. Aggregate Bond Index, and the blended benchmark (60% S&P 500 Total Return Index and 40% Bloomberg U.S. Aggregate Bond Index).

# **GROWTH OF \$10,000**



7/31/24 value of \$22,939

AVERAGE ANNUAL TOTAL RETURN	1 Year	5 Years	10 Years
Class R	12.43%	7.33%	7.01%
S&P 500 Total Return Index	22.15%	15.00%	13.15%
Bloomberg U.S. Aggregate Bond Index	5.10%	0.19%	1.61%
60% S&P 500 Total Return Index / 40% Bloomberg U.S. Aggregate Bond Index	15.16%	9.16%	8.66%

Call 1-800-225-6292 or visit https://www.amundi.com/usinvestors/Resources/Shareholder-Reports for the most recent month-end performance results. Current performance may be lower or higher than the performance data quoted.

The performance shown for Class R shares for the period prior to the commencement of operations of Class R shares on July 1, 2015, is the net asset value performance of the Fund's Class A shares, which has not been restated to reflect any differences in expenses including Rule 12b-1 fees applicable to Class A shares. Since fees for Class A shares generally are higher than those of Class R shares, the performance of Class R shares prior to their inception would have been higher than the performance shown. For the period beginning July 1, 2015, the actual performance of Class R shares is reflected.

The performance data quoted represents past performance, which is no guarantee of future results.

The graph and table do not reflect the deduction of taxes that a shareholder would pay on fund distributions or redemption of fund shares.

KEY FUND STATISTICS (as of July 31, 2024)		
\$426,709,956	Information Technology	17.7%
678^^	U.S. Government	17.0%
	<b>\$426,709,956</b>	(as of July 31, 202           \$426,709,956   Information Technology

NEER INVESTMENTS	Donnelley Financial	FWPLAN-PR33	W 02-Oct-2024 10:06 EST	200G=14s8h5vPPpmR 844673 IXBRL output	
IUAL REPORT (FUNDS	·	IC	В	hartim_83838 charti charti charti charti charti IXB	
Total advisory fee paid		\$2,043,303	Financials	Page 24 14.1%	
Portfolio turnover rate		33%	Health Care	9.6%	
* Excluding short-term commitments and all			Industrials	8.0%	
options purchased.		Communication Services	6.7%		
		Energy	4.5%		
		Basic Materials	4.0%		
		Mortgage Securities	3.9%		
		Consumer Discretionary	3.5%		
			Consumer Staples	3.0%	
			Asset Backed Securities	2.9%	
			Real Estate	1.5%	
			Consumer, Cyclical	1.2%	
			Consumer, Non-cyclical	0.9%	
				Utilities	0.9%
			Affiliated Closed-End Fund <sup><math>\infty</math></sup>	0.3%	
			Foreign Government	0.2%	
			Government	0.1%	
			<ul> <li>* As a percentage of total investinvestments, TBA sale commons, contracts except for options p</li> <li>* Pioneer ILS Interval Fund is a managed by Amundi Asset M</li> </ul>	itments and all derivative burchased. an affiliated closed-end fund	

# **Material Fund Changes**

Amundi Asset Management US, Inc. (the "Adviser"), the Fund's investment adviser, is currently an indirect, wholly-owned subsidiary of Amundi. On July 9, 2024, Amundi announced that it had entered into a definitive agreement with Victory Capital Holdings, Inc. ("Victory Capital") to combine the Adviser with Victory Capital, and for Amundi to become a strategic shareholder of Victory Capital (the "Transaction"). Victory Capital is headquartered in San Antonio, Texas. The closing of the Transaction is subject to certain regulatory approvals and other conditions. There is no assurance that the Transaction will close.

The closing of the Transaction would cause the Fund's current investment advisory agreement with the Adviser to terminate. Under the terms of the Transaction, the Fund's Board of Trustees will be asked to approve a reorganization of the Fund into a corresponding, newly established Victory Fund advised by Victory Capital Management Inc., an affiliate of Victory Capital. The proposed reorganization of the Fund would be sought in connection with the closing of the Transaction. If approved by the Board, the proposal to reorganize the Fund will be submitted to the shareholders of the Fund for their approval. There is no assurance that the Board or the shareholders of the Fund will approve the proposal to reorganize the Fund.

For more complete information, you may review the Fund's next prospectus, which we expect to be available by December 1, 2024 at <a href="https://www.amundi.com/usinvestors/Products/Mutual-Funds">https://www.amundi.com/usinvestors/Products/Mutual-Funds</a> or upon request at 1-800-225-6292.

# **Changes in Accountants**

On March 25, 2024, Ernst & Young LLP (the "Prior Auditor") resigned as the independent registered public accounting firm of the Fund. There were no disagreements with the Prior Auditor during the two most recent fiscal years and the subsequent interim period through March 25, 2024.

On March 25, 2024, the Audit Committee of the Board approved, and on March 25, 2024, the Board approved, Deloitte & Touche LLP as the independent registered accounting firm of the Fund for fiscal periods ending after March 25, 2024.

# Availability of Additional Information

You can find additional information about the Fund, including the Fund's prospectus, financial information, holdings and proxy voting information, at <a href="https://www.amundi.com/usinvestors/Resources/Shareholder-Reports">https://www.amundi.com/usinvestors/Resources/Shareholder-Reports</a>. You can also request this information by contacting us at 1-800-225-6292.

# Important notice to shareholders

In order to reduce expenses, we will deliver a single copy of prospectuses, proxies, financial reports and other communications to shareholders with the same residential address, provided they have the same last name or we reasonably believe them to be members of the same family. Unless we are notified otherwise, we will continue to send recipients only one copy of these materials for as long as they remain a shareholder of the Fund. If you would like to receive individual mailings, please call 1-800-225-6292 and we will begin sending you separate copies of these materials within 30 days after receiving your request.

ANNUAL REPORT (FUNDS

844673 IXBR

IXB Page 25 of 35

00



# Pioneer Balanced ESG Fund

CLASS Y / AYBLX

ANNUAL SHAREHOLDER REPORT | JULY 31, 2024

This annual shareholder report contains important information about Pioneer Balanced ESG Fund ("Fund") for the period of August 1, 2023 to July 31, 2024. You can find additional information about the Fund at https://www.amundi.com/usinvestors/Resources/Shareholder-Reports. You can also request this information by contacting us at 1-800-

225-6292. This report describes changes to the Fund that occurred during the reporting period.

# What were the Fund costs for the last year?

(Based on a hypothetical \$10,000 investment)

Class Name	Costs of a \$10,000 investment	Costs paid as a percentage of a \$10,000 investment
Class Y	\$77	0.72%

# How did the Fund perform last year and what affected the Fund performance?

- For the fiscal year ended July 31, 2024, the Fund's Class Y shares at NAV returned 13.03%. For the same period, the Fund's broad-based benchmarks, the Standard & Poor's 500 (S&P 500) Total Return Index and the Bloomberg U.S. Aggregate Bond Index, returned 22.15% and 5.10%, respectively. The performance benchmark, a blended benchmark (60% S&P 500 Total Return Index and 40% Bloomberg U.S. Aggregate Bond Index), returned 15.16% over the period. Security selection in the equity portfolio was the primary detractor from benchmark relative performance in the period, mainly
- due to weaker relative selection in the information technology sector. An overweight to Asset Backed Securities and Collateralized Mortgage Obligations also detracted from relative returns.
- Sector allocation decisions contributed to Fund performance overall due to an underweight to U.S. Treasury Securities and U.S. Government Agency-issued Mortgage-Backed Securities. Additionally, security selection in corporate bonds was additive to relative returns.

# **Fund Performance**

The line graph below shows the change in value of a \$5 Million investment made in Class Y shares of the Fund during the periods shown, compared to that of the S&P 500 Total Return Index, the Bloomberg U.S. Aggregate Bond Index, and the blended benchmark (60% S&P 500 Total Return Index and 40% Bloomberg U.S. Aggregate Bond Index).

# **GROWTH OF \$5 million**

\$20,000,000											
\$15,000,000											
\$10,000,000											
\$5,000,000											
\$0											
7	/14	7/15	7/16	7/17	7/18	7/19	7/20	7/21	7/22	7/23	7/24
					ue of \$10,348						
	•••••	S&P 50	0 Total Retur	n Index: as o	of 7/31/24 valu	e of \$17,201	,570				
		Bloomb	erg U.S. Agg	regate Bond	Index: as of 7	/31/24 value	of \$5,863,402	2			
			P 500 Total		/ 40% Bloom	berg U.S. Ag	gregate Bond	Index: as of			

7/31/24 value of \$11,469,688

AVERAGE ANNUAL TOTAL RETURN	1 Year	5 Years	10 Years
Class Y	13.03%	7.98%	7.55%
S&P 500 Total Return Index	22.15%	15.00%	13.15%
Bloomberg U.S. Aggregate Bond Index	5.10%	0.19%	1.61%
60% S&P 500 Total Return Index / 40% Bloomberg U.S. Aggregate Bond Index	15.16%	9.16%	8.66%

Call 1-800-225-6292 or visit https://www.amundi.com/usinvestors/Resources/Shareholder-Reports for the most recent month-end performance results. Current performance may be lower or higher than the performance data quoted.

The performance data quoted represents past performance, which is no guarantee of future results.

The graph and table do not reflect the deduction of taxes that a shareholder would pay on fund distributions or redemption of fund shares.

## **KEY FUND STATISTICS** (as of July 31, 2024)

Fund net assets	\$426,709,956
Total number of portfolio holdings	678^^
Total advisory fee paid	\$2,043,303
Portfolio turnover rate	33%

Excluding short-term investments, TBA sale commitments and all derivative contracts except for

# Health Care

Industrials

Information Technology

U.S. Government

Financials

SECTOR DISTRIBUTION

(as of July 31, 2024)

17.7%

17.0%

14.1%

9.6%

8.0%

ONEER INVESTMENTS	Donnelley Financial	FWPLAN-PR33	LSW	02-Oct-2024 10:06 EST	844673 IXBRL outp	<b>ut</b> 1*
NUAL REPORT (FUNDS	·		ICB		hartim_83838 charti charti charti charti charti charti IXB	00
					Page	26 of 35
options purchased.				Communication Services	6.7%	
				Energy	4.5%	
				Basic Materials	4.0%	
				Mortgage Securities	3.9%	
				Consumer Discretionary	3.5%	
				Consumer Staples	3.0%	
				Asset Backed Securities	2.9%	
				Real Estate	1.5%	
				Consumer, Cyclical	1.2%	
				Consumer, Non-cyclical	0.9%	
				Utilities	0.9%	
				Affiliated Closed-End Fund <sup><math>\infty</math></sup>	0.3%	
				Foreign Government	0.2%	
				Government	0.1%	
				<ul> <li>As a percentage of total investments, TBA sale commitments, TBA sale commitments except for options purces</li> <li>Pioneer ILS Interval Fund is an analysis</li> </ul>	ents and all derivative chased.	

 Pioneer ILS Interval Fund is an affiliated closed-end fund managed by Amundi Asset Management US, Inc.

# **Material Fund Changes**

Amundi Asset Management US, Inc. (the "Adviser"), the Fund's investment adviser, is currently an indirect, wholly-owned subsidiary of Amundi. On July 9, 2024, Amundi announced that it had entered into a definitive agreement with Victory Capital Holdings, Inc. ("Victory Capital") to combine the Adviser with Victory Capital, and for Amundi to become a strategic shareholder of Victory Capital (the "Transaction"). Victory Capital is headquartered in San Antonio, Texas. The closing of the Transaction is subject to certain regulatory approvals and other conditions. There is no assurance that the Transaction will close.

The closing of the Transaction would cause the Fund's current investment advisory agreement with the Adviser to terminate. Under the terms of the Transaction, the Fund's Board of Trustees will be asked to approve a reorganization of the Fund into a corresponding, newly established Victory Fund advised by Victory Capital Management Inc., an affiliate of Victory Capital. The proposed reorganization of the Fund would be sought in connection with the closing of the Transaction. If approved by the Board, the proposal to reorganize the Fund will be submitted to the shareholders of the Fund for their approval. There is no assurance that the Board or the shareholders of the Fund will approve the proposal to reorganize the Fund.

For more complete information, you may review the Fund's next prospectus, which we expect to be available by December 1, 2024 at <a href="https://www.amundi.com/usinvestors/Products/Mutual-Funds">https://www.amundi.com/usinvestors/Products/Mutual-Funds</a> or upon request at 1-800-225-6292.

# **Changes in Accountants**

On March 25, 2024, Ernst & Young LLP (the "Prior Auditor") resigned as the independent registered public accounting firm of the Fund. There were no disagreements with the Prior Auditor during the two most recent fiscal years and the subsequent interim period through March 25, 2024.

On March 25, 2024, the Audit Committee of the Board approved, and on March 25, 2024, the Board approved, Deloitte & Touche LLP as the independent registered accounting firm of the Fund for fiscal periods ending after March 25, 2024.

# Availability of Additional Information

You can find additional information about the Fund, including the Fund's prospectus, financial information, holdings and proxy voting information, at <a href="https://www.amundi.com/usinvestors/Resources/Shareholder-Reports">https://www.amundi.com/usinvestors/Resources/Shareholder-Reports</a>. You can also request this information by contacting us at 1-800-225-6292.

# Important notice to shareholders

In order to reduce expenses, we will deliver a single copy of prospectuses, proxies, financial reports and other communications to shareholders with the same residential address, provided they have the same last name or we reasonably believe them to be members of the same family. Unless we are notified otherwise, we will continue to send recipients only one copy of these materials for as long as they remain a shareholder of the Fund. If you would like to receive individual mailings, please call 1-800-225-6292 and we will begin sending you separate copies of these materials within 30 days after receiving your request.

33921-00-Y-0924



# **Amundi Climate Transition Core Bond Fund**

CLASS A / CTBAX

# ANNUAL SHAREHOLDER REPORT | JULY 31, 2024

This annual shareholder report contains important information about Amundi Climate Transition Core Bond Fund ("Fund") for the period of August 1, 2023 to July 31, 2024. You can find additional information about the Fund at <a href="https://www.amundi.com/usinvestors/Resources/Shareholder-Reports">https://www.amundi.com/usinvestors/Resources/Shareholder-Reports</a>. You can also request this information by contacting us at 1-800-225-6292. This report describes changes to the Fund that occurred during the reporting period.

# What were the Fund costs for the last year?

(Based on a hypothetical \$10,000 investment)

Class Name	Costs of a \$10,000 investment	Costs paid as a percentage of a \$10,000 investment
Class A	\$73	0.71%

# How did the Fund perform last year and what affected the Fund performance?

- For the fiscal year ended July 31, 2024, the Fund's Class A shares at NAV returned 5.87%. For the same period, the Bloomberg U.S. Aggregate Bond Index (the "Index") returned 5.10%.
- The Fund's benchmark relative performance benefited from allocations to commercial mortgage-backed securities, nonagency mortgage-backed securities, asset backed securities and to the financial sector, and a significant Fund underweight to U.S. Treasuries relative to the Index.
- Security selection in the financials and industrials sectors and in agency mortgage-backed securities contributed to the Fund's benchmark relative performance.
- The Fund's average duration position of 6.8 years was long relative to the Index duration by 0.7 years, which detracted from the Fund's benchmark relative performance, as yields moved higher during the first three months of the period and, again, during the first quarter of 2024.
- The Fund's underweight exposure to utilities relative to the Index modestly detracted from the Fund's benchmark relative performance.

# **Fund Performance**

The line graph below shows the change in value of a \$10,000 investment made in Class A shares of the Fund at public offering price during the periods shown, compared to that of the Bloomberg U.S. Aggregate Bond Index.

## GROWTH OF \$10,000

\$12,000		
\$10,000		
\$8,000		
\$6,000		
\$4,000		
\$2,000		
\$0		
12/15/22	7/23	7/24
	Class A Shares: as of 7/31/24 value of \$10,076	

..... Bloomberg U.S. Aggregate Bond Index: as of 7/31/24 value of \$10,723

AVERAGE ANNUAL TOTAL RETURN	1 Year	Since Inception <sup>*</sup>
Class A (with sales charge)	1.10%	0.46%
Class A (without sales charge)	5.87%	3.35%
Bloomberg U.S. Aggregate Bond Index	5.10%	2.87%

\* Performance of Class A shares of the Fund shown in the graph above is from the inception of Class A shares on 12/15/22 through 7/31/24. Index information shown in the graph above is from 12/31/22 through 7/31/24.

Call 1-800-225-6292 or visit <u>https://www.amundi.com/usinvestors/Resources/Shareholder-Reports</u> for the most recent month-end performance results. Current performance may be lower or higher than the performance data quoted.

## The performance data quoted represents past performance, which is no guarantee of future results.

The graph and table do not reflect the deduction of taxes that a shareholder would pay on fund distributions or redemption of fund shares.

KEY FUND STATISTICS (as of July 31, 2024)

Fund net assets	\$21,004,636
Total number of portfolio holdings	174^^^
Total advisory fee paid	\$0
Portfolio turnover rate	31%

 Excluding short-term investments and all derivative contracts except for options purchased.

# PORTFOLIO DIVERSIFICATION (as of July 31, 2024)<sup>\*</sup>

Corporate Bonds	45.4%
U.S. Government and Agency Obligations	32.0%
Asset Backed Securities	6.5%
Commercial Mortgage-Backed Securities	6.4%
Foreign Government Bond	3.9%
Insurance-Linked Securities	3.5%

					200G=i4s8h5vPPpmR		
PIONEER INVESTMENTS	Donnelley Financial	FWPLAN-PR33	LSW	02-Oct-2024 10:06 EST	844673 IXBRI	. output	1*
<b>ANNUAL REPORT (FUNDS</b>			ICB		hartim _83838 charti charti charti charti charti charti	IXB	0C
						Page 28	of 35
				Collateralized Mortgage Obligations		2.2%	
				Senior Secured Floating Rate Loan In	terests	0.1%	
				* As a percentage of total investments investments and all derivative contra purchased.	-		

# **Material Fund Changes**

Amundi Asset Management US, Inc. (the "Adviser"), the Fund's investment adviser, is currently an indirect, wholly-owned subsidiary of Amundi. On July 9, 2024, Amundi announced that it had entered into a definitive agreement with Victory Capital Holdings, Inc. ("Victory Capital") to combine the Adviser with Victory Capital, and for Amundi to become a strategic shareholder of Victory Capital (the "Transaction"). Victory Capital is headquartered in San Antonio, Texas. The closing of the Transaction is subject to certain regulatory approvals and other conditions. There is no assurance that the Transaction will close.

The closing of the Transaction would cause the Fund's current investment advisory agreement with the Adviser to terminate. Under the terms of the Transaction, the Fund's Board of Trustees will be asked to approve a reorganization of the Fund into a corresponding, newly established Victory Fund advised by Victory Capital Management Inc., an affiliate of Victory Capital. The proposed reorganization of the Fund would be sought in connection with the closing of the Transaction. If approved by the Board, the proposal to reorganize the Fund will be submitted to the shareholders of the Fund for their approval. There is no assurance that the Board or the shareholders of the Fund will approve the proposal to reorganize the Fund.

For more complete information, you may review the Fund's next prospectus, which we expect to be available by December 1, 2024 at <a href="https://www.amundi.com/usinvestors/Products/Mutual-Funds">https://www.amundi.com/usinvestors/Products/Mutual-Funds</a> or upon request at 1-800-225-6292.

# **Changes in Accountants**

On March 25, 2024, Ernst & Young LLP (the "Prior Auditor") resigned as the independent registered public accounting firm of the Fund. There were no disagreements with the Prior Auditor the period from December 15, 2022 (commencement of operations) through July 31, 2023, and the subsequent interim period through March 25, 2024.

On March 25, 2024, the Audit Committee of the Board approved, and on March 25, 2024, the Board approved, Deloitte & Touche LLP as the independent registered accounting firm of the Fund for fiscal periods ending after March 25, 2024.

# Availability of Additional Information

You can find additional information about the Fund, including the Fund's prospectus, financial information, holdings and proxy voting information, at <a href="https://www.amundi.com/usinvestors/Resources/Shareholder-Reports">https://www.amundi.com/usinvestors/Resources/Shareholder-Reports</a>. You can also request this information by contacting us at 1-800-225-6292.

# Important notice to shareholders

In order to reduce expenses, we will deliver a single copy of prospectuses, proxies, financial reports and other communications to shareholders with the same residential address, provided they have the same last name or we reasonably believe them to be members of the same family. Unless we are notified otherwise, we will continue to send recipients only one copy of these materials for as long as they remain a shareholder of the Fund. If you would like to receive individual mailings, please call 1-800-225-6292 and we will begin sending you separate copies of these materials within 30 days after receiving your request.

33929-00-A-0924



# Amundi Climate Transition Core Bond Fund

CLASS C / ACTCX

# ANNUAL SHAREHOLDER REPORT | JULY 31, 2024

This annual shareholder report contains important information about Amundi Climate Transition Core Bond Fund ("Fund") for the period of August 1, 2023 to July 31, 2024. You can find additional information about the Fund at <a href="https://www.amundi.com/usinvestors/Resources/Shareholder-Reports">https://www.amundi.com/usinvestors/Resources/Shareholder-Reports</a>. You can also request this information by contacting us at 1-800-225-6292. This report describes changes to the Fund that occurred during the reporting period.

# What were the Fund costs for the last year?

(Based on a hypothetical \$10,000 investment)

Class Name	Costs of a \$10,000 investment	Costs paid as a percentage of a \$10,000 investment
Class C	\$150	1.46%

# How did the Fund perform last year and what affected the Fund performance?

- For the fiscal year ended July 31, 2024, the Fund's Class C shares at NAV returned 5.09%. For the same period, the Bloomberg U.S. Aggregate Bond Index (the "Index") returned 5.10%.
- The Fund's benchmark relative performance benefited from allocations to commercial mortgage-backed securities, nonagency mortgage-backed securities, asset backed securities and to the financial sector, and a significant Fund underweight to U.S. Treasuries relative to the Index.
- Security selection in the financials and industrials sectors and in agency mortgage-backed securities contributed to the Fund's benchmark relative performance.
- The Fund's average duration position of 6.8 years was long relative to the Index duration by 0.7 years, which detracted from the Fund's benchmark relative performance, as yields moved higher during the first three months of the period and, again, during the first quarter of 2024.
- The Fund's underweight exposure to utilities relative to the Index modestly detracted from the Fund's benchmark relative performance.

# **Fund Performance**

The line graph below shows the change in value of a \$10,000 investment made in Class C shares of the Fund during the periods shown, compared to that of the Bloomberg U.S. Aggregate Bond Index.

# GROWTH OF \$10,000

\$12,000		
\$10,000		
\$8,000		
\$6,000		
\$4,000		
\$2,000		
\$0		
12/15/22	7/23	7/24
	<ul> <li>Class C Shares: as of 7/31/24 value of \$10,425</li> </ul>	

<sup>.....</sup> Bloomberg U.S. Aggregate Bond Index: as of 7/31/24 value of \$10,723

AVERAGE ANNUAL TOTAL RETURN	1 Year	Since Inception <sup>*</sup>
Class C (with contingent deferred sales charge)	4.09%	2.60%
Class C (without contingent deferred sales charge)	5.09%	2.60%
Bloomberg U.S. Aggregate Bond Index	5.10%	2.87%

\* Performance of Class C shares of the Fund shown in the graph above is from the inception of Class A shares on 12/15/22 through 7/31/24. Index information shown in the graph above is from 12/31/22 through 7/31/24.

Call 1-800-225-6292 or visit <u>https://www.amundi.com/usinvestors/Resources/Shareholder-Reports</u> for the most recent month-end performance results. Current performance may be lower or higher than the performance data quoted.

# The performance data quoted represents past performance, which is no guarantee of future results.

The graph and table do not reflect the deduction of taxes that a shareholder would pay on fund distributions or redemption of fund shares.

KEY FUND STATISTICS (as of July 31, 2024)

Fund net assets	\$21,004,636
Total number of portfolio holdings	174^^
Total advisory fee paid	\$0
Portfolio turnover rate	31%

Excluding short-term investments and all derivative contracts except for options purchased.

# PORTFOLIO DIVERSIFICATION (as of July 31, 2024)<sup>\*</sup>

Corporate Bonds	45.4%
U.S. Government and Agency Obligations	32.0%
Asset Backed Securities	6.5%
Commercial Mortgage-Backed Securities	6.4%
Foreign Government Bond	3.9%
Insurance-Linked Securities	3.5%

					200G=i4s8h5vPPpmR		
PIONEER INVESTMENTS	Donnelley Financial	FWPLAN-PR33	LSW	02-Oct-2024 10:06 EST	844673 IXBF	RL output	1*
<b>ANNUAL REPORT (FUNDS</b>			ICB		hartim _83838 charti charti charti charti charti charti	IXB	0C
						Page 30	of 35
				Collateralized Mortgage Obligations		2.2%	
				Senior Secured Floating Rate Loan Ir	nterests	0.1%	
				* As a percentage of total investment, investments and all derivative contra purchased.			

# Material Fund Changes

Amundi Asset Management US, Inc. (the "Adviser"), the Fund's investment adviser, is currently an indirect, wholly-owned subsidiary of Amundi. On July 9, 2024, Amundi announced that it had entered into a definitive agreement with Victory Capital Holdings, Inc. ("Victory Capital") to combine the Adviser with Victory Capital, and for Amundi to become a strategic shareholder of Victory Capital (the "Transaction"). Victory Capital is headquartered in San Antonio, Texas. The closing of the Transaction is subject to certain regulatory approvals and other conditions. There is no assurance that the Transaction will close.

The closing of the Transaction would cause the Fund's current investment advisory agreement with the Adviser to terminate. Under the terms of the Transaction, the Fund's Board of Trustees will be asked to approve a reorganization of the Fund into a corresponding, newly established Victory Fund advised by Victory Capital Management Inc., an affiliate of Victory Capital. The proposed reorganization of the Fund would be sought in connection with the closing of the Transaction. If approved by the Board, the proposal to reorganize the Fund will be submitted to the shareholders of the Fund for their approval. There is no assurance that the Board or the shareholders of the Fund will approve the proposal to reorganize the Fund.

For more complete information, you may review the Fund's next prospectus, which we expect to be available by December 1, 2024 at <a href="https://www.amundi.com/usinvestors/Products/Mutual-Funds">https://www.amundi.com/usinvestors/Products/Mutual-Funds</a> or upon request at 1-800-225-6292.

# **Changes in Accountants**

On March 25, 2024, Ernst & Young LLP (the "Prior Auditor") resigned as the independent registered public accounting firm of the Fund. There were no disagreements with the Prior Auditor the period from December 15, 2022 (commencement of operations) through July 31, 2023, and the subsequent interim period through March 25, 2024.

On March 25, 2024, the Audit Committee of the Board approved, and on March 25, 2024, the Board approved, Deloitte & Touche LLP as the independent registered accounting firm of the Fund for fiscal periods ending after March 25, 2024.

# Availability of Additional Information

You can find additional information about the Fund, including the Fund's prospectus, financial information, holdings and proxy voting information, at <a href="https://www.amundi.com/usinvestors/Resources/Shareholder-Reports">https://www.amundi.com/usinvestors/Resources/Shareholder-Reports</a>. You can also request this information by contacting us at 1-800-225-6292.

# Important notice to shareholders

In order to reduce expenses, we will deliver a single copy of prospectuses, proxies, financial reports and other communications to shareholders with the same residential address, provided they have the same last name or we reasonably believe them to be members of the same family. Unless we are notified otherwise, we will continue to send recipients only one copy of these materials for as long as they remain a shareholder of the Fund. If you would like to receive individual mailings, please call 1-800-225-6292 and we will begin sending you separate copies of these materials within 30 days after receiving your request.

33930-00-C-0924



# **Amundi Climate Transition Core Bond Fund**

CLASS K / ACTKX

# ANNUAL SHAREHOLDER REPORT | JULY 31, 2024

This annual shareholder report contains important information about Amundi Climate Transition Core Bond Fund ("Fund") for the period of August 1, 2023 to July 31, 2024. You can find additional information about the Fund at <a href="https://www.amundi.com/usinvestors/Resources/Shareholder-Reports">https://www.amundi.com/usinvestors/Resources/Shareholder-Reports</a>. You can also request this information by contacting us at 1-800-225-6292. This report describes changes to the Fund that occurred during the reporting period.

# What were the Fund costs for the last year?

(Based on a hypothetical \$10,000 investment)

Class Name	Costs of a \$10,000 investment	Costs paid as a percentage of a \$10,000 investment
Class K	\$46	0.45%

# How did the Fund perform last year and what affected the Fund performance?

- For the fiscal year ended July 31, 2024, the Fund's Class K shares at NAV returned 6.14%. For the same period, the Bloomberg U.S. Aggregate Bond Index (the "Index") returned 5.10%.
- The Fund's benchmark relative performance benefited from allocations to commercial mortgage-backed securities, nonagency mortgage-backed securities, asset backed securities and to the financial sector, and a significant Fund underweight to U.S. Treasuries relative to the Index.
- Security selection in the financials and industrials sectors and in agency mortgage-backed securities contributed to the Fund's benchmark relative performance.
- The Fund's average duration position of 6.8 years was long relative to the Index duration by 0.7 years, which detracted from the Fund's benchmark relative performance, as yields moved higher during the first three months of the period and, again, during the first quarter of 2024.
- The Fund's underweight exposure to utilities relative to the Index modestly detracted from the Fund's benchmark relative performance.

# **Fund Performance**

The line graph below shows the change in value of a \$5 Million investment made in Class K shares of the Fund during the periods shown, compared to that of the Bloomberg U.S. Aggregate Bond Index.

## **GROWTH OF \$5 million**

\$6,000,000		
\$5,000,000		
\$4,000,000		
\$3,000,000		
\$2,000,000		
\$1,000,000		
\$0		
12/15/22	7/23	7/24
	Class K Shares: as of 7/31/24 value of \$5,295,585	

..... Bloomberg U.S. Aggregate Bond Index: as of 7/31/24 value of \$5,361,287

AVERAGE ANNUAL TOTAL RETURN	1 Year	Since Inception <sup>*</sup>
Class K	6.14%	3.61%
Bloomberg U.S. Aggregate Bond Index	5.10%	2.87%

\* Performance of Class K shares of the Fund shown in the graph above is from the inception of Class A shares on 12/15/22 through 7/31/24. Index information shown in the graph above is from 12/31/22 through 7/31/24.

Call 1-800-225-6292 or visit <u>https://www.amundi.com/usinvestors/Resources/Shareholder-Reports</u> for the most recent month-end performance results. Current performance may be lower or higher than the performance data quoted.

## The performance data quoted represents past performance, which is no guarantee of future results.

The graph and table do not reflect the deduction of taxes that a shareholder would pay on fund distributions or redemption of fund shares.

## KEY FUND STATISTICS (as of July 31, 2024)

Fund net assets	\$21,004,636
Total number of portfolio holdings	174^^
Total advisory fee paid	\$0
Portfolio turnover rate	31%

Excluding short-term investments and all derivative contracts except for options purchased.

# PORTFOLIO DIVERSIFICATION (as of July 31, 2024)<sup>\*</sup>

Corporate Bonds	45.4%
U.S. Government and Agency Obligations	32.0%
Asset Backed Securities	6.5%
Commercial Mortgage-Backed Securities	6.4%
Foreign Government Bond	3.9%
Insurance-Linked Securities	3.5%
Collateralized Mortgage Obligations	2.2%

				200G=i4s8h5vPPpmR	
PIONEER INVESTMENTS	Donnelley Financial	FWPLAN-PR33	.SW	02-Oct-2024 10:06 EST 844673 IXBRL output	1*
<b>ANNUAL REPORT (FUNDS</b>		10	CB	hartim_83838 charti charti charti charti charti charti IXB	00
				Page 32	of 35

0.1%

Senior Secured Floating Rate Loan Interests 0. \* As a percentage of total investments excluding short-term investments and all derivative contracts except for options purchased.

# **Material Fund Changes**

Amundi Asset Management US, Inc. (the "Adviser"), the Fund's investment adviser, is currently an indirect, wholly-owned subsidiary of Amundi. On July 9, 2024, Amundi announced that it had entered into a definitive agreement with Victory Capital Holdings, Inc. ("Victory Capital") to combine the Adviser with Victory Capital, and for Amundi to become a strategic shareholder of Victory Capital (the "Transaction"). Victory Capital is headquartered in San Antonio, Texas. The closing of the Transaction is subject to certain regulatory approvals and other conditions. There is no assurance that the Transaction will close.

The closing of the Transaction would cause the Fund's current investment advisory agreement with the Adviser to terminate. Under the terms of the Transaction, the Fund's Board of Trustees will be asked to approve a reorganization of the Fund into a corresponding, newly established Victory Fund advised by Victory Capital Management Inc., an affiliate of Victory Capital. The proposed reorganization of the Fund would be sought in connection with the closing of the Transaction. If approved by the Board, the proposal to reorganize the Fund will be submitted to the shareholders of the Fund for their approval. There is no assurance that the Board or the shareholders of the Fund will approve the proposal to reorganize the Fund.

For more complete information, you may review the Fund's next prospectus, which we expect to be available by December 1, 2024 at <a href="https://www.amundi.com/usinvestors/Products/Mutual-Funds">https://www.amundi.com/usinvestors/Products/Mutual-Funds</a> or upon request at 1-800-225-6292.

# **Changes in Accountants**

On March 25, 2024, Ernst & Young LLP (the "Prior Auditor") resigned as the independent registered public accounting firm of the Fund. There were no disagreements with the Prior Auditor the period from December 15, 2022 (commencement of operations) through July 31, 2023, and the subsequent interim period through March 25, 2024.

On March 25, 2024, the Audit Committee of the Board approved, and on March 25, 2024, the Board approved, Deloitte & Touche LLP as the independent registered accounting firm of the Fund for fiscal periods ending after March 25, 2024.

# Availability of Additional Information

You can find additional information about the Fund, including the Fund's prospectus, financial information, holdings and proxy voting information, at <a href="https://www.amundi.com/usinvestors/Resources/Shareholder-Reports">https://www.amundi.com/usinvestors/Resources/Shareholder-Reports</a>. You can also request this information by contacting us at 1-800-225-6292.

# Important notice to shareholders

In order to reduce expenses, we will deliver a single copy of prospectuses, proxies, financial reports and other communications to shareholders with the same residential address, provided they have the same last name or we reasonably believe them to be members of the same family. Unless we are notified otherwise, we will continue to send recipients only one copy of these materials for as long as they remain a shareholder of the Fund. If you would like to receive individual mailings, please call 1-800-225-6292 and we will begin sending you separate copies of these materials within 30 days after receiving your request.

33931-00-K-0924



# **Amundi Climate Transition Core Bond Fund**

CLASS Y / CTCYX

# ANNUAL SHAREHOLDER REPORT | JULY 31, 2024

This annual shareholder report contains important information about Amundi Climate Transition Core Bond Fund ("Fund") for the period of August 1, 2023 to July 31, 2024. You can find additional information about the Fund at <a href="https://www.amundi.com/usinvestors/Resources/Shareholder-Reports">https://www.amundi.com/usinvestors/Resources/Shareholder-Reports</a>. You can also request this information by contacting us at 1-800-225-6292. This report describes changes to the Fund that occurred during the reporting period.

# What were the Fund costs for the last year?

(Based on a hypothetical \$10,000 investment)

Class Name	Costs of a \$10,000 investment	Costs paid as a percentage of a \$10,000 investment
Class Y	\$46	0.45%

# How did the Fund perform last year and what affected the Fund performance?

- For the fiscal year ended July 31, 2024, the Fund's Class Y shares at NAV returned 6.14%. For the same period, the Bloomberg U.S. Aggregate Bond Index (the "Index") returned 5.10%.
- The Fund's benchmark relative performance benefited from allocations to commercial mortgage-backed securities, nonagency mortgage-backed securities, asset backed securities and to the financial sector, and a significant Fund underweight to U.S. Treasuries relative to the Index.
- Security selection in the financials and industrials sectors and in agency mortgage-backed securities contributed to the Fund's benchmark relative performance.
- The Fund's average duration position of 6.8 years was long relative to the Index duration by 0.7 years, which detracted from the Fund's benchmark relative performance, as yields moved higher during the first three months of the period and, again, during the first quarter of 2024.
- The Fund's underweight exposure to utilities relative to the Index modestly detracted from the Fund's benchmark relative performance.

# **Fund Performance**

The line graph below shows the change in value of a \$5 Million investment made in Class Y shares of the Fund during the periods shown, compared to that of the Bloomberg U.S. Aggregate Bond Index.

## **GROWTH OF \$5 million**

\$6,000,000		
\$5,000,000		
\$4,000,000		
\$3,000,000		
\$2,000,000		
\$1,000,000		
\$0		
12/	5/22 7/23	7/24
	Class Y Shares: as of 7/31/24 value of \$5,295,586	

..... Bloomberg U.S. Aggregate Bond Index: as of 7/31/24 value of \$5,361,287

AVERAGE ANNUAL TOTAL RETURN	1 Year	Since Inception <sup>*</sup>	
Class Y	6.14%	3.61%	
Bloomberg U.S. Aggregate Bond Index	5.10%	2.87%	

\* Performance of Class Y shares of the Fund shown in the graph above is from the inception of Class A shares on 12/15/22 through 7/31/24. Index information shown in the graph above is from 12/31/22 through 7/31/24.

Call 1-800-225-6292 or visit <u>https://www.amundi.com/usinvestors/Resources/Shareholder-Reports</u> for the most recent month-end performance results. Current performance may be lower or higher than the performance data quoted.

## The performance data quoted represents past performance, which is no guarantee of future results.

The graph and table do not reflect the deduction of taxes that a shareholder would pay on fund distributions or redemption of fund shares.

## KEY FUND STATISTICS (as of July 31, 2024)

Fund net assets	\$21,004,636		
Total number of portfolio holdings	174^^		
Total advisory fee paid	\$0		
Portfolio turnover rate	31%		

Excluding short-term investments and all derivative contracts except for options purchased.

# PORTFOLIO DIVERSIFICATION (as of July 31, 2024)\*

Corporate Bonds	45.4%
U.S. Government and Agency Obligations	32.0%
Asset Backed Securities	6.5%
Commercial Mortgage-Backed Securities	6.4%
Foreign Government Bond	3.9%
Insurance-Linked Securities	3.5%
Collateralized Mortgage Obligations	2.2%

				200G=i4s8h5vPPpmR	
PIONEER INVESTMENTS	Donnelley Financial	FWPLAN-PR33 LSW	02-Oct-2024 10:06 EST	844673 IXBRL outpu	t 1*
<b>ANNUAL REPORT (FUNDS</b>		ICB		hartim_83838 charti charti IXB	0C
				Page 34	4 of 35

0.1%

Senior Secured Floating Rate Loan Interests 0.1 \* As a percentage of total investments excluding short-term investments and all derivative contracts except for options purchased.

# **Material Fund Changes**

Amundi Asset Management US, Inc. (the "Adviser"), the Fund's investment adviser, is currently an indirect, wholly-owned subsidiary of Amundi. On July 9, 2024, Amundi announced that it had entered into a definitive agreement with Victory Capital Holdings, Inc. ("Victory Capital") to combine the Adviser with Victory Capital, and for Amundi to become a strategic shareholder of Victory Capital (the "Transaction"). Victory Capital is headquartered in San Antonio, Texas. The closing of the Transaction is subject to certain regulatory approvals and other conditions. There is no assurance that the Transaction will close.

The closing of the Transaction would cause the Fund's current investment advisory agreement with the Adviser to terminate. Under the terms of the Transaction, the Fund's Board of Trustees will be asked to approve a reorganization of the Fund into a corresponding, newly established Victory Fund advised by Victory Capital Management Inc., an affiliate of Victory Capital. The proposed reorganization of the Fund would be sought in connection with the closing of the Transaction. If approved by the Board, the proposal to reorganize the Fund will be submitted to the shareholders of the Fund for their approval. There is no assurance that the Board or the shareholders of the Fund will approve the proposal to reorganize the Fund.

For more complete information, you may review the Fund's next prospectus, which we expect to be available by December 1, 2024 at <a href="https://www.amundi.com/usinvestors/Products/Mutual-Funds">https://www.amundi.com/usinvestors/Products/Mutual-Funds</a> or upon request at 1-800-225-6292.

# **Changes in Accountants**

On March 25, 2024, Ernst & Young LLP (the "Prior Auditor") resigned as the independent registered public accounting firm of the Fund. There were no disagreements with the Prior Auditor the period from December 15, 2022 (commencement of operations) through July 31, 2023, and the subsequent interim period through March 25, 2024.

On March 25, 2024, the Audit Committee of the Board approved, and on March 25, 2024, the Board approved, Deloitte & Touche LLP as the independent registered accounting firm of the Fund for fiscal periods ending after March 25, 2024.

# Availability of Additional Information

You can find additional information about the Fund, including the Fund's prospectus, financial information, holdings and proxy voting information, at <a href="https://www.amundi.com/usinvestors/Resources/Shareholder-Reports">https://www.amundi.com/usinvestors/Resources/Shareholder-Reports</a>. You can also request this information by contacting us at 1-800-225-6292.

# Important notice to shareholders

In order to reduce expenses, we will deliver a single copy of prospectuses, proxies, financial reports and other communications to shareholders with the same residential address, provided they have the same last name or we reasonably believe them to be members of the same family. Unless we are notified otherwise, we will continue to send recipients only one copy of these materials for as long as they remain a shareholder of the Fund. If you would like to receive individual mailings, please call 1-800-225-6292 and we will begin sending you separate copies of these materials within 30 days after receiving your request.

33932-00-Y-0924

					200G=i4s8h5vPPpmR		
PIONEER INVESTMENTS	Donnelley Financial	FWPLAN-PR33	LSW	02-Oct-2024 10:06 EST	844673 IXBRI	L output	1*
<b>ANNUAL REPORT (FUNDS</b>			ICB		hartim <u>83838</u> charti charti charti charti charti charti	IXB	00
						Page 35 (	of 35

# PIONEER INVESTMENTS Donnelley Financial VDI-WIG-PF-0642 LSW gaikt0ap 01-Oct-2024 17:33 EST 844673 ITEM2 1 3\* ANNUAL REPORT (FUNDS None ICB ICB CHARTER OF COMPARED OF COMPARED

#### ITEM 2. CODE OF ETHICS.

(a) Disclose whether, as of the end of the period covered by the report, the registrant has adopted a code of ethics that applies to the registrant's principal executive officer, principal financial officer, principal accounting officer or controller, or persons performing similar functions, regardless of whether these individuals are employed by the registrant or a third party. If the registrant has not adopted such a code of ethics, explain why it has not done so.

The registrant has adopted, as of the end of the period covered by this report, a code of ethics that applies to the registrant's principal executive officer, principal financial officer, principal accounting officer and controller.

(b) For purposes of this Item, the term "code of ethics" means written standards that are reasonably designed to deter wrongdoing and to promote:

(1) Honest and ethical conduct, including the ethical handling of actual or apparent conflicts of interest between personal and professional relationships;

(2) Full, fair, accurate, timely, and understandable disclosure in reports and documents that a registrant files with, or submits to, the Commission and in other public communications made by the registrant;

(3) Compliance with applicable governmental laws, rules, and regulations;

(4) The prompt internal reporting of violations of the code to an appropriate person or persons identified in the code; and

(5) Accountability for adherence to the code.

(c) The registrant must briefly describe the nature of any amendment, during the period covered by the report, to a provision of its code of ethics that applies to the registrant's principal executive officer, principal financial officer, principal accounting officer or controller, or persons performing similar functions, regardless of whether these individuals are employed by the registrant or a third party, and that relates to any element of the code of ethics definition enumerated in paragraph (b) of this Item. The registrant must file a copy of any such amendment as an exhibit pursuant to Item 19(a), unless the registrant has elected to satisfy paragraph (f) of this Item by posting its code of ethics on its website pursuant to paragraph (f)(2) of this Item, or by undertaking to provide its code of ethics to any person without charge, upon request, pursuant to paragraph (f)(3) of this Item.

The registrant has made no amendments to the code of ethics during the period covered by this report.

(d) If the registrant has, during the period covered by the report, granted a waiver, including an implicit waiver, from a provision of the code of ethics to the registrant's principal executive officer, principal financial officer, principal accounting officer or controller, or persons performing similar functions, regardless of whether these individuals are employed by the registrant or a third party, that relates to one or more of the items set forth in paragraph (b) of this Item, the registrant must briefly describe the nature of the waiver, the name of the person to whom the waiver was granted, and the date of the waiver.

Not applicable.

(e) If the registrant intends to satisfy the disclosure requirement under paragraph (c) or (d) of this Item regarding an amendment to, or a waiver from, a provision of its code of ethics that applies to the registrant's principal executive officer, principal financial officer, principal accounting officer or controller, or persons performing similar functions and that relates to any element of the code of ethics definition enumerated in paragraph (b) of this Item by posting such information on its Internet website, disclose the registrant's Internet address and such intention.

Not applicable.

# PIONEER INVESTMENTS Donnelley Financial VDI-W10-PF-0642 LSW gaikt0ap 01-Oct-2024 17:55 EST 844673 ITEM2 2 4\* ANNUAL REPORT (FUNDS None ICB CHARGE CONTRACT OF COMPANY OF COMPANY. THE COMPANY OF COMPANY. THE COMPANY OF COMPANY OF COMPANY OF COMPANY OF COMPANY OF COMPANY. THE COMPANY OF COMPANY OF COMPANY OF COMPANY. THE COMPANY OF COMPANY OF COMPANY. THE COMPANY OF COMPANY OF COMPANY OF COMPANY. THE COMPANY. TH

(f) The registrant must:

(1) File with the Commission, pursuant to Item 19(a)(1), a copy of its code of ethics that applies to the registrant's principal executive officer, principal financial officer, principal accounting officer or controller, or persons performing similar functions, as an exhibit to its annual report on this Form N-CSR (see attachment);

(2) Post the text of such code of ethics on its Internet website and disclose, in its most recent report on this Form N-CSR, its Internet address and the fact that it has posted such code of ethics on its Internet website; or

(3) Undertake in its most recent report on this Form N-CSR to provide to any person without charge, upon request, a copy of such code of ethics and explain the manner in which such request may be made. See Item 19(2)

#### ITEM 3. AUDIT COMMITTEE FINANCIAL EXPERT.

(a) (1) Disclose that the registrant's Board of Trustees has determined that the registrant either:

(i) Has at least one audit committee financial expert serving on its audit committee; or

(ii) Does not have an audit committee financial expert serving on its audit committee.

The registrant's Board of Trustees has determined that the registrant has at least one audit committee financial expert.

(2) If the registrant provides the disclosure required by paragraph (a)(1)(i) of this Item, it must disclose the name of the audit committee financial expert and whether that person is "independent." In order to be considered "independent" for purposes of this Item, a member of an audit committee may not, other than in his or her capacity as a member of the audit committee, the Board of Trustees, or any other board committee:

(i) Accept directly or indirectly any consulting, advisory, or other compensatory fee from the issuer; or

(ii) Be an "interested person" of the investment company as defined in Section 2(a)(19) of the Act (15 U.S.C. 80a-2(a)(19)).

Mr. Fred J. Ricciardi, an independent Trustee, is such an audit committee financial expert.

(3) If the registrant provides the disclosure required by paragraph (a)(1) (ii) of this Item, it must explain why it does not have an audit committee financial expert.

Not applicable.

				200G=i4s8h=jWf@mu
PIONEER INVESTMENTS	Donnelley Financial	VDI-W10-PF-0521 LSW priyb	Odc 04-Oct-2024 15:26 EST	844673 ITEM2 3 6*
<b>ANNUAL REPORT (FUNDS</b>	None	ICB		XHT ESS OC
				Page 1 of 1

#### ITEM 4. PRINCIPAL ACCOUNTANT FEES AND SERVICES.

(a) Disclose, under the caption AUDIT FEES, the aggregate fees billed for each of the last two fiscal years for professional services rendered by the principal accountant for the audit of the registrant's annual financial statements or services that are normally provided by the accountant in connection with statutory and regulatory filings or engagements for those fiscal years.

The audit fees for the Trust were \$219,500 billed by Deloitte & Touche LLP for the year ended July 31, 2024 and \$219,520 billed by Ernst & Young LLP for the year ended July 31, 2023.

(b) Disclose, under the caption AUDIT-RELATED FEES, the aggregate fees billed in each of the last two fiscal years for assurance and related services by the principal accountant that are reasonably related to the performance of the audit of the registrant's financial statements and are not reported under paragraph (a) of this Item. Registrants shall describe the nature of the services comprising the fees disclosed under this category.

The audit-related services fees for the Trust were \$0 billed by Deloitte & Touche LLP and \$2,886 billed by Ernst & Young for the year ended July 31, 2024 and \$14,991 billed by Ernst & Young LLP for the year ended July 31, 2023.

(c) Disclose, under the caption TAX FEES, the aggregate fees billed in each of the last two fiscal years for professional services rendered by the principal accountant for tax compliance, tax advice, and tax planning. Registrants shall describe the nature of the services comprising the fees disclosed under this category.

The aggregate non-audit fees for the Trust were billed by Deloitte & Touche LLP for tax services of \$45,500 and \$45,403 by Ernst & Young LLP for during the fiscal years ended July 31, 2024 and 2023, respectively.

(d) Disclose, under the caption ALL OTHER FEES, the aggregate fees billed in each of the last two fiscal years for products and services provided by the principal accountant, other than the services reported in paragraphs (a) through (c) of this Item. Registrants shall describe the nature of the services comprising the fees disclosed under this category.

There were no other fees in 2024 or 2023.

(e) (1) Disclose the audit committee's pre-approval policies and procedures described in paragraph (c)(7) of Rule 2-01 of Regulation S-X.

#### PIONEER FUNDS

#### APPROVAL OF AUDIT, AUDIT-RELATED, TAX AND OTHER SERVICES PROVIDED BY THE INDEPENDENT AUDITOR

#### SECTION I - POLICY PURPOSE AND APPLICABILITY

The Pioneer Funds recognize the importance of maintaining the independence of their outside auditors. Maintaining independence is a shared responsibility involving Amundi Asset Management US, Inc., the audit committee and the independent auditors.

The Funds recognize that a Fund's independent auditors: 1) possess knowledge of the Funds, 2) are able to incorporate certain services into the scope of the audit, thereby avoiding redundant work, cost and disruption of Fund personnel and processes, and 3) have expertise that has value to the Funds. As a result, there are situations where it is desirable to use the Fund's independent auditors for services in addition to the annual audit and where the potential for conflicts of interests are minimal. Consequently, this policy, which is intended to comply with Rule 210.2-01(C)(7), sets forth guidelines and procedures to be followed by the Funds when retaining the independent audit firm to perform audit, audit-related tax and other services under those circumstances, while also maintaining independence.

Approval of a service in accordance with this policy for a Fund shall also constitute approval for any other Fund whose pre-approval is required pursuant to Rule 210.2-01(c)(7)(ii).

# 200G=i4s8a&TxPrDr

				2004-10094174121	
PIONEER INVESTMENTS	Donnelley Financial	VDI-W10-PF-0642 LSW gaikt0ap	01-Oct-2024 17:33 EST	844673 ITEM2 4	3*
<b>ANNUAL REPORT (FUNDS</b>	None	ICB		XHT ESS	00
				Page 1 of	1

In addition to the procedures set forth in this policy, any non-audit services that may be provided consistently with Rule 210.2-01 may be approved by the Audit Committee itself and any pre-approval that may be waived in accordance with Rule 210.2-01(c)(7)(i)(C) is hereby waived.

Selection of a Fund's independent auditors and their compensation shall be determined by the Audit Committee and shall not be subject to this policy.

PIONEER INVESTMENTS	Donnelley Financial	VDI-W10-PF-0642 LSW gaikt0ap	01-Oct-2024 17:33 EST	200G=i4s8g&T!0kmt 844673 ITEM2 5 4 <sup>3</sup>
ANNUAL REPORT (FUNDS		ICB	01-00(2024 17.55 201	XHT ESS 00
				Page 1 of 1
		SECTION II - POLI	CY	
. AUDIT SERVICES	SERVICE CATEGORY DI Services that are direc the independent audit	ctly related to performing	<ul> <li>Accounting</li> <li>SEC consult and reportin</li> <li>Tax accrual</li> <li>Implementatistandards</li> <li>Compliance letters)</li> <li>Regulatory r assistance re</li> <li>Semi-annual</li> </ul>	related matters tion of new accounting letters (e.g. rating agency
SERVICES	extensions of the audi use the knowledge/ex procedures as a found most cases, if the Aud performed by the Aud Audit Services would are typically well-def	ot prohibited under (the "Rule") and are relate it services support the aud pertise gained from the au lation to complete the proj lit-Related Services are no lit firm, the scope of the likely increase. The Servi ined and governed by nal standards (AICPA, SEC	<ul> <li>AICPA attes</li> <li>d</li> <li>Technology</li> <li>idit</li> <li>Financial repect. In</li> <li>Enterprise sections</li> </ul>	t and agreed-upon procedure: control assessments porting control assessments ecurity architecture assessme
the independent audi		od for ories. Approval of Fund	•	<u>ev</u> vices and related fees reported d Audit Committee meeting.
<ul> <li>"One-time" pre-appro specified dollar limit subcategories</li> </ul>	oval for the fund fisca for all pre-approved		• A summary of all such ser fees (including comparison limits) reported quarterly.	

				200G=i4s8g&T@!pD%
PIONEER INVESTMENTS	Donnelley Financial	VDI-W10-PF-0642 LSW gaikt0ap	01-Oct-2024 17:33 EST	844673 ITEM2 6 3*
ANNUAL REPORT (FUNDS	None	ICB		XHT ESS OC
<ul> <li>Specific approval is ne dollar limit for these so approval policy below approvals)</li> </ul>	ervices (see general	Audit Committee		Page 1 of 1

• Specific approval is needed to use the Fund's auditors for Audit-Related Services not denoted as "pre-approved", or to add a specific service subcategory as "pre-approved"

				200G=i4s8g&gmjHmJ
PIONEER INVESTMENTS		VDI-W10-PF-0642 24.08.20.0 LSW gaikt0ap	01-Oct-2024 17:55 EST	844673 ITEM2 7 5*
ANNUAL REPORT (FUND	S None	ICB		XHT ESS OC
	SECTIO	ON III - POLICY DETAIL	, CONTINUED	Page 1 of 1
SERVICE CATEGORY III. TAX SERVICES	officer of the Fund de auditor to provide the synergy in the form of	SCRIPTION t prohibited by the Rule, i termines that using the Fu se services creates signific fefficiency, minimized ty to maintain a desired le	f an • Tax plannin nd's • Tax controv eant • Tax compli	**
<ul><li>specified dollar lim</li><li>Specific approval is dollar limits for the</li></ul>	roval for the fund fisca	l year within a pre-approved Audit Committee	<ul> <li>COMMITTEE REPORTING POLI</li> <li>A summary of all such se fees (including compariso reported quarterly.</li> </ul>	

• Specific approval is needed to use the Fund's auditors for tax services not denoted as pre-approved, or to add a specific service subcategory as "pre-approved"

				200G=i4s8g&g@ztm@
PIONEER INVESTMENTS	Donnelley Financial	VDI-W10-PF-0642 24.08.20.0 LSW gaikt0ap	01-Oct-2024 17:56 EST	844673 ITEM2 8 5*
ANNUAL REPORT (FUND	S None	ICB		XHT ESS OC
				Page 1 of 1
	SECTIO	DN III - POLICY DETAI	L, CONTINUED	
SERVICE CATEGORY	SERVICE CATEGORY DE	SCRIPTION	SPECIFIC PRE-APPROVE	D SERVICE SUBCATEGORIES
IV. OTHER SERVICES		t prohibited by the Rule,		k Management support
A. SYNERGISTIC, UNIQUE QUALIFICATIONS	officer of the Fund det auditor to provide thes synergy in the form of disruption, the ability of confidentiality, or v	and regulatory compliance		
		alifications to provide the		
	, 0	superior value and results	for the	
<ul> <li>Fund.</li> <li><u>AUDIT COMMITTEE APPROVAL POLICY</u></li> <li>"One-time" pre-approval for the fund fiscal year within a specified dollar limit</li> <li>Specific approval is needed to exceed the pre-approved dollar limits for these services (see general Audit Committee approval policy below for details on obtaining specific approvals)</li> </ul>			<ul> <li><u>COMMITTEE REPORTING POLIC</u></li> <li>A summary of all such serv fees (including comparison reported quarterly.</li> </ul>	vices and related
"Synergistic" or "U	needed to use the Fund nique Qualifications" C oved to the left, or to ad as "pre-approved"	Other Services not		

# 200G=i4s8g&V2Trm+

				2004-1100941211111	
PIONEER INVESTMENTS	Donnelley Financial	VDI-W10-PF-0642 LSW gaikt0ap	01-Oct-2024 17:33 EST	844673 ITEM2 9	3*
<b>ANNUAL REPORT (FUNDS</b>	None	ICB		XHT ESS	0C
				Page 1 of	f 1
	SECTIO	ON III - POLICY DETAIL	, CONTINUED		

	SLETION III TOLICT DI	
SERVICE CATEGORY PROHIBITED SERVICES	SERVICE CATEGORY DESCRIPTION Services which result in the auditors losing independence status under the Rule	SPECIFIC PROHIBITED SERVICE SUBCATEGORIES 1. Bookkeeping or other services related to the accounting records or financial statements of the audit client*
		2. Financial information systems design and implementation*
		3. Appraisal or valuation services, fairness* opinions, or contribution-in-kind reports
		4. Actuarial services (i.e., setting actuarial reserves versus actuarial audit work)*
		5. Internal audit outsourcing services*
		6. Management functions or human resources
		7. Broker or dealer, investment advisor, or investment banking services
		8. Legal services and expert services unrelated to the audit
		9. Any other service that the Public Company Accounting Oversight Board determines, by regulation, is impermissible
the(*) services that	<u>POLICY</u> not to be performed with the exception of t may be permitted if they would not be predures at the audit client (as defined in	<ul> <li><u>AUDIT COMMITTEE REPORTING POLICY</u></li> <li>A summary of all services and related fees reported at each regularly scheduled Audit Committee meeting will serve as continual confirmation that has not provided</li> </ul>

subject to audit procedures at the audit client (as defined in rule 2-01(f)(4)) level the firm providing the service.

serve as continual confirmation that has not provided any restricted services.

				200G=i4s8h=jYyVmy	
PIONEER INVESTMENTS	Donnelley Financial	VDI-W10-PF-0521 24.08.20.0 LSW priyb0dc	04-Oct-2024 15:26 EST	844673 ITEM2 10	4*
<b>ANNUAL REPORT (FUNDS</b>	None	ICB		XHT ESS (	C
				Page 1 of 1	

#### GENERAL AUDIT COMMITTEE APPROVAL POLICY:

• For all projects, the officers of the Funds and the Fund's auditors will each make an assessment to determine that any proposed projects will not impair independence.

- Potential services will be classified into the four non-restricted service categories and the "Approval of Audit, Audit-Related, Tax and Other Services" Policy above will be applied. Any services outside the specific pre-approved service subcategories set forth above must be specifically approved by the Audit Committee.
- At least quarterly, the Audit Committee shall review a report summarizing the services by service category, including fees, provided by the Audit firm as set forth in the above policy.

(2) Disclose the percentage of services described in each of paragraphs (b) through (d) of this Item that were approved by the audit committee pursuant to paragraph (c)(7)(i)(C) of Rule 2-01 of Regulation S-X.

#### Non-Audit Services

Beginning with non-audit service contracts entered into on or after May 6, 2003, the effective date of the new SEC pre-approval rules, the Trust's audit committee is required to pre-approve services to affiliates defined by SEC rules to the extent that the services are determined to have a direct impact on the operations or financial reporting of the Trust. For the years ended July 31, 2024 and 2023, there were no services provided to an affiliate that required the Trust's audit committee pre-approval.

(f) If greater than 50 percent, disclose the percentage of hours expended on the principal accountants engagement to audit the registrant's financial statements for the most recent fiscal year that were attributed to work performed by persons other than the principal accountant's full-time, permanent employees.

#### N/A

(g) Disclose the aggregate non-audit fees billed by the registrants accountant for services rendered to the registrant, and rendered to the registrants investment adviser (not including any sub-adviser whose role is primarily portfolio management and is subcontracted with or overseen by another investment adviser), and any entity controlling, controlled by, or under common control with the adviser that provides ongoing services to the registrant for each of the last two fiscal years of the registrant.

The aggregate non-audit fees for the Trust were billed by Deloitte & Touche LLP for tax services of \$45,500 and \$45,403 by Ernst & Young LLP for during the fiscal years ended July 31, 2024 and 2023, respectively.

(h) Disclose whether the registrants audit committee of the Board of Trustees has considered whether the provision of non-audit services that were rendered to the registrants investment adviser (not including any subadviser whose role is primarily portfolio management and is subcontracted with or overseen by another investment adviser), and any entity controlling, controlled by, or under common control with the investment adviser that provides ongoing services to the registrant that were not pre-approved pursuant to paragraph (c)(7)(ii) of Rule 2-01 of Regulation S-X is compatible with maintaining the principal accountant's independence.

The Fund's audit committee of the Board of Trustees has considered whether the provision of non-audit services that were rendered to the Affiliates (as defined) that were not pre- approved pursuant to paragraph (c)(7)(ii) of Rule 2-01 of Regulation S-X is compatible with maintaining the principal accountant's independence.

				200G=i4s8g&0099m0	
PIONEER INVESTMENTS	Donnelley Financial	VDI-W10-PF-0642 LSW gaikt0ap	01-Oct-2024 16:50 EST	844673 ITEM2 11	3*
<b>ANNUAL REPORT (FUNDS</b>	None	ICB		XHT ESS	00

XHIESS 0 Page 1 of 1

(i) A registrant identified by the Commission pursuant to Section 104(i)(2)(A) of the Sarbanes-Oxley Act of 2002 (15 U.S.C. 7214(i)(2) (A)), as having retained, for the preparation of the audit report on its financial statements included in the Form NCSR, a registered public accounting firm that has a branch or office that is located in a foreign jurisdiction and that the Public Company Accounting Oversight Board has determined it is unable to inspect or investigate completely because of a position taken by an authority in the foreign jurisdiction must electronically submit to the Commission on a supplemental basis documentation that establishes that the registrant is not owned or controlled by a governmental entity in the foreign jurisdiction. The registrant must submit this documentation on or before the due date for this form. A registrant that is owned or controlled by a foreign governmental entity is not required to submit such documentation.

#### N/A

(j) A registrant that is a foreign issuer, as defined in 17 CFR 240.3b-4, identified by the Commission pursuant to Section 104(i)(2)(A) of the Sarbanes-Oxley Act of 2002 (15 U.S.C. 7214(i)(2)(A)), as having retained, for the preparation of the audit report on its financial statements included in the Form N-CSR, a registered public accounting firm that has a branch or office that is located in a foreign jurisdiction and that the Public Company Accounting Oversight Board has determined it is unable to inspect or investigate completely because of a position taken by an authority in the foreign jurisdiction, for each year in which the registrant is so identified, must provide the below disclosures. Also, any such identified foreign issuer that uses a variable-interest entity or any similar structure that results in additional foreign entities being consolidated in the financial statements of the registrant is required to provide the below disclosures for itself and its consolidated foreign operating entity or entities. A registrant must disclose:

(1) That, for the immediately preceding annual financial statement period, a registered public accounting firm that the PCAOB was unable to inspect or investigate completely, because of a position taken by an authority in the foreign jurisdiction, issued an audit report for the registrant;

N/A

(2) The percentage of shares of the registrant owned by governmental entities in the foreign jurisdiction in which the registrant is incorporated or otherwise organized;

N/A

(3) Whether governmental entities in the applicable foreign jurisdiction with respect to that registered public accounting firm have a controlling financial interest with respect to the registrant; N/A

(4) The name of each official of the Chinese Communist Party who is a member of the board of directors of the registrant or the operating entity with respect to the registrant;

N/A

(5) Whether the articles of incorporation of the registrant (or equivalent organizing document) contains any charter of the Chinese Communist Party, including the text of any such charter.

N/A

				200G=i4s8g%&%h=mo
PIONEER INVESTMENTS	Donnelley Financial	VDI-W10-PF-0642 LSW gaikt0ap	01-Oct-2024 16:50 EST	844673 ITEM2 12 2*
<b>ANNUAL REPORT (FUNDS</b>	None	ICB		XHT ESS OC
				Page 1 of 1

#### ITEM 5. AUDIT COMMITTEE OF LISTED REGISTRANTS

(a) If the registrant is a listed issuer as defined in Rule 10A-3 under the Exchange Act (17 CFR 240.10A-3), state whether or not the registrant has a separately-designated standing audit committee established in accordance with Section 3(a)(58)(A) of the Exchange Act (15 U.S.C. 78c(a)(58)(A)). If the registrant has such a committee, however designated, identify each committee member. If the entire board of directors is acting as the registrant's audit committee as specified in Section 3(a)(58)(B) of the Exchange Act (15 U.S.C. 78c(a)(58)(A)), so state.

N/A

(b) If applicable, provide the disclosure required by Rule 10A-3(d) under the Exchange Act (17 CFR 240.10A-3(d)) regarding an exemption from the listing standards for audit committees.

N/A

ITEM 6. SCHEDULE OF INVESTMENTS.

File Schedule of Investments in securities of unaffiliated issuers as of the close of the reporting period as set forth in 210.1212 of Regulation S-X [17 CFR 210.12-12], unless the schedule is included as part of the report to shareholders filed under Item 1 of this Form.

Included in Item 7

ITEM 7. FINANCIAL STATEMENTS AND FINANCIAL HIGHLIGHTS FOR OPEN-END MANAGEMENT INVESTMENT COMPANIES.

				200G=i4s8h	07DVnsY	
PIONEER INVESTMENTS	Donnelley Financial	VDI-W10-PF-0638 LSW PRABGOTV	01-Oct-2024 18:54 EST		844673 FIN1 1	1*
<b>ANNUAL REPORT (FUNDS</b>		ICB		imgaf89ddb81	HTE BIU	0C
					Page 1 of	f 24

# **Pioneer Securitized Income Fund**

Annual Report | July 31, 2024

A: SIFFX Y: SYFFX



visit us: www.amundi.com/us

## **Table of Contents**

Schedule of Investments	2
Financial Statements	15
Notes to Financial Statements	20
Report of Independent Registered Public Accounting Firm	36
Additional Information (unaudited)	38

				200G=i4s8h	07DVnsY	
PIONEER INVESTMENTS	Donnelley Financial	VDI-W10-PF-0638 2024.8.103 LSW PRABGOTV	01-Oct-2024 18:54 EST		844673 FIN1 1	1*
<b>ANNUAL REPORT (FUNDS</b>		ICB		imgaf89ddb81	hte biu	0C
					Page 2 o	f 24

Pioneer Securitized Income Fund | Annual Report | 7/31/24

Table of Contents

# Schedule of Investments | 7/31/24

Principal Amount	ount			
USD (\$)		Value		
	UNAFFILIATED ISSUERS — 108.6%			
	ASSET BACKED SECURITIES — 41.9% of Net			
	Assets			
259,535	ACM Auto Trust, Series 2024-1A, Class A, 7.71%, 1/21/31 (144A)	\$ 260,298		
360,000	Affirm Asset Securitization Trust, Series 2023-A, Class B, 7.18%, 1/18/28 (144A)	361,905		
561,462	Ally Bank Auto Credit-Linked Notes, Series 2024-A, Class G, 12.748%, 5/17/32 (144A)	567,840		
400,000	Amur Equipment Finance Receivables XIV LLC, Series 2024-2A, Class E, 8.88%, 10/20/32 (144A)	400,575		
550,000	Arivo Acceptance Auto Loan Receivables Trust, Series 2021-1A, Class D, 5.83%, 1/18/28 (144A)	538,067		
400,000	Arivo Acceptance Auto Loan Receivables Trust, Series 2022-1A, Class D, 7.38%, 9/17/29 (144A)	372,101		
200,000	Arivo Acceptance Auto Loan Receivables Trust, Series 2022-2A, Class C, 9.84%, 3/15/29 (144A)	194,060		
125,000	Auxilior Term Funding LLC, Series 2023-1A, Class D, 7.27%, 12/16/30 (144A)	129,040		
200,000	Auxilior Term Funding LLC, Series 2023-1A, Class E, 10.97%, 12/15/32 (144A)	204,247		
350,000	Avid Automobile Receivables Trust, Series 2021-1, Class F, 5.16%, 10/16/28 (144A)	334,567		
186,769(a)	Bayview Opportunity Master Fund VII LLC, Series 2024-EDU1, Class D, 8.097% (SOFR30A + 275 bps), 6/25/47 (144A)	188,772		
444,819	Bayview Opportunity Master Fund VII Trust, Series 2024-CAR1F, Class A, 6.971%, 7/29/32 (144A)	447,259		
235,000	BHG Securitization Trust, Series 2023-A, Class B, 6.35%, 4/17/36 (144A)	237,923		
150,000	BHG Securitization Trust, Series 2023-B, Class C, 8.15%, 12/17/36 (144A)	157,581		
250,000	BHG Securitization Trust, Series 2024-1CON, Class C, 6.86%, 4/17/35 (144A)	253,300		
402,011	Blackbird Capital II Aircraft Lease, Ltd., Series 2021-1A, Class B, 3.446%, 7/15/46 (144A)	359,639		
734,507	Carvana Auto Receivables Trust, Series 2022-N1, Class D, 4.13%, 12/11/28 (144A)	720,689		
200,000(b)	CFMT LLC, Series 2023-HB12, Class M3, 4.25%, 4/25/33 (144A)	181,327		
600,000(b)	CFMT LLC, Series 2024-HB13, Class M3, 3.00%, 5/25/34 (144A)	503,544		
44,673	Conn's Receivables Funding LLC, Series 2024-A, Class A, 7.05%, 1/16/29 (144A)	44,460		
200,000	Continental Finance Credit Card ABS Master Trust, Series 2022-A, Class C, 9.33%, 10/15/30 (144A)	205,466		

The accompanying notes are an integral part of these financial statements.

Pioneer Securitized Income Fund | Annual Report | 7/31/24

Table of Contents

Principal		
lmount ISD (\$)		Value
	ASSET BACKED SECURITIES — (continued)	
400,000	Crossroads Asset Trust, Series 2021-A, Class E, 5.48%, 1/20/28 (144A)	\$ 395,504
1,070,000	Exeter Automobile Receivables Trust, Series 2022-1A, Class E, 5.02%, 10/15/29 (144A)	1,024,425
200,000	Exeter Automobile Receivables Trust, Series 2022-5A, Class D, 7.40%, 2/15/29	205,196
1,105,000	Exeter Automobile Receivables Trust, Series 2022-6A, Class E, 11.61%, 6/17/30 (144A)	1,220,794
1,393,000	Exeter Automobile Receivables Trust, Series 2024-3A, Class E, 7.84%, 10/15/31 (144A)	1,406,626
1,480,000	Exeter Automobile Receivables Trust, Series 2024-4A, Class E, 7.65%, 2/17/32 (144A)	1,484,549
173,405(b)	FIGRE Trust, Series 2023-HE3, Class A, 6.436%, 11/25/53 (144A)	177,402
1,290,000(b)	FIGRE Trust, Series 2024-HE3, Class A, 5.937%, 7/25/54 (144A)	1,296,450
500,000	First Investors Auto Owner Trust, Series 2021-1A, Class F, 5.37%, 4/17/28 (144A)	484,790
175,000	GLS Auto Receivables Issuer Trust, Series 2023-1A, Class D, 7.01%, 1/16/29 (144A)	179,385
65,000	GLS Auto Receivables Issuer Trust, Series 2023-2A, Class D, 6.31%, 3/15/29 (144A)	65,834
350,000	GLS Auto Receivables Issuer Trust, Series 2023-4A, Class D, 7.18%, 8/15/29 (144A)	364,558
205,000	GLS Auto Receivables Issuer Trust, Series 2024-2A, Class D, 6.19%, 2/15/30 (144A)	209,400
1,170,000	GLS Auto Receivables Issuer Trust, Series 2024-2A, Class E, 7.98%, 5/15/31 (144A)	1,197,560
1,270,000	GLS Auto Select Receivables Trust, Series 2024-1A, Class D, 6.43%, 1/15/31 (144A)	1,300,501

3

PIONEER INVESTME	NTS Donnelley Financial VDI-W10-PF-0638 LSW PRABGOTV 01-Oct-2024 18:54 EST	844673 FIN1 1
<b>ANNUAL REPORT (FL</b>	ICB imgaf89dd	db81 HTE BIU O
		Page 3 of 24
250,000(a)	Golub Capital Partners Short Duration, Series 2022-1A, Class DR, 9.945% (3 Month Term SOFR - 460 bps), 7/25/33 (144A)	+ 249,041
294,667	Hilton Grand Vacations Trust, Series 2024-2A, Class D, 6.91%, 3/25/38 (144A)	299,610
200,000	HOA Funding LLC - HOA, Series 2021-1A, Class B, 7.432%, 8/20/51 (144A)	150,635
320,455	Home Partners of America Trust, Series 2019-1, Class E, 3.604%, 9/17/39 (144A)	298,376
232,501(a)	Huntington Bank Auto Credit-Linked Notes Series, Series 2024-1, Class C, 8.494% (SOFR30A + 3 bps), 5/20/32 (144A)	315 233,001
300,000(a)	ICG US CLO, Ltd., Series 2016-1A, Class DRR, 12.965% (3 Month Term SOFR + 770 bps), 4/29/3 (144A)	34 266,747

The accompanying notes are an integral part of these financial statements.

Pioneer Securitized Income Fund | Annual Report | 7/31/24

Table of Contents

## Schedule of Investments | 7/31/24 (continued)

Principal Amount

-			
ι	JSI	) (	\$)

D (\$)			Valu	le
		ASSET BACKED SECURITIES — (continued)		
	349,477(a)	JP Morgan Mortgage Trust, Series 2023-HE2, Class A1, 7.044% (SOFR30A + 170 bps), 3/25/54 (144A)	\$	352,371
	600,000	JPMorgan Chase Bank N.A CACLN, Series 2021-2, Class F, 4.393%, 12/26/28 (144A)	!	596,133
	565,000(a)	Kinetic Advantage Master Owner Trust, Series 2024-1A, Class A, 7.987% (SOFR30A + 265 bps), 11/15/27 (144A)	į	566,555
	400,000	Lendbuzz Securitization Trust, Series 2024-2A, Class B, 6.52%, 7/16/29 (144A)	4	407,907
	58,559	Libra Solutions LLC, Series 2022-2A, Class B, 8.85%, 10/15/34 (144A)		58,559
	250,000(a)	Madison Park Funding XLV, Ltd., Series 2020-45A, Class ER, 11.913% (3 Month Term SOFR + 661 bps), 7/15/34 (144A)	2	250,387
	380,000	Mercury Financial Credit Card Master Trust, Series 2024-2A, Class B, 7.43%, 7/20/29 (144A)	;	384,488
	500,000	Mission Lane Credit Card Master Trust, Series 2023-B, Class A, 7.69%, 11/15/28 (144A)	ļ	506,689
	35,602(a)	Newtek Small Business Loan Trust, Series 2018-1, Class A, 7.95% (PRIME - 55 bps), 2/25/44 (144A)		35,363
	125,672(a)	Newtek Small Business Loan Trust, Series 2019-1, Class B, 8.75% (PRIME + 25 bps), 12/25/44 (144A)		124,429
	414,723(a)	Newtek Small Business Loan Trust, Series 2022-1, Class A, 7.80% (PRIME - 70 bps), 10/25/49 (144A)	4	411,992
	210,000	NMEF Funding LLC, Series 2022-B, Class C, 8.54%, 6/15/29 (144A)	2	210,104
	150,000	NMEF Funding LLC, Series 2023-A, Class C, 8.04%, 6/17/30 (144A)		150,920
	250,000(a)	Ocean Trails CLO IX, Series 2020-9A, Class ER, 13.013% (3 Month Term SOFR + 771 bps), 10/15/34 (144A)	:	250,959
	200,000	Octane Receivables Trust, Series 2020-1A, Class D, 5.45%, 3/20/28 (144A)		199,822
	410,000	Octane Receivables Trust, Series 2022-2A, Class D, 7.70%, 2/20/30 (144A)	4	426,338
	310,000	Octane Receivables Trust, Series 2023-1A, Class D, 7.76%, 3/20/30 (144A)	:	324,645
	105,727	Oportun Funding XIV LLC, Series 2021-A, Class C, 3.44%, 3/8/28 (144A)		102,737
	201,425	Oxford Finance Funding LLC, Series 2022-1A, Class B, 4.096%, 2/15/30 (144A)		192,963
	95,418	Pagaya Al Debt Trust, Series 2023-1, Class A, 7.556%, 7/15/30 (144A)		95,731
	159,418	Pagaya Al Debt Trust, Series 2023-3, Class A, 7.60%, 12/16/30 (144A)		160,278
	96,900	Pagaya AI Debt Trust, Series 2023-5, Class A, 7.179%, 4/15/31 (144A)		97,076

The accompanying notes are an integral part of these financial statements.

Pioneer Securitized Income Fund | Annual Report | 7/31/24

Table of Contents

Principal

Amount USD (\$)			Va	lue
		ASSET BACKED SECURITIES — (continued)		
	400,000	Pawneee Equipment Receivables Series LLC, Series 2021-1, Class E, 5.21%, 5/15/28 (144A)	\$	387,644
	156,963	PEAR LLC, Series 2023-1, Class A, 7.42%, 7/15/35 (144A)		159,524
	250,000	Post Road Equipment Finance LLC, Series 2024-1A, Class E, 8.50%, 12/15/31 (144A)		243,206
	175,000	Prestige Auto Receivables Trust, Series 2022-1A, Class D, 8.08%, 8/15/28 (144A)		180,205
	180,000	Prestige Auto Receivables Trust, Series 2023-2A, Class D, 7.71%, 8/15/29 (144A)		187,349
	200,000	Progress Residential Trust, Series 2021-SFR8, Class G, 4.005%, 10/17/38 (144A)		181,625
	100,000	Progress Residential Trust, Series 2021-SFR9, Class F, 4.053%, 11/17/40 (144A)		89,883
	280,000	Purchasing Power Funding LLC, Series 2024-A, Class D, 7.26%, 8/15/28 (144A)		283,372
	300,000	Purchasing Power Funding LLC, Series 2024-A, Class E, 10.18%, 8/15/28 (144A)		304,803
45	0,000(b)+	RMF Buyout Issuance Trust, Series 2022-HB1, Class M5, 4.50%, 4/25/32 (144A)		45,000
3	66,983(b)	Saluda Grade Alternative Mortgage Trust, Series 2023-FIG4, Class A, 6.718%, 11/25/53 (144A)		375,433

5

			200G=14	Is8h07DVnsY
<b>PIONEER INVESTME</b>	NTS Donnelley Financial	VDI-W10-PF-0638 2024.8.103 LSW PRABG0TV	01-Oct-2024 18:54 EST	844673 FIN1 1 1*
<b>ANNUAL REPORT (FL</b>	JNDS	ICB	imgaf89ddb	<sup>81</sup> HTE BIU OC
				Page 4 of 24
650,000	Santander Bank Auto Credit	Linked Notes, Series 2022-A,	Class E, 12.662%, 5/15/32 (144A)	694,913
650,000	Santander Bank Auto Credit	Linked Notes, Series 2023-B,	Class E, 8.408%, 12/15/33 (144A)	655,314
810,000	Santander Bank Auto Credit	Linked Notes, Series 2024-A,	Class F, 10.171%, 6/15/32 (144A)	818,507
700,000	Santander Bank N.A SBCI	LN, Series 2021-1A, Class E, 6	.171%, 12/15/31 (144A)	696,317
100,000	Santander Drive Auto Receiv	vables Trust, Series 2024-1, Cl	ass C, 5.45%, 3/15/30	100,757
144,000	Santander Revolving Auto Lo	oan Trust, Series 2019-A, Clas	s D, 3.45%, 1/26/32 (144A)	142,508
560,000	SCF Equipment Leasing LLC	C, Series 2022-1A, Class E, 5.2	26%, 7/20/32 (144A)	539,682
230,000	SCF Equipment Leasing LLC	C, Series 2024-1A, Class D, 6.	58%, 6/21/33 (144A)	235,523
400,000(a)	STAR Trust, Series 2022-SF	R3, Class D, 7.879% (1 Month	Term SOFR + 255 bps), 5/17/39 (144A)	397,432
360,000	Stream Innovations Issuer T	rust, Series 2024-1A, Class B,	7.89%, 7/15/44 (144A)	366,548
250,000(a)	STWD, Ltd., Series 2021-SI	F1, Class D, 9.463% (3 Month	Term SOFR + 416 bps), 4/15/32 (144A)	249,233

The accompanying notes are an integral part of these financial statements.

#### Pioneer Securitized Income Fund | Annual Report | 7/31/24

Table of Contents

## Schedule of Investments | 7/31/24 (continued)

D (\$)		Val	ue
	ASSET BACKED SECURITIES — (continued)		
390,000	Trafigura Securitisation Finance Plc, Series 2024-1A, Class B, 7.29%, 11/15/27 (144A)	\$	395,555
500,000	Tricolor Auto Securitization Trust, Series 2021-1A, Class F, 5.08%, 5/15/28 (144A)		499,434
500,000	Tricolor Auto Securitization Trust, Series 2022-1A, Class F, 9.80%, 7/16/29 (144A)		491,513
240,000	Tricolor Auto Securitization Trust, Series 2024-2A, Class D, 7.61%, 8/15/28 (144A)		243,269
500,000	Veros Auto Receivables Trust, Series 2024-1, Class C, 7.57%, 12/15/28 (144A)		508,028
763,729(c)	Vista Point Securitization Trust, Series 2024-CES1, Class A1, 6.676%, 5/25/54 (144A)		772,321
488,960	Westgate Resorts LLC, Series 2024-1A, Class D, 9.26%, 1/20/38 (144A)		491,435
330,000	Westlake Automobile Receivables Trust, Series 2023-1A, Class D, 6.79%, 11/15/28 (144A)		336,934
175,000	Westlake Automobile Receivables Trust, Series 2023-2A, Class D, 7.01%, 11/15/28 (144A)		179,155
	TOTAL ASSET BACKED SECURITIES	\$36,	,331,912
	(Cost \$36,519,065)		
	COLLATERALIZED MORTGAGE		
	OBLIGATIONS—35.9% of Net Assets		
460,000(b)	A&D Mortgage Trust, Series 2023-NQM4, Class B1, 8.098%, 9/25/68 (144A)	\$	461,056
206,000(a)	Bellemeade Re, Ltd., Series 2021-3A, Class B1, 9.197% (SOFR30A + 385 bps), 9/25/31 (144A)		205,998
620,000	Bravo Residential Funding Trust, 7.379%, 6/1/64 (144A)		619,998
625,376(b)	Cascade Funding Mortgage Trust, Series 2018-RM2, Class D, 4.00%, 10/25/68 (144A)		556,089
610,000(b)	CFMT LLC, Series 2024-HB14, Class M3, 3.00%, 6/25/34 (144A)		515,313
660,000(b)	COLT Mortgage Loan Trust, Series 2024-4, Class B1, 7.883%, 7/25/69 (144A)		662,219
1,240,000(a)	Connecticut Avenue Securities Trust, Series 2020-R02, Class 2B1, 8.462% (SOFR30A + 311 bps), 1/25/40 (144A)	1,	,276,227
720,000(a)	Connecticut Avenue Securities Trust, Series 2021-R01, Class 1B2, 11.347% (SOFR30A + 600 bps), 10/25/41 (144A)		760,500
800,000(a)	Connecticut Avenue Securities Trust, Series 2021-R03, Class 1B2, 10.847% (SOFR30A + 550 bps), 12/25/41 (144A)		837,504
1,180,000(a)	Connecticut Avenue Securities Trust, Series 2022-R01, Class 1B2, 11.347% (SOFR30A + 600 bps), 12/25/41 (144A)	1,	,248,593

The accompanying notes are an integral part of these financial statements.

6 Pioneer Securitized Income Fund | Annual Report | 7/31/24

Table of Contents

Principal Amount			
USD (\$)		Va	alue
	COLLATERALIZED MORTGAGE OBLIGATIONS—(continued)		
500,000(a)	Connecticut Avenue Securities Trust, Series 2022-R05, Class 2B1, 9.847% (SOFR30A + 450 bps), 4/25/42 (144A)	\$	532,500
510,000(a)	Connecticut Avenue Securities Trust, Series 2024-R02, Class 1B1, 7.847% (SOFR30A + 250 bps), 2/25/44 (144A)		521,104
540,000(a)	Connecticut Avenue Securities Trust, Series 2024-R02, Class 1B2, 9.047% (SOFR30A + 370 bps), 2/25/44 (144A)		553,124
430,000(a)	Connecticut Avenue Securities Trust, Series 2024-R03, Class 2M2, 7.298% (SOFR30A + 195 bps), 3/25/44 (144A)		433,448

7

<b>IONEER INVESTMI</b>	INTS Donnelley Financial VDI-W10-PF-0638 LSW PRABGOTV 01-Oct-2024 18:54 EST	844673 FIN1 1
NNUAL REPORT (F		gaf89ddb81 HTE BIU C
· · ·		Page 5 of 2
1,825,000(a)	Connecticut Avenue Securities Trust, Series 2024-R04, Class 1B1, 7.547% (SOFR30A + 220 5/25/44 (144A)	bps), 1,840,683
1,000,000(a)	Connecticut Avenue Securities Trust, Series 2024-R04, Class 1M2, 6.997% (SOFR30A + 165 5/25/44 (144A)	bps), 1,003,988
220,000(a)	Connecticut Avenue Securities Trust, Series 2024-R05, Class 2B1, 7.336% (SOFR30A + 200 7/25/44 (144A)	bps), 220,034
250,000(a)	Connecticut Avenue Securities Trust, Series 2024-R05, Class 2M2, 7.036% (SOFR30A + 170 7/25/44 (144A)	bps), 250,313
290,000(a)	Eagle Re, Ltd., Series 2021-2, Class M2, 9.597% (SOFR30A + 425 bps), 4/25/34 (144A)	302,183
240,000(a)	Eagle Re, Ltd., Series 2023-1, Class M1B, 9.297% (SOFR30A + 395 bps), 9/26/33 (144A)	248,898
82,057(b)	FARM 21-1 Mortgage Trust, Series 2021-1, Class B, 3.242%, 7/25/51 (144A)	59,744
183,514(b)	Federal Home Loan Mortgage Corp. Seasoned Credit Risk Transfer Trust, Series 2018-1, Clas 4.75%, 5/25/57	ss M, 176,684
277,161(b)	Federal Home Loan Mortgage Corp. Seasoned Credit Risk Transfer Trust, Series 2019-1, Clas 4.75%, 7/25/58 (144A)	ss M, 263,997
290,000(b)	Federal Home Loan Mortgage Corp. Seasoned Credit Risk Transfer Trust, Series 2019-2, Clas 4.75%, 8/25/58 (144A)	ss M, 276,705
303,244(b)	Federal Home Loan Mortgage Corp. Seasoned Credit Risk Transfer Trust, Series 2019-3, Clas 4.75%, 10/25/58	ss M, 291,677
1,000,000(a)	Federal Home Loan Mortgage Corp. STACR REMIC Trust, Series 2020-HQA1, Class B2, 10.5 (SOFR30A + 521 bps), 1/25/50 (144A)	562% 1,082,331

The accompanying notes are an integral part of these financial statements.

Pioneer Securitized Income Fund | Annual Report | 7/31/24

Table of Contents

## Schedule of Investments | 7/31/24 (continued)

Principal Mount		
ISD (\$)		Value
	COLLATERALIZED MORTGAGE	
	OBLIGATIONS—(continued)	
650,000(a)	Federal Home Loan Mortgage Corp. STACR REMIC Trust, Series 2021-DNA1, Class B2, 10.097% (SOFR30A + 475 bps), 1/25/51 (144A)	\$ 700,173
720,000(a)	Federal Home Loan Mortgage Corp. STACR REMIC Trust, Series 2021-HQA1, Class B2, 10.347% (SOFR30A + 500 bps), 8/25/33 (144A)	780,722
260,000(a)	Federal Home Loan Mortgage Corp. STACR REMIC Trust, Series 2021-HQA2, Class B2, 10.797% (SOFR30A + 545 bps), 12/25/33 (144A)	290,813
480,000(a)	Federal Home Loan Mortgage Corp. STACR REMIC Trust, Series 2022-DNA1, Class M2, 7.847% (SOFR30A + 250 bps), 1/25/42 (144A)	489,841
500,000(a)	Federal Home Loan Mortgage Corp. STACR Trust, Series 2018-HQA2, Class B2, 16.462% (SOFR30A + 1,111 bps), 10/25/48 (144A)	632,105
434,000(a)	Federal Home Loan Mortgage Corp. STACR Trust, Series 2019-DNA3, Class B2, 13.612% (SOFR30A + 826 bps), 7/25/49 (144A)	497,446
350,000(a)	Federal Home Loan Mortgage Corp. STACR Trust, Series 2019-DNA4, Class B2, 11.712% (SOFR30A + 636 bps), 10/25/49 (144A)	387,953
550,000(a)	Federal Home Loan Mortgage Corp. STACR Trust, Series 2019-FTR3, Class B2, 10.25% (SOFR30A + 491 bps), 9/25/47 (144A)	586,039
580,000(a)	Federal Home Loan Mortgage Corp. STACR Trust, Series 2019-FTR4, Class B2, 10.462% (SOFR30A + 511 bps), 11/25/47 (144A)	622,344
790,000(a)	Federal National Mortgage Association Connecticut Avenue Securities, Series 2021-R02, Class 2B2, 11.547% (SOFR30A + 620 bps), 11/25/41 (144A)	833,450
5,989,297(b)(d)	Flagstar Mortgage Trust, Series 2021-4, Class AX1, 0.205%, 6/1/51 (144A)	67,181
110,000(b)	GCAT Trust, Series 2021-CM1, Class M1, 3.276%, 4/25/65 (144A)	93,432
175,000(a)	Home Re, Ltd., Series 2022-1, Class B1, 14.347% (SOFR30A + 900 bps), 10/25/34 (144A)	199,818
825,000(b)	HOMES Trust, Series 2024-NQM1, Class B1A, 7.352%, 7/25/69 (144A)	825,147
3,901,863(b)(d)	Hundred Acre Wood Trust, Series 2021-INV1, Class AX1, 0.23%, 7/25/51 (144A)	48,621
205,000(b)	Imperial Fund Mortgage Trust, Series 2021-NQM2, Class B2, 4.285%, 9/25/56 (144A)	154,019
7,692,934(b)(d)	JP Morgan Mortgage Trust, Series 2021-10, Class AX1, 0.117%, 12/25/51 (144A)	48,369

#### The accompanying notes are an integral part of these financial statements.

#### 8

Table of Contents

Pioneer Securitized Income Fund | Annual Report | 7/31/24

				200G=i4s8h	07DVnsY	
PIONEER INVESTMENTS	Donnelley Financial	VDI-W10-PF-0638 2024.8.103 LSW PRABG0TV	01-Oct-2024 18:54 EST		844673 FIN1 1	1*
<b>ANNUAL REPORT (FUNDS</b>		ICB		imgaf89ddb81	hte biu	0C

Principal Amount USD (\$) Page 6 of 24

9

Value

USD (\$)			Va	lue	
		COLLATERALIZED MORTGAGE OBLIGATIONS—(continued)			
	742,261(b)	JP Morgan Mortgage Trust, Series 2021-10, Class B4, 2.827%, 12/25/51 (144A)	\$	553,611	
6,5	46,428(b)(d)	JP Morgan Mortgage Trust, Series 2021-8, Class AX1, 0.118%, 12/25/51 (144A)		41,191	
	250,875(a)	JPMorgan Chase Bank N.A JPMWM, Series 2021-CL1, Class M3, 7.147% (SOFR30A + 180 bps), 3/25/51 (144A)		236,408	
	350,000(c)	LHOME Mortgage Trust, Series 2024-RTL1, Class A1, 7.017%, 1/25/29 (144A)		354,691	
	510,000(c)	LHOME Mortgage Trust, Series 2024-RTL2, Class A1, 7.128%, 3/25/29 (144A)		517,231	
	300,000(c)	MFA Trust, Series 2023-RTL2, Class A1, 8.498%, 11/25/28 (144A)		305,433	
	153,534(b)	New Residential Mortgage Loan Trust, Series 2017-4A, Class B4, 5.216%, 5/25/57 (144A)		141,009	
	150,000(a)	Oaktown Re VII, Ltd., Series 2021-2, Class B1, 9.747% (SOFR30A + 440 bps), 4/25/34 (144A)		153,642	
	260,000(a)	Radnor Re, Ltd., Series 2023-1, Class M1A, 8.047% (SOFR30A + 270 bps), 7/25/33 (144A)		263,241	
	300,000(a)	Radnor Re, Ltd., Series 2023-1, Class M1B, 9.697% (SOFR30A + 435 bps), 7/25/33 (144A)		313,277	
	375,000(c)	Saluda Grade Alternative Mortgage Trust, Series 2024-RTL4, Class A1, 7.50%, 2/25/30 (144A)		378,078	
	350,000(c)	Saluda Grade Alternative Mortgage Trust, Series 2024-RTL5, Class A1, 7.762%, 4/25/30 (144A)		354,331	
	600,000(a)	STACR Trust, Series 2018-HRP2, Class B2, 15.962% (SOFR30A + 1,061 bps), 2/25/47 (144A)		744,303	
	250,000(b)	Towd Point Mortgage Trust, Series 2022-SJ1, Class B1, 5.25%, 3/25/62 (144A)		228,692	
	200,000(a)	Triangle Re, Ltd., Series 2021-3, Class M2, 9.097% (SOFR30A + 375 bps), 2/25/34 (144A)		204,581	
	290,000(a)	Triangle Re, Ltd., Series 2023-1, Class M1B, 10.597% (SOFR30A + 525 bps), 11/25/33 (144A)		311,586	
	1,030,000(b)	Verus Securitization Trust, Series 2023-4, Class B1, 8.158%, 5/25/68 (144A)		1,033,908	
	440,000(b)	Verus Securitization Trust, Series 2023-5, Class B2, 8.107%, 6/25/68 (144A)		434,885	
	620,000(b)	Verus Securitization Trust, Series 2023-6, Class B1, 7.821%, 9/25/68 (144A)		625,668	
	686,000(b)	Verus Securitization Trust, Series 2024-3, Class B1, 8.028%, 4/25/69 (144A)		698,476	
	510,000(b)	Verus Securitization Trust, Series 2024-5, Class B1, 7.793%, 6/25/69 (144A)		517,656	

The accompanying notes are an integral part of these financial statements.

Table of Contents

## Pioneer Securitized Income Fund | Annual Report | 7/31/24

Schedule of Investments | 7/31/24 (continued)

Principal Amount USD (\$)

(Ψ)		va	liue
	COLLATERALIZED MORTGAGE OBLIGATIONS—(continued)		
100,000	Visio Trust, Series 2020-1R, Class M1, 2.926%, 11/25/55 (144A)	\$	91,467
170,000(b)	Vista Point Securitization Trust, Series 2020-2, Class M1, 3.401%, 4/25/65 (144A)		160,073
	TOTAL COLLATERALIZED MORTGAGE OBLIGATIONS (Cost \$30,725,333)	\$3 <sup>,</sup>	1,121,821
	COMMERCIAL MORTGAGE-BACKED SECURITIES—11.8% of Net Assets		
520,000(a)	AREIT, Ltd., Series 2024-CRE9, Class A, 7.021% (1 Month Term SOFR + 169 bps), 5/17/41 (144A)	\$	520,326
685,000(a)	BAMLL Commercial Mortgage Securities Trust, Series 2024-NASH, Class B, 8.079% (1 Month Term SOFR + 275 bps), 5/15/39 (144A)		679,894
660,000(a)(e)	BX Commercial Mortgage Trust, Series 2024-AIRC, Class A, 6.991% (1 Month Term SOFR + 169 bps), 8/15/39 (144A)		659,173
764,000(a)	BX Trust, Series 2021-ARIA, Class D, 7.339% (1 Month Term SOFR + 201 bps), 10/15/36 (144A)		749,207
500,000(b)	COMM Mortgage Trust, Series 2020-CBM, Class F, 3.633%, 2/10/37 (144A)		480,286
250,000(a)	Federal Home Loan Mortgage Corp. Multifamily Structured Credit Risk, Series 2021-MN1, Class B1, 13.097% (SOFR30A + 775 bps), 1/25/51 (144A)		271,536
250,000(a)	Federal Home Loan Mortgage Corp. Multifamily Structured Credit Risk, Series 2021-MN3, Class M2, 9.347% (SOFR30A + 400 bps), 11/25/51 (144A)		252,842
150,000(a)	HILT Commercial Mortgage Trust, Series 2024-ORL, Class D, 8.518% (1 Month Term SOFR + 319 bps), 5/15/37 (144A)		149,438
140,000(b)	HTL Commercial Mortgage Trust, Series 2024-T53, Class C, 7.088%, 5/10/39 (144A)		141,720
1,030,000(b)	HTL Commercial Mortgage Trust, Series 2024-T53, Class D, 8.198%, 5/10/39 (144A)		1,048,613
650,000	MCR Mortgage Trust, Series 2024-TWA, Class D, 7.402%, 6/12/39 (144A)		654,530
500,000	MCR Mortgage Trust, Series 2024-TWA, Class F, 10.382%, 6/12/39 (144A)		504,440
1,150,000(a)	MF1, Series 2024-FL15, Class A, 6.988% (1 Month Term SOFR + 169 bps), 8/18/41 (144A)		1,148,080
250,000(a)	MF1 Multifamily Housing Mortgage Loan Trust, Series 2021-FL5, Class D, 7.949% (1 Month Term SOFR + 261 bps), 7/15/36 (144A)		245,441

The accompanying notes are an integral part of these financial statements.

10 Pioneer Securitized Income Fund | Annual Report | 7/31/24

#### Table of Contents

Principal

(\$)		Valu	e
	COMMERCIAL MORTGAGE-BACKED		
	SECURITIES—(continued)		
301,268(a)	Multifamily Connecticut Avenue Securities Trust, Series 2019-01, Class M10, 8.712% (SOFR30A + 336 bps), 10/25/49 (144A)	\$ 3	801,730
488,904(a)	Multifamily Connecticut Avenue Securities Trust, Series 2020-01, Class M10, 9.212% (SOFR30A + 386 bps), 3/25/50 (144A)	4	91,466
500,000(b)	Natixis Commercial Mortgage Securities Trust, Series 2019-FAME, Class E, 4.398%, 8/15/36 (144A)	2	202,500
500,000(a)	Natixis Commercial Mortgage Securities Trust, Series 2019-MILE, Class E, 8.908% (1 Month Term SOFR + 358 bps), 7/15/36 (144A)	3	57,659
170,000(a)(e)	PFP, Ltd., Series 2024-11, Class A, 7.172% (1 Month Term SOFR + 183 bps), 9/17/39 (144A)	1	69,575
260,000(a)	Ready Capital Mortgage Financing LLC, Series 2021-FL6, Class AS, 6.664% (1 Month Term SOFR + 131 bps), 7/25/36 (144A)	2	255,396
210,000(a)	Ready Capital Mortgage Financing LLC, Series 2023-FL11, Class B, 8.882% (1 Month Term SOFR + 353 bps), 10/25/39 (144A)	2	210,249
174,000	SLG Office Trust, Series 2021-OVA, Class F, 2.851%, 7/15/41 (144A)	1	30,090
300,000(b)	THPT Mortgage Trust, Series 2023-THL, Class C, 8.534%, 12/10/34 (144A)	3	809,176
295,182(b)	Velocity Commercial Capital Loan Trust, Series 2020-1, Class M5, 4.29%, 2/25/50 (144A)	2	31,598
	TOTAL COMMERCIAL MORTGAGE-BACKED SECURITIES (Cost \$10,451,266)	\$10,1	64,965
	CORPORATE BONDS — 0.1% of Net Assets		
	Airlines — 0.1%		
65,050	British Airways 2020-1 Class B Pass Through Trust, 8.375%, 11/15/28 (144A)	\$	68,487
35,256	United Airlines 2020-1 Class B Pass Through Trust, 4.875%, 1/15/26		34,789
	Total Airlines	\$	103,27
	TOTAL CORPORATE BONDS		
	(Cost \$100,306)	\$	103,27
	U.S. GOVERNMENT AND AGENCY OBLIGATIONS — 18.9% of Net Assets		
200,000	Federal National Mortgage Association, 5.500%, 8/1/54 (TBA)	\$ 2	200,306
2,300,000	Federal National Mortgage Association, 6.000%, 8/1/54 (TBA)	0.0	32,615

The accompanying notes are an integral part of these financial statements.

Pioneer Securitized Income Fund | Annual Report | 7/31/24

11

#### Table of Contents

## Schedule of Investments | 7/31/24 (continued)

Principal Amount JSD (\$)		Value
	U.S. GOVERNMENT AND AGENCY OBLIGATIONS — (continued)	
4,250,000	Federal National Mortgage Association, 6.500%, 8/1/54 (TBA)	\$ 4,358,294
5,150,000(f)	U.S. Treasury Bills, 8/6/24	5,146,234
900,000(f)	U.S. Treasury Bills, 8/13/24	898,415
1,050,000(f)	U.S. Treasury Bills, 8/20/24	1,047,072
2,400,000(f)	U.S. Treasury Bills, 8/27/24	2,390,843
	TOTAL U.S. GOVERNMENT AND AGENCY OBLIGATIONS (Cost \$16,334,898)	\$16,373,779
	TOTAL INVESTMENTS IN UNAFFILIATED ISSUERS — 108.6% (Cost \$94,130,868)	\$94,095,753
	OTHER ASSETS AND LIABILITIES — (8.6)%	\$(7,418,848)
	NET ASSETS — 100.0%	\$86,676,905
	e Announced" Securities.	
	Points.	
	Federal Funds Rate.	
OFR Secur	ed Overnight Financing Rate.	

SOFR30A Secured Overnight Financing Rate 30 Day Average.

PIONEER INVESTMENTS	Donnelley Financial	VDI-W10-PF-0638 2024.8.103 LSWPRABGOTV	01-Oct-2024 18:54 EST		844673 FIN1 1	1*
<b>ANNUAL REPORT (FUNDS</b>		ICB		imgaf89ddb81	hte biu	0C
					Page 8 of	f 24

- (144A) The resale of such security is exempt from registration under Rule 144A of the Securities Act of 1933. Such securities may be resold normally to qualified institutional buyers. At July 31, 2024, the value of these securities amounted to \$76,912,871, or 88.7% of net assets.
   (a) Floating rate note. Coupon rate, reference index and spread shown at July 31, 2024.
   (b) The interest rate is subject to change periodically. The interest rate and/or reference index and spread shown at July 31, 2024.
- (c) Debt obligation initially issued at one coupon which converts to a higher coupon at a specific date. The rate shown is the rate at July 31, 2024.
- (d) Security represents the interest-only portion payments on a pool of underlying mortgages or mortgage-backed securities.
  - Securities purchased on a when-issued basis. Rates do not take effect until settlement date.
  - Security issued with a zero coupon. Income is recognized through accretion of discount.
- Security is valued using significant unobservable inputs (Level 3).

#### The accompanying notes are an integral part of these financial statements.

12	Pioneer Securitized Income Fund   Annual Report   7/31/24
Table of Conton	to

Table of Contents

(e) (f)

#### FUTURES CONTRACTS FIXED INCOME INDEX FUTURES CONTRACTS

Number of Contracts Long	Description	Expiration Date	Notional Amount	Market Value	Unrealized Appreciation
75	U.S. 2 Year Note (CBT)	9/30/24	\$15,300,150	\$15,402,539	\$102,389
60	U.S. 5 Year Note (CBT)	9/30/24	6,403,433	6,473,438	70,005
TOTAL FUTU	RES CONTRACTS		\$21,703,583	\$21,875,977	\$172,394

CBT Chicago Board of Trade.

Purchases and sales of securities (excluding short-term investments and all derivative contracts except for options purchased) for the year ended July 31, 2024, aggregated \$64,201,536 and \$10,403,302, respectively.

At July 31, 2024, the net unrealized depreciation on investments based on cost for federal tax purposes of \$94,130,868 was as follows:						
Aggregate gross unrealized appreciation for all investments in which there is an						
excess of value over tax cost	\$ 1,092,765					
Aggregate gross unrealized depreciation for all investments in which there is an						
excess of tax cost over value	(1,127,880)					
Net unrealized depreciation	\$ (35,115)					

The accompanying notes are an integral part of these financial statements.

Pioneer Securitized Income Fund | Annual Report | 7/31/24

13

#### Table of Contents

## Schedule of Investments | 7/31/24 (continued)

Various inputs are used in determining the value of the Fund's investments. These inputs are summarized in the three broad levels below. Level – unadjusted quoted prices in active markets for identical securities.

- 1
- Level other significant observable inputs (including quoted prices for similar securities, interest rates, prepayment speeds, credit risks, etc.). See Notes to Financial Statements — Note 1A.
- Level significant unobservable inputs (including the Adviser's own assumptions in determining fair value of investments). See Notes to Financial Statements Note 1A.

# PIONEER INVESTMENTS Donnelley Financial VDI-W10-PF-0638 LSW PRABGOTV 01-Oct-2024 18:54 EST 844673 FIN1 1 1\* ANNUAL REPORT (FUNDS ICB Imgaf89ddb81 HTE BIU 0C Page 9 of 24

	Level 1	Level 2	Level 3	Total
Asset Backed Securities	\$ —	\$36,286,912	\$45,000	\$36,331,912
Collateralized Mortgage Obligations	_	31,121,821	—	31,121,821
Commercial Mortgage-Backed Securities	_	10,164,965	_	10,164,965
Corporate Bonds	_	103,276	_	103,276
U.S. Government and Agency Obligations	—	16,373,779	—	16,373,779
Total Investments in Securities	\$ —	\$94,050,753	\$45,000	\$94,095,753
Other Financial Instruments				
Net unrealized appreciation on futures contracts	\$172,394	\$ —	\$ —	\$ 172,394
Total Other Financial Instruments	\$172,394	\$ —	\$ —	\$ 172,394

Transfers are calculated on the beginning of period values. During the year ended July 31, 2024, a security valued at \$50,063 was transferred from Level 2 to Level 3, due to valuing the security using unobservable inputs. There were no other transfers in or out of Level 3 during the period.

The accompanying notes are an integral part of these financial statements.

14	Pioneer Securitized Income Fund   Annual Report   7/31/24

#### Table of Contents

# Statement of Assets and Liabilities | 7/31/24 ASSETS:

A55E15:	
Investments in unaffiliated issuers, at value (cost \$94,130,868)	\$94,095,753
Cash	648,492
Futures collateral	568,447
Variation margin for futures contracts	20,399
Receivables —	
Fund shares sold	286,684
Interest	269,718
Due from the Adviser	2,288
Other assets	32,533
Total assets	\$95,924,314
LIABILITIES:	
Due to broker for futures	\$ 20,399
Payables —	
Investment securities purchased	8,859,028
Fund shares repurchased	198,462
Distributions	15,959
Trustees' fees	733
Management fees	6,424
Administrative expenses	1,048
Distribution fees	42
Accrued expenses	145,314
Total liabilities	\$ 9,247,409
NET ASSETS:	
Paid-in capital	\$87,130,283
Distributable earnings (loss)	(453,378)
Net assets	\$86,676,905
NET ASSET VALUE PER SHARE:	
No par value (unlimited number of shares authorized)	
Class A (based on \$1,220,615/128,426 shares)	\$ 9.50
Class Y (based on \$85,456,290/8,992,305 shares)	\$ 9.50

				200G=i4s8h	07DVnsY	
PIONEER INVESTMENTS	Donnelley Financial	VDI-W10-PF-0638 2024.8.103 LSW PRABG0TV	01-Oct-2024 18:54 EST		844673 FIN1 1	1*
<b>ANNUAL REPORT (FUNDS</b>		ICB		imgaf89ddb81	hte biu	0C
					Page 10	of 24

MAXIMUM OFFERING PRICE PER SHARE: Class A (based on \$9.50 net asset value per share/100%-4.50% maximum sales charge)

The accompanying notes are an integral part of these financial statements.

Pioneer Securitized Income Fund | Annual Report | 7/31/24

\$

9.95

15

## Statement of Operations FOR THE YEAR ENDED 7/31/24

#### INVESTMENT INCOME:

Table of Contents

INVESTMENT INCOME:		
Interest from unaffiliated issuers	\$2,962,957	
Total Investment Income		\$2,962,957
EXPENSES:		
Management fees	\$ 204,944	
Administrative expenses	22,447	
Transfer agent fees		
Class A	149	
Class Y	24,785	
Distribution fees		
Class A	5,464	
Shareholder communications expense	1,163	
Custodian fees	252	
Registration fees	62,448	
Professional fees	109,423	
Printing expense	15,223	
Officers' and Trustees' fees	8,479	
Insurance expense	570	
Miscellaneous	18,815	
Total expenses		\$ 474,162
Less fees waived and expenses reimbursed by the Adviser		(226,311)
Net expenses		\$ 247,851
Net investment income		\$2,715,106
REALIZED AND UNREALIZED GAIN (LOSS) ON INVESTMENTS:		
Net realized gain (loss) on:		
Investments in unaffiliated issuers	\$ 119,303	
Futures contracts	(300,054)	\$ (180,751)
Change in net unrealized appreciation (depreciation) on:		
Investments in unaffiliated issuers	\$1,521,490	
Futures contracts	342,708	\$1,864,198
Net realized and unrealized gain (loss) on investments		\$1,683,447
Net increase in net assets resulting from operations		\$4,398,553

				200G=i4s8h	07DVnsY	
PIONEER INVESTMENTS	Donnelley Financial	VDI-W10-PF-0638 2024.8.103 LSWPRABGOTV	01-Oct-2024 18:54 EST		844673 FIN1 1	1*
<b>ANNUAL REPORT (FUNDS</b>		ICB		imgaf89ddb81	hte biu	00
Table of Contents					Page 11	of 24

#### Table of Contents

# **Statement of Changes in Net Assets**

				ar Ided 31/24	Year Ended 7/31/23	
FROM OPERATIONS:						
Net investment income (loss)				\$ 2,715,106	\$	1,900,482
Net realized gain (loss) on investments				(180,751)		(521,958)
Change in net unrealized appreciation (	depreciation) on investments			1,864,198		(11,136)
Net increase in net assets resulting	from operations			\$ 4,398,553	\$	1,367,388
DISTRIBUTIONS TO SHAREHOLDERS	S:					
Class A (\$0.66 and \$0.78 per share, r	espectively)			\$ (158,696)	\$	(174,407)
Class Y (\$0.69 and \$0.81 per share, r	espectively)			(2,490,330)	(	2,103,313)
Total distributions to shareholders	3			\$ (2,649,026)	\$(	2,277,720)
FROM FUND SHARE TRANSACTIONS	8:					
Net proceeds from sales of shares				\$ 82,350,845	\$	3,189,419
Reinvestment of distributions				2,322,764		1,844,746
Cost of shares repurchased				(23,407,215)	(	6,921,356)
Net increase (decrease) in net asse	ts resulting from Fund share tra	nsactions		\$ 61,266,394	\$ (	1,887,191)
Net increase (decrease) in net as	sets			\$ 63,015,921	\$(	2,797,523)
NET ASSETS:						
Beginning of year				\$ 23,660,984	\$2	26,458,507
End of year				\$ 86,676,905	\$2	23,660,984
	Year Ended 7/31/24 Shares	Year Ended 7/31/24 Amount		Year Ended 7/31/23 Shares	Year Ended 7/31/23 Amount	
Class A						
Shares sold	71,848		\$ 667,232	2,560	\$	23,158
Reinvestment of distributions	14,198		131,443	17,642		160,249
Less shares repurchased	(190,989)		(1,791,065)	(2,128)		(19,031)
Net increase (decrease)	(104,943)		\$ (992,390)	18,074	\$	164,376
Class Y						
Shares sold	8,710,180		\$ 81,683,613	347,347	\$	3,166,261
Reinvestment of distributions	234,722		2,191,321	185,375		1,684,497
Less shares repurchased	(2,313,557)		(21,616,150)	(760,712)	(	6,902,325)
Net increase (decrease)	6,631,345		\$ 62,258,784	(227,990)	\$(	2,051,567)

The accompanying notes are an integral part of these financial statements.

Pioneer Securitized Income Fund   Annual Report   7/31/2								
able of Contents								
- inancial Highlights								
	Year	Year	Year					
	Ended 7/31/24	Ended 7/31/23	Ended 7/31/22	7/2/21 to 7/31/21*				
Class A								
Net asset value, beginning of period	\$ 9.12	\$ 9.43	\$10.11	\$10.12				
Increase (decrease) from investment operations:								
Net investment income (loss) (a)	\$ 0.67	\$ 0.66	\$ 0.45	\$ 0.04				
Net realized and unrealized gain (loss) on investments	0.37	(0.19)	(0.55)	(0.01)				
Net increase (decrease) from investment operations	\$ 1.04	\$ 0.47	\$ (0.10)	\$ 0.03				
Distributions to shareholders:								
Net investment income	\$(0.66)	\$(0.63)	\$(0.45)	\$(0.04)				
Net realized gain	_	(0.15)	(0.13)	_				
Total distributions	\$ (0.66)	\$ (0.78)	\$ (0.58)	\$ (0.04)				
Net increase (decrease) in net asset value	\$ 0.38	\$(0.31)	\$ (0.68)	\$ (0.01)				
Net asset value, end of period	\$ 9.50	\$ 9.12	\$ 9.43	\$10.11				
Total return (b)	11.88%	5.36%	(1.03)%	0.27%(c				
Ratio of net expenses to average net assets	0.90%	0.90%	0.88%	0.90%(d)				

					200G=i4s8h	07DVnsY	
PIONEER INVESTMENTS	Donnelley Financial	VDI-W10-PF-0638 2024.8.103 LSW PRABGOTV	01-Oct-20	24 18:54 EST		844673 FIN1 1	1*
<b>ANNUAL REPORT (FUNDS</b>		ICB			imgaf89ddb81	hte biu	0C
						Page 12	of 24
Ratio of net investment income (lo	ss) to average net asse	ets	7.22%	7.19%	4.58%	4.56%(d)	
Portfolio turnover rate			30%	38%	36%	59%(c)	
Net assets, end of period (in thous	ands)		\$1,221	\$2,127	\$2,031	\$2,029	
Ratios with no waiver of fees and a reduction for fees paid indirectly		s by the Adviser and no					
Total expenses to average net a	ssets		1.45%	1.87%	1.97%	5.42%(d)	
Net investment income (loss) to	average net assets		6.67%	6.22%	3.49%	0.04%(d)	

\* Class A commenced operations on July 2, 2021.

(a) The per-share data presented above is based on the average shares outstanding for the period presented.

(b) Assumes initial investment at net asset value at the beginning of each period, reinvestment of all distributions, the complete redemption of the investment at net

asset value at the end of each period and no sales charges. Total return would be reduced if sales charges were taken into account.

(c) Not annualized.(d) Annualized.

The accompanying notes are an integral part of these financial statements.

#### 18 Pioneer Securitized Income Fund | Annual Report | 7/31/24

Table of Contents

	Er	ear nded 31/24	E	ear nded 31/23		ar ded 31/22	Е	ear nded /31/21	 2/10/19 to /31/20*
Class Y									
Net asset value, beginning of period	\$	9.12	\$	9.44	\$	10.11	\$	8.67	\$ 10.00
Increase (decrease) from investment operations:									
Net investment income (loss) (a)	\$	0.68	\$	0.67	\$	0.48	\$	0.45	\$ 0.28
Net realized and unrealized gain (loss) on investments		0.39		(0.18)		(0.54)		1.60	(1.33)
Net increase (decrease) from investment operations	\$	1.07	\$	0.49	\$	(0.06)	\$	2.05	\$ (1.05)
Distributions to shareholders:									
Net investment income	\$	(0.69)	\$	(0.66)	\$	(0.48)	\$	(0.45)	\$ (0.28)
Net realized gain		_		(0.15)		(0.13)		(0.16)	—
Total distributions	\$	(0.69)	\$	(0.81)	\$	(0.61)	\$	(0.61)	\$ (0.28)
Net increase (decrease) in net asset value	\$	0.38	\$	(0.32)	\$	(0.67)	\$	1.44	\$ (1.33)
Net asset value, end of period	\$	9.50	\$	9.12	\$	9.44	\$	10.11	\$ 8.67
Total return (b)		12.16%		5.51%		(0.68)%		24.32%	(10.30)%(c)
Ratio of net expenses to average net assets		0.65%		0.65%		0.65%		0.96%	0.99%(d)
Ratio of net investment income (loss) to average net assets		7.29%		7.39%		4.88%		4.69%	5.06%(d)
Portfolio turnover rate		30%		38%		36%		59%	82%(c)
Net assets, end of period (in thousands)	\$8	35,456	\$2	21,534	\$2	4,428	\$	19,958	\$ 17,656
Ratios with no waiver of fees and assumption of expenses by the Adviser and no reduction for fees paid indirectly:									
Total expenses to average net assets		1.26%		1.64%		1.76%		2.50%	2.62%(d)
Net investment income (loss) to average net assets		6.68%		6.40%		3.77%		3.15%	3.43%(d)

\* Class Y commenced operations on December 10, 2019.

(a) The per-share data presented above is based on the average shares outstanding for the period presented.

(b) Assumes initial investment at net asset value at the beginning of each period, reinvestment of all distributions and the complete redemption of the investment at net asset value at the end of each period.

(c) Not annualized.

(d) Annualized.

				200G=i4s8h	17DVnsY	
PIONEER INVESTMENTS	Donnelley Financial	VDI-W10-PF-0638 LSW PRABGOTV	01-Oct-2024 18:54 EST		844673 FIN1 1	1*
ANNUAL REPORT (FUNDS	•	ICB		imgaf89ddb81	hte biu	0C
					Page 13	of 24

Pioneer Securitized Income Fund | Annual Report | 7/31/24 19

#### Table of Contents

## Notes to Financial Statements | 7/31/24

#### 1. Organization and Significant Accounting Policies

Pioneer Securitized Income Fund (the "Fund") is one of four portfolios comprising Pioneer Series Trust IV (the "Trust"), a Delaware statutory trust. The Fund is registered under the Investment Company Act of 1940, as amended (the "1940 Act") as a non-diversified, open-end management investment company. The Fund, which commenced operations on June 30, 2021, is the successor to Pioneer Securitized Income Fund, a closed-end interval fund (the "Predecessor Fund"). The Predecessor Fund transferred all of the net assets of common shares of the Predecessor Fund in exchange for Class Y shares of the Fund on June 30, 2021, in a one-to-one exchange ratio, pursuant to an agreement and plan of reorganization (the "Reorganization") approved by the Board of Trustees of the Fund and the Predecessor Fund and by the majority shareholder of the Predecessor Fund. Accordingly, the Reorganization, which was a tax-free event to shareholders, had no effect on the Fund's operations. As a result of the Reorganization, the Fund is the accounting successor of the Predecessor Fund, and as such, the financial statements, and financial highlights for Class Y shares, reflect the financial information of the Predecessor Fund through June 30, 2021. The investment objective of the Fund is total return.

The Fund offers four classes of shares designated as Class A, Class C, Class K and Class Y shares. As noted above, all of the net assets of common shares of the Predecessor Fund, which commenced operations on December 10, 2019, were transferred in exchange for Class Y shares of the Fund on June 30, 2021. Class A shares commenced operations on July 2, 2021. Class C and Class K shares had not commenced operations as of July 31, 2024. Each class of shares represents an interest in the same portfolio of investments of the Fund and has identical rights (based on relative net asset values) to assets and liquidation proceeds. Share classes can bear different rates of class-specific fees and expenses, such as transfer agent and distribution fees. Differences in class-specific fees and expenses will result in differences in net investment income and, therefore, the payment of different dividends from net investment income earned by each class. The Amended and Restated Declaration of Trust of the Trust gives the Board of Trustees the flexibility to specify either per-share voting or dollar-weighted voting when submitting matters for shareholder approval. Under per-share voting, each share of a class of the Fund is entitled to one vote. Under dollar-weighted voting, a shareholder's voting power is determined not by the number of shares owned, but by the dollar value of the shares on the record date. Each share class has exclusive voting rights

#### 20 Pioneer Securitized Income Fund | Annual Report | 7/31/24

Table of Contents

with respect to matters affecting only that class, including with respect to the distribution plan for that class. There is no distribution plan for Class K or Class Y shares.

Amundi Asset Management US, Inc., an indirect, wholly owned subsidiary of Amundi and Amundi's wholly owned subsidiary, Amundi USA, Inc., serves as the Fund's investment adviser (the "Adviser"). Amundi Distributor US, Inc., an affiliate of the Adviser, serves as the Fund's distributor (the "Distributor").

The Fund is required to comply with Rule 18f-4 under the 1940 Act, which governs the use of derivatives by registered investment companies. Rule 18f-4 permits funds to enter into derivatives transactions (as defined in Rule 18f-4) and certain other transactions notwithstanding the restrictions on the issuance of "senior securities" under Section 18 of the 1940 Act. In accordance with Rule 18f-4, the fund has established and maintains a comprehensive derivatives risk management program, has appointed a derivatives risk manager and complies with a relative or absolute limit on fund leverage risk calculated based on value-at-risk ("VaR").

The Fund is an investment company and follows investment company accounting and reporting guidance under U.S. Generally Accepted Accounting Principles ("U.S. GAAP"). U.S. GAAP requires the management of the Fund to make estimates and assumptions that affect the reported amounts of assets and liabilities, the disclosure of contingent assets and liabilities at the date of the financial statements, and the reported amounts of income, expenses and gain or loss on investments during the reporting period. Actual results could differ from those estimates.

The following is a summary of significant accounting policies followed by the Fund in the preparation of its financial statements:

				200G=i4s8h	07DVnsY	
PIONEER INVESTMENTS	Donnelley Financial	VDI-W10-PF-0638 2024.8.103 LSW PRABGOTV	01-Oct-2024 18:54 EST		844673 FIN1 1	1*
<b>ANNUAL REPORT (FUNDS</b>		ICB		imgaf89ddb81	hte biu	00
					Page 14	of 24

#### A. Security Valuation

The net asset value of the Fund is computed once daily, on each day the New York Stock Exchange ("NYSE") is open, as of the close of regular trading on the NYSE.

Fixed income securities are valued by using prices supplied by independent pricing services, which consider such factors as market prices, market events, quotations from one or more brokers, Treasury spreads, yields, maturities and ratings, or may use a pricing matrix or other fair value methods or techniques to provide an estimated value of the security or instrument. A pricing matrix is a means of valuing a debt security on the basis of current market prices for other debt securities,

#### Pioneer Securitized Income Fund | Annual Report | 7/31/24

21

#### Table of Contents

historical trading patterns in the market for fixed income securities and/or other factors. Non-U.S. debt securities that are listed on an exchange will be valued at the bid price obtained from an independent third party pricing service. When independent third party pricing services are unable to supply prices, or when prices or market quotations are considered to be unreliable, the value of that security may be determined using quotations from one or more broker-dealers.

Futures contracts are generally valued at the closing settlement price established by the exchange on which they are traded.

Securities or loan interests for which independent pricing services or broker-dealers are unable to supply prices or for which market prices and/or quotations are not readily available or are considered to be unreliable are valued by a fair valuation team comprised of certain personnel of the Adviser. The Adviser is designated as the valuation designee for the Fund pursuant to Rule 2a-5 under the 1940 Act. The Adviser's fair valuation team is responsible for monitoring developments that may impact fair valued securities.

Inputs used when applying fair value methods to value a security may include credit ratings, the financial condition of the company, current market conditions and comparable securities. The Fund may use fair value methods if it is determined that a significant event has occurred after the close of the exchange or market on which the security trades and prior to the determination of the Fund's net asset value. Examples of a significant event might include political or economic news, corporate restructurings, natural disasters, terrorist activity or trading halts. Thus, the valuation of the Fund's securities may differ significantly from exchange prices, and such differences could be material.

#### B. Investment Income and Transactions

Interest income, including interest on income-bearing cash accounts, is recorded on the accrual basis. Dividend and interest income are reported net of unrecoverable foreign taxes withheld at the applicable country rates and net of income accrued on defaulted securities.

Interest and dividend income payable by delivery of additional shares is reclassified as PIK (payment-in-kind) income upon receipt and is included in interest and dividend income, respectively.

Principal amounts of mortgage-backed securities are adjusted for monthly paydowns. Premiums and discounts related to certain mortgage-backed securities are amortized or accreted in proportion to the monthly paydowns. All discounts/premiums on purchase prices of

#### 22 Pioneer Securitized Income Fund | Annual Report | 7/31/24

#### Table of Contents

debt securities are accreted/amortized for financial reporting purposes over the life of the respective securities, and such accretion/amortization is included in interest income.

Security transactions are recorded as of trade date. Gains and losses on sales of investments are calculated on the identified cost method for both financial reporting and federal income tax purposes.

#### C. Federal Income Taxes

It is the Fund's policy to comply with the requirements of the Internal Revenue Code applicable to regulated investment companies and to distribute all of its net taxable income and net realized capital gains, if any, to its shareholders. Therefore, no provision for federal income taxes is required. As of July 31, 2024, the Fund did not accrue any interest or penalties with respect to uncertain tax positions, which, if applicable, would be recorded as an income tax expense on the Statement of Operations. Tax returns filed within the prior three years remain subject to examination by federal and state tax authorities.

The amount and character of income and capital gain distributions to shareholders are determined in accordance with federal income tax rules, which may differ from U.S. GAAP. Distributions in excess of net investment income or net realized gains are temporary over distributions for financial statement purposes resulting from differences in the recognition or classification of income or distributions for financial statement and tax purposes. Capital accounts within the financial statements are adjusted for permanent book/tax differences to reflect tax character, but are not adjusted for temporary differences.

At July 31, 2024, the Fund was permitted to carry forward indefinitely \$108,887 of short-term losses and \$361,273 of long-term losses.

The tax character of distributions paid during the years ended July 31, 2024 and July 31, 2023, was as follows:

23

Donnelley Financial	VDI-W10-PF-0638 LSW PRABG0TV 2024.8.103	01-Oct-2024 18:54 EST	844673 FIN1 1 1*
	ICB	imgaf89ddb	<sup>81</sup> HTE BIU OC
			Page 15 of 24
		\$2,649,026	\$1,849,272
		—	428,448
		\$2,649,026	\$2,277,720
	Donnelley Financial		Dominiency Financial         2024.8.103         LSWFRADBUTV         01-0ct-2024         10.34         EST           ICB         imgaf89ddb         imgaf89ddb

#### Pioneer Securitized Income Fund | Annual Report | 7/31/24

#### Table of Contents

The following shows the components of distributable earnings (losses) on a federal income tax basis at July 31, 2024:

	2024
Distributable earnings/(losses):	
Undistributed ordinary income	\$ 67,856
Capital loss carryforward	(470,160)
Other book/tax temporary differences	(15,959)
Net unrealized depreciation	(35,115)
Total	\$(453,378)

The difference between book-basis and tax-basis net unrealized depreciation is attributable to the mark to market of futures contracts.

During the year ended July 31, 2024, the Fund utilized \$199,511 of its capital loss carryover from the prior year.

#### D. Fund Shares

The Fund records sales and repurchases of its shares as of trade date. The Distributor did not earn underwriting commissions on the sale of Class A shares during the year ended July 31, 2024.

#### E. Class Allocations

Income, common expenses and realized and unrealized gains and losses are calculated at the Fund level and allocated daily to each class of shares based on its respective percentage of adjusted net assets at the beginning of the day.

Distribution fees are calculated based on the average daily net asset value attributable to Class A shares of the Fund (see Note 5). All expenses and fees paid to the Fund's transfer agent for its services are allocated among the classes of shares based on the number of accounts in each class and the ratable allocation of related out-of-pocket expenses (see Note 4).

Distributions to shareholders are recorded as of the ex-dividend date. Distributions paid by the Fund with respect to each class of shares are calculated in the same manner and at the same time, except that net investment income dividends to Class A and Class Y shares can reflect different transfer agent and distribution expense rates.

#### F. Risks

The value of securities held by the Fund may go up or down, sometimes rapidly or unpredictably, due to general market conditions, such as real or perceived adverse economic, political or regulatory conditions,

24 Pioneer Securitized Income Fund	Annual Report	7/31/24
------------------------------------	---------------	---------

				200G=i4s8h0	D7DVnsY	
PIONEER INVESTMENTS	Donnelley Financial	VDI-W10-PF-0638 2024.8.103 LSW PRABGOTV	01-Oct-2024 18:54 EST		844673 FIN1 1	1*
<b>ANNUAL REPORT (FUNDS</b>		ICB		imgaf89ddb81	hte biu	0C
					Page 16	of 24

recessions, the spread of infectious illness or other public health issues, inflation, changes in interest rates, armed conflict such as between Russia and Ukraine or in the Middle East, sanctions against Russia, other nations or individuals or companies and possible countermeasures, lack of liquidity in the bond markets or adverse investor sentiment. In the past several years, financial markets have experienced increased volatility, depressed valuations, decreased liquidity and heightened uncertainty. These conditions may continue, recur, worsen or spread. Inflation and interest rates have increased and may rise further. These circumstances could adversely affect the value and liquidity of the Fund's investments and negatively impact the Fund's performance.

The long-term impact of the COVID-19 pandemic and its subsequent variants on economies, markets, industries and individual issuers, are not known. Some sectors of the economy and individual issuers have experienced or may experience particularly large losses. Periods of extreme volatility in the financial markets, reduced liquidity of many instruments, increased government debt, inflation, and disruptions to supply chains, consumer demand and employee availability, may continue for some time. Following Russia's invasion of Ukraine, Russian securities lost all, or nearly all, their market value. Other securities or markets could be similarly affected by past or future political, geopolitical or other events or conditions.

Governments and central banks, including the U.S. Federal Reserve, have taken extraordinary and unprecedented actions to support local and global economies and the financial markets. These actions have resulted in significant expansion of public debt, including in the U.S. The consequences of high public debt, including its future impact on the economy and securities markets, may not be known for some time.

The U.S. and other countries are periodically involved in disputes over trade and other matters, which may result in tariffs, investment restrictions and adverse impacts on affected companies and securities. For example, the U.S. has imposed tariffs and other trade barriers on Chinese exports, has restricted sales of certain categories of goods to China, and has established barriers to investments in China. Trade disputes may adversely affect the economies of the U.S. and its trading partners, as well as companies directly or indirectly affected and financial markets generally. If the political climate between the U.S. and China does not improve or continues to deteriorate, if China were to attempt unification of Taiwan by force, or if other geopolitical conflicts develop or get worse, economies, markets and individual securities may be severely affected both regionally and globally, and the value of the Fund's assets may go down.

#### Pioneer Securitized Income Fund | Annual Report | 7/31/24

25

#### Table of Contents

At times, the Fund's investments may represent industries or industry sectors that are interrelated or have common risks, making the Fund more susceptible to any economic, political, or regulatory developments or other risks affecting those industries and sectors.

The market prices of the Fund's fixed income securities may fluctuate significantly when interest rates change. The value of your investment will generally go down when interest rates rise. A rise in rates tends to have a greater impact on the prices of longer term or duration securities. For example, if interest rates increase by 1%, the value of a Fund's portfolio with a portfolio duration of ten years would be expected to decrease by 10%, all other things being equal. In recent years interest rates and credit spreads in the U.S. have been at historic lows. The U.S. Federal Reserve has raised certain interest rates, and interest rates may continue to go up. A general rise in interest rates could adversely affect the price and liquidity of fixed income securities. The maturity of a security may be significantly longer than its effective duration. A security's maturity and other features may be more relevant than its effective duration in determining the security's sensitivity to other factors affecting the issuer or markets generally, such as changes in credit quality or in the yield premium that the market may establish for certain types of securities (sometimes called "credit spread"). In general, the longer its maturity the more a security may be susceptible to these factors. When the credit spread for a fixed income security goes up, or "widens", the value of the security will generally go down.

If an issuer or guarantor of a security held by the Fund or a counterparty to a financial contract with the Fund defaults on its obligation to pay principal and/or interest, has its credit rating downgraded or is perceived to be less creditworthy, or the credit quality or value of any underlying assets declines, the value of your investment will typically decline. Changes in actual or perceived creditworthiness may occur quickly. The Fund could be delayed or hindered in its enforcement of rights against an issuer, guarantor or counterparty.

The Fund's investments in foreign markets and countries with limited developing markets may subject the Fund to a greater degree of risk than investments in a developed market. These risks include disruptive political or economic conditions, military conflicts and sanctions, terrorism, sustained economic downturns, financial instability, less liquid trading markets, extreme price volatility, currency risks, reduction of government or central bank support, inadequate accounting standards, tariffs, tax disputes or other tax burdens, nationalization or expropriation of assets and the imposition of adverse governmental laws, arbitrary application of laws and regulations or lack of rule of law

Pioneer Securitized Income Fund | Annual Report | 7/31/24

				200G=i4s8h07D	DVnsY	
PIONEER INVESTMENTS	Donnelley Financial	VDI-W10-PF-0638 LSW PRABGOTV	01-Oct-2024 18:54 EST	ł	844673 FIN1 1	1*
<b>ANNUAL REPORT (FUNDS</b>		ICB		imgaf89ddb81	hte biu	0C
					Page 17 (	of 24

and investment and repatriation restrictions. Lack of information and less market regulation also may affect the value of these securities. Withholding and other non-U.S. taxes may decrease the Fund's return. Non-U.S. issuers may be located in parts of the world that have historically been prone to natural disasters. Investing in depositary receipts is subject to many of the same risks as investing directly in non-U.S. issuers. Depositary receipts may involve higher expenses and may trade at a discount (or premium) to the underlying security.

Russia launched a large-scale invasion of Ukraine on February 24, 2022. In response to the military action by Russia, various countries, including the U.S., the United Kingdom, and European Union issued broad-ranging economic sanctions against Russia and Belarus and certain companies and individuals. Since then, Russian securities lost all, or nearly all, their market value, and many other issuers, securities and markets have been adversely affected. The United States and other countries may impose sanctions on other countries, companies and individuals in light of Russia's military invasion. The extent and duration of the military action or future escalation of such hostilities, the extent and impact of existing and future sanctions, market disruptions and volatility, and the result of any diplomatic negotiations cannot be predicted. These and any related events could have a significant impact on the value and liquidity of certain Fund investments, on Fund performance and the value of an investment in the Fund, particularly with respect to securities and commodities, such as oil, natural gas and food commodities, as well as other sectors with exposure to Russian issuers or issuers in other countries affected by the invasion, and are likely to have collateral impacts on market sectors globally.

The Fund invests in below-investment-grade (high-yield) debt securities and preferred stocks. Some of these high-yield securities may be convertible into equity securities of the issuer. Debt securities rated below-investment-grade are commonly referred to as "junk bonds" and are considered speculative with respect to the issuer's capacity to pay interest and repay principal. These securities involve greater risk of loss, are subject to greater price volatility, and may be less liquid and more difficult to value, especially during periods of economic uncertainty or change, than higher rated debt securities.

Normally, the Fund invests at least 80% of its net assets in securitized asset instruments. The Fund invests in mortgage-related and asset-backed securities will be influenced by factors affecting the assets underlying such securities. As a result, during periods of declining asset value, difficult or frozen credit markets, swings in interest rates, or

#### Pioneer Securitized Income Fund | Annual Report | 7/31/24

27

#### Table of Contents

deteriorating economic conditions, mortgage-related and asset-backed securities may decline in value, face valuation difficulties, become more volatile and/or become illiquid. Mortgage-backed securities tend to be more sensitive to changes in interest rate than other types of debt securities. These securities are also subject to prepayment and extension risks. Some of these securities may receive little or no collateral protection from the underlying assets and are thus subject to the risk of default. The risk of such defaults is generally higher in the case of mortgage-backed investments offered by non-governmental issuers and those that include so-called "sub-prime" mortgages. The structure of some of these securities may be complex and there may be less available information than for other types of debt securities. Upon the occurrence of certain triggering events or defaults, the Fund may become the holder of underlying assets at a time when those assets may be difficult to sell or may be sold only at a loss.

The Fund may invest in credit risk transfer securities. Credit risk transfer securities are unguaranteed and unsecured debt securities issued by government sponsored enterprises and therefore are not directly linked to or backed by the underlying mortgage loans. As a result, in the event that a government sponsored enterprise fails to pay principal or interest on its credit risk transfer securities or goes through a bankruptcy, insolvency or similar proceeding, holders of such credit risk transfer securities have no direct recourse to the underlying mortgage loans and will generally receive recovery on par with other unsecured note holders in such a scenario. The risks associated with an investment in credit risk transfer securities are different than the risks associated with an investment in mortgage default or credit risk associated with the underlying mortgage loans is transferred to investors. As a result, investors in these securities could lose some or all of their investment in these securities if the underlying mortgage loans default.

The Fund's investments, payment obligations and financing terms may be based on floating rates, such as LIBOR (London Interbank Offered Rate) or SOFR (Secured Overnight Financing Rate). ICE Benchmark Administration, the administrator of LIBOR, has ceased publication of most LIBOR settings on a representative basis. Actions by regulators have resulted in the establishment of alternative reference rates to LIBOR in most major currencies. In the U.S., a common benchmark replacement is based on the SOFR published by the Federal Reserve Bank of New York, including certain spread adjustments and benchmark

Pioneer Securitized Income Fund | Annual Report | 7/31/24

Table of Contents

				200G=i4s8h0	D7DVnsY	
PIONEER INVESTMENTS	Donnelley Financial	VDI-W10-PF-0638 2024.8.103 LSW PRABGOTV	01-Oct-2024 18:54 EST		844673 FIN1 1	1*
<b>ANNUAL REPORT (FUNDS</b>		ICB		imgaf89ddb81	hte biu	0C
					Page 18	of 24

replacement conforming changes, although other benchmark replacements (without or without spread adjustments) may be used in certain transactions. The impact of the transition from LIBOR on the Fund's transactions and financial markets generally cannot yet be determined. The transition away from LIBOR may lead to increased volatility and illiquidity in markets for instruments that have relied on LIBOR and may adversely affect the Fund's performance.

With the increased use of technologies such as the Internet to conduct business, the Fund is susceptible to operational, information security and related risks. While the Fund's Adviser has established business continuity plans in the event of, and risk management systems to prevent, limit or mitigate, such cyber-attacks, there are inherent limitations in such plans and systems, including the possibility that certain risks have not been identified. Furthermore, the Fund cannot control the cybersecurity plans and systems put in place by service providers to the Fund such as the Fund's custodian and accounting agent, and the Fund's transfer agent. In addition, many beneficial owners of Fund shares hold them through accounts at broker-dealers, retirement platforms and other financial market participants over which neither the Fund nor the Adviser exercises control. Each of these may in turn rely on service providers to them, which are also subject to the risk of cyber-attacks. Cybersecurity failures or breaches at the Adviser or the Fund's service providers or intermediaries have the ability to calculate its net asset value, impediments to trading, the inability of Fund shareholders to effect share purchases, redemptions or exchanges or receive distributions, loss of or unauthorized access to private shareholder information and violations of applicable privacy and other laws, regulatory fines, penalties, reputational damage, or additional compliance costs. Such costs and losses may not be covered under any insurance. In addition, maintaining vigilance against cyber-attacks may involve substantial costs over time, and system enhancements may themselves be subject to cyber-attacks.

The Fund's prospectus contains unaudited information regarding the Fund's principal risks. Please refer to that document when considering the Fund's principal risks.

#### G. TBA Purchases and Sales Commitments

The Fund may enter into to-be-announced (TBA) purchases or sales commitments (collectively, TBA transactions), pursuant to which it agrees to purchase or sell, respectively, mortgage-backed securities for a

#### Pioneer Securitized Income Fund | Annual Report | 7/31/24

29

#### Table of Contents

fixed unit price, with payment and delivery at a scheduled future date beyond the customary settlement period for such securities. With TBA transactions, the particular securities to be received or delivered by the Fund are not identified at the trade date; however, the securities must meet specified terms, including issuer, rate, and mortgage term, and be within industry-accepted "good delivery" standards. The Fund may enter into TBA transactions with the intention of taking possession of or relinquishing the underlying securities, may elect to extend the settlement by "rolling" the transaction, and/or may use TBA transactions to gain or reduce interim exposure to underlying securities. Until settlement, the Fund maintains liquid assets sufficient to settle its commitment to purchase a TBA or, in the case of a sale commitment, the Fund maintains an entitlement to the security to be sold.

To mitigate counterparty risk, the Fund has entered into agreements with TBA counterparties that provide for collateral and the right to offset amounts due to or from those counterparties under specified conditions. Subject to minimum transfer amounts, collateral requirements are determined and transfers made based on the net aggregate unrealized gain or loss on all TBA commitments with a particular counterparty. At any time, the Fund's risk of loss from a particular counterparty related to its TBA commitments is the aggregate unrealized gain on appreciated TBAs in excess of unrealized loss on depreciated TBAs and collateral received, if any, from such counterparty. As of July 31, 2024, no collateral was pledged by the Fund. Collateral received from counterparties totaled \$0 for TBAs.

#### H. Futures Contracts

The Fund may enter into futures transactions in order to attempt to hedge against changes in interest rates, securities prices and currency exchange rates or to seek to increase total return. Futures contracts are types of derivatives.

All futures contracts entered into by the Fund are traded on a futures exchange. Upon entering into a futures contract, the Fund is required to deposit with a broker an amount of cash or securities equal to the minimum "initial margin" requirements of the associated futures exchange. The amount of cash deposited with the broker as collateral at July 31, 2024 is recorded as "Futures collateral" on the Statement of Assets and Liabilities.

Subsequent payments for futures contracts ("variation margin") are paid or received by the Fund, depending on the daily fluctuation in the value of the contracts, and are recorded by the Fund as unrealized appreciation or depreciation. Cash received from or paid to the broker related to

Pioneer Securitized Income Fund | Annual Report | 7/31/24

Table of Contents

				200G=i4s8h	07DVnsY	
PIONEER INVESTMENTS	Donnelley Financial	VDI-W10-PF-0638 LSW PRABGOTV	01-Oct-2024 18:54 EST		844673 FIN1 1	1*
<b>ANNUAL REPORT (FUNDS</b>		ICB		imgaf89ddb81	hte biu	0C
					Page 19	of 24

previous margin movement is held in a segregated account at the broker and is recorded as either "Due from broker for futures" or "Due to broker for futures" on the Statement of Assets and Liabilities. When the contract is closed, the Fund realizes a gain or loss equal to the difference between the opening and closing value of the contract as well as any fluctuation in foreign currency exchange rates where applicable. Futures contracts are subject to market risk, interest rate risk and currency exchange rate risk. Changes in value of the contracts may not directly correlate to the changes in value of the underlying securities. With futures, there is reduced counterparty credit risk to the Fund since futures are exchange-traded and the exchange's clearinghouse, as counterparty to all exchange-traded futures, guarantees the futures against default.

The average notional value of long position futures contracts during the year ended July 31, 2024 was \$10,906,158. Open futures contracts outstanding at July 31, 2024 are listed in the Schedule of Investments.

#### 2. Management Agreement

The Adviser manages the Fund's portfolio. Management fees payable under the Fund's Investment Management Agreement with the Adviser are calculated daily and paid monthly at the annual rate of 0.55% of the Fund's average daily net assets up to \$1 billion and 0.50% of the Fund's average daily net assets over \$1 billion. For the year ended July 31, 2024, the effective management fee (excluding waivers and/or assumption of expenses) was equivalent to 0.55% of the Fund's average daily net assets.

The Adviser has contractually agreed to limit ordinary operating expenses (ordinary operating expenses means all fund expenses other than taxes, brokerage commissions, acquired fund fees and expenses, and extraordinary expenses, such as litigation) to the extent required to reduce Fund expenses to 0.90% and 0.65% of the average daily net assets attributable to Class A and Class Y shares, respectively. These expense limitations are in effect through December 1, 2024. There can be no assurance that the Adviser will extend the expense limitations beyond the date referred to above. Fees waived and expenses reimbursed during the year ended July 31, 2024 are reflected in the Statement of Operations.

In addition, under the management and administration agreements, certain other services and costs, including accounting, regulatory reporting and insurance premiums, are paid by the Fund as administrative reimbursements. Reflected on the Statement of Assets and Liabilities is \$6,424 in management fees payable to the Adviser at July 31, 2024.

Pioneer Securitized Income Fund | Annual Report | 7/31/24

31

#### Table of Contents

#### 3. Compensation of Officers and Trustees

The Fund pays an annual fee to its Trustees. The Adviser reimburses the Fund for fees paid to the Interested Trustees. Except for the chief compliance officer, the Fund does not pay any salary or other compensation to its officers. The Fund pays a portion of the chief compliance officer's compensation for his services as the Fund's chief compliance officer. Amundi US pays the remaining portion of the chief compliance officer's compensation. For the year ended July 31, 2024, the Fund paid \$8,479 in Officers' and Trustees' compensation, which is reflected on the Statement of Operations as Officers' and Trustees' fees. At July 31, 2024, on its Statement of Assets and Liabilities, the Fund had a payable for Trustees' fees of \$733 and a payable for administrative expenses of \$1,048, which includes the payable for Officers' compensation.

#### 4. Transfer Agent

BNY Mellon Investment Servicing (US) Inc. serves as the transfer agent to the Fund at negotiated rates. Transfer agent fees and payables shown on the Statement of Operations and the Statement of Assets and Liabilities, respectively, include sub-transfer agent expenses incurred through the Fund's omnibus relationship contracts.

In addition, the Fund reimbursed the transfer agent for out-of-pocket expenses incurred by the transfer agent related to shareholder communications activities such as proxy and statement mailings, and outgoing phone calls. For the year ended July 31, 2024, such out-of-pocket expenses by class of shares were as follows: Shareholder Communications:

charenoider communications.	
Class A	\$ 159
Class Y	1,004
Total	\$1,163

#### 5. Distribution Plan

The Fund has adopted a distribution plan (the "Plan") pursuant to Rule 12b-1 under the 1940 Act with respect to its Class A shares. Pursuant to the Plan, the Fund pays the Distributor 0.25% of the average daily net assets attributable to Class A shares as compensation for personal services and/or account maintenance services or distribution services with regard to Class A shares. Reflected on the Statement of Assets and Liabilities is \$42 in distribution fees payable to the Distributor at July 31, 2024.

In addition, redemptions of each Class A shares may be subject to a contingent deferred sales charge ("CDSC"). A CDSC of 1.00% may be imposed on redemptions of certain net asset value purchases of Class A

#### 32 Pioneer Securitized Income Fund | Annual Report | 7/31/24

#### Table of Contents

shares within 12 months of purchase. Shares purchased as part of an exchange remain subject to any CDSC that applied to the original purchase of those shares. There is no CDSC for Class Y shares. Proceeds from the CDSCs are paid to the Distributor. For the year ended July 31, 2024, no CDSCs were paid to the Distributor.

				200G=i4s8h0	Ó7DVnsY	
PIONEER INVESTMENTS	Donnelley Financial	VDI-W10-PF-0638 LSW PRABGOTV	01-Oct-2024 18:54 EST		844673 FIN1 1	1*
<b>ANNUAL REPORT (FUNDS</b>		ICB		imgaf89ddb81	hte biu	0C
					Page 20	of 24

Effective January 31, 2024, the Fund, along with certain other funds in the Pioneer Family of Funds, participates in a committed, unsecured revolving line of credit ("credit facility"). Borrowings are used solely for temporary or emergency purposes. The Fund may borrow up to the lesser of the amount available under the credit facility or the limits set for borrowing by the Fund's prospectus and the 1940 Act. The Fund participates in a credit facility in the amount of \$250 million. Under such credit facility, depending on the type of loan, interest on borrowings is payable at the Secured Overnight Financing Rate ("SOFR") plus a credit spread. The Fund also pays both an upfront fee and an annual commitment fee to participate in the credit facility. The upfront fee in the amount of 0.05% of the total credit facility and the commitment fee in the amount of 0.20% of the daily unused portion of each lender's commitment is allocated among participating funds based on an allocation schedule set forth in the credit facility. For the year ended July 31, 2024, the Fund had no borrowings under the credit facility.

#### 7. Additional Disclosures about Derivative Instruments and Hedging Activities

The Fund's use of derivatives may enhance or mitigate the Fund's exposure to the following risks:

Interest rate risk relates to the fluctuations in the value of interest-bearing securities due to changes in the prevailing levels of market interest rates.

Credit risk relates to the ability of the issuer of a financial instrument to make further principal or interest payments on an obligation or commitment that it has to the Fund.

Foreign exchange rate risk relates to fluctuations in the value of an asset or liability due to changes in currency exchange rates.

Equity risk relates to the fluctuations in the value of financial instruments as a result of changes in market prices (other than those arising from interest rate risk or foreign exchange rate risk), whether caused by factors specific to an individual investment, its issuer, or all factors affecting all instruments traded in a market or market segment.

#### Pioneer Securitized Income Fund | Annual Report | 7/31/24

33

#### Table of Contents

Commodity risk relates to the risk that the value of a commodity or commodity index will fluctuate based on increases or decreases in the commodities market and factors specific to a particular industry or commodity.

The fair value of open derivative instruments (not considered to be hedging instruments for accounting disclosure purposes) by risk exposure at July 31, 2024, was as follows:

Statement of Assets and Liabilities	Interest Rate Risk	Credit Risk	Foreign Exchange Rate Risk	Equity Risk	Commodity Risk
Assets					
Net unrealized appreciation on futures contracts*	\$172,394	\$—	\$—	\$—	\$—
Total Value	\$172,394	\$—	\$—	\$—	\$—

\* Includes cumulative unrealized appreciation (depreciation) of futures contracts as reported in the Schedule of Investments. Only net variation margin is reported within the assets and/or liabilities on the Statement of Assets and Liabilities.

The effect of derivative instruments (not considered to be hedging instruments for accounting disclosure purposes) on the Statement of Operations by risk exposure at July 31, 2024 was as follows:

Statement of Operations	Interest Rate Risk	Credit Risk	Foreign Exchange Rate Risk	Equity Risk	Commodity Risk
Net Realized Gain (Loss) on					
Futures contracts	\$(300,054)	\$—	\$—	\$—	\$—
Total Value	\$(300,054)	\$—	\$—	\$—	\$—
Change in Net Unrealized Appreciation (Depreciation) on					
Futures contracts	\$ 342,708	\$—	\$—	\$—	\$—
Total Value	\$ 342,708	\$—	\$—	\$—	\$—

#### 8. Definitive Agreement

The Fund's Adviser is currently an indirect, wholly-owned subsidiary of Amundi. On July 9, 2024, Amundi announced that it had entered into a definitive agreement with Victory Capital Holdings, Inc. ("Victory Capital") to combine the Adviser with Victory Capital, and for Amundi to become a strategic shareholder of Victory Capital (the "Transaction"). Victory Capital is headquartered in San Antonio, Texas. The closing of the Transaction is subject to certain regulatory approvals and other conditions. There is no assurance that the Transaction will close.

The closing of the Transaction would cause the Fund's current investment advisory agreement with the Adviser to terminate. Under the terms of the Transaction, the Fund's Board of Trustees will be asked to approve a

#### 34 Pioneer Securitized Income Fund | Annual Report | 7/31/24

#### Table of Contents

reorganization of the Fund into a corresponding, newly established Victory Fund advised by Victory Capital Management Inc., an affiliate of Victory Capital. The proposed reorganization of the Fund would be sought in connection with the closing of the Transaction. If approved by the Board, the proposal to reorganize the Fund will be submitted to the shareholders of the Fund for their approval. There is no assurance that the Board or the shareholders of the Fund will approve the proposal to reorganize the Fund.

				200G=i4s8h	Ó7DVnsY	
PIONEER INVESTMENTS	Donnelley Financial	VDI-W10-PF-0638 LSW PRABGOTV	01-Oct-2024 18:54 EST		844673 FIN1 1	1*
<b>ANNUAL REPORT (FUNDS</b>		ICB		imgaf89ddb81	hte biu	0C

Page 21 of 24

35

Table of Contents

## Report of Independent Registered Public Accounting Firm

#### To the Board of Trustees of Pioneer Series Trust IV and the Shareholders of Pioneer Securitized Income Fund:

Pioneer Securitized Income Fund | Annual Report | 7/31/24

#### **Opinion on the Financial Statements and Financial Highlights**

We have audited the accompanying statement of assets and liabilities of Pioneer Securitized Income Fund (the "Fund") (one of the funds constituting Pioneer Series Trust IV), including the schedule of investments, as of July 31, 2024, the related statements of operations, changes in net assets, and the financial highlights for the year then ended and the related notes. The statements of changes in net assets for the year ended July 31, 2023 and the financial highlights for the years ended July 31, 2023, 2022, 2021, and the period from December 10, 2019 (commencement of operations) through July 31, 2020 were audited by other auditors. Those auditors expressed an unqualified opinion on those financial statements and financial highlights in their report dated September 29, 2023. In our opinion, the financial statements and financial highlights present fairly, in all material respects, the financial position of the Fund as of July 31, 2024 and the results of its operations, the changes in its net assets, and the financial highlights for the year then ended, in conformity with accounting principles generally accepted in the United States of America.

#### **Basis for Opinion**

These financial statements and financial highlights are the responsibility of the Fund's management. Our responsibility is to express an opinion on the Fund's financial statements and financial highlights based on our audits. We are a public accounting firm registered with the Public Company Accounting Oversight Board (United States) (PCAOB) and are required to be independent with respect to the Fund in accordance with the U.S. federal securities laws and the applicable rules and regulations of the Securities and Exchange Commission and the PCAOB.

We conducted our audits in accordance with the standards of the PCAOB. Those standards require that we plan and perform the audit to obtain reasonable assurance about whether the financial statements and financial highlights are free of material misstatement, whether due to error or fraud. The Fund is not required to have, nor were we engaged to perform, an audit of its internal control over financial reporting. As part of our audits we are required to obtain an understanding of internal control over financial reporting but not for the purpose of expressing an opinion on the

36 Pioneer Securitized Income Fund | Annual Report | 7/31/24

Table of Contents

			200G=i4s8h07DVnsY				
PIONEER INVESTMENTS	Donnelley Financial	VDI-W10-PF-0638 2024.8.103 LSW PRABGOTV	01-Oct-2024 18:54 EST		844673 FIN1 1	1*	
<b>ANNUAL REPORT (FUNDS</b>		ICB		imgaf89ddb81	hte biu	0C	
					Page 22	of 24	

Our audits included performing procedures to assess the risks of material misstatement of the financial statements and financial highlights, whether due to error or fraud, and performing procedures that respond to those risks. Such procedures included examining, on a test basis, evidence regarding the amounts and disclosures in the financial statements and financial highlights. Our audits also included evaluating the accounting principles used and significant estimates made by management, as well as evaluating the overall presentation of the financial statements and financial highlights. Our procedures included confirmation of securities owned as of July 31, 2024, by correspondence with the custodian and brokers; when replies were not received from brokers, we performed other auditing procedures. We believe that our audits provide a reasonable basis for our opinion.

DELOITTE & TOUCHE LLP Boston, Massachusetts September 27, 2024

We have served as the auditor of one or more of the Pioneer investment companies since 2024.

Pioneer Securitized Income Fund | Annual Report | 7/31/24

37

Table of Contents

#### Additional Information (unaudited)

On March 25, 2024, Ernst & Young LLP (the "Prior Auditor") resigned as the independent registered public accounting firm of the Fund due to the independence considerations resulting from a change of the independent registered public accounting firm of a related party. The Prior Auditor's reports on the financial statements of the Fund for the past two fiscal years, the years ended July 31, 2023 and July 31, 2022, did not contain an adverse opinion or disclaimer of opinion, and were not qualified or modified as to uncertainty, audit scope or accounting principles.

During the last two fiscal year-ends and the subsequent interim period through March 25, 2024, there were no (1) disagreements with the Prior Auditor on any matter of accounting principles or practices, financial statement disclosure, or auditing scope or procedure, which disagreements, if not resolved to the Prior Auditor's satisfaction, would have caused it to make reference to that matter in connection with its reports on the Fund's financial statements for such periods; or (2) "reportable events" related to the Fund, as that term is defined in Item 304 (a)(1)(v) of Regulation S-K under the Securities Exchange Act of 1934.

On March 25, 2024, the Audit Committee of the Board approved, and on March 25, 2024, the Board approved, Deloitte & Touche LLP as the independent registered accounting firm of the Fund for fiscal periods ending after March 25, 2024.

Qualified interest income is exempt from nonresident alien (NRA) tax withholding. The percentage of the Fund's ordinary income distributions derived from qualified interest income was 88.40%.

			200G=i4s8h07DVnsY			
PIONEER INVESTMENTS	Donnelley Financial	VDI-W10-PF-0638 LSW PRABGOTV	01-Oct-2024 18:54 EST		844673 FIN1 1	1*
<b>ANNUAL REPORT (FUNDS</b>		ICB		imgaf89ddb81	hte biu	0C
					Page 23	of 24

38 Pioneer Securitized Income Fund | Annual Report | 7/31/24

Table of Contents

## How to Contact Amundi

We are pleased to offer a variety of convenient ways for you to contact us for assistance or information.

#### Call us for:

Account Information, including existing accounts, new accounts, prospectuses, applications and service forms 1-800-225-6292

FactFone<sup>SM</sup> for automated fund yields, prices, account information and transactions 1-800-225-4321

#### **Retirement plans information**

# Write to us:

Amundi P.O. Box 534427 Pittsburgh, PA 15253-4427

Our toll-free fax

Our internet e-mail address

Visit our web site: www.amundi.com/us

This report must be preceded or accompanied by a prospectus.

The Fund files a complete schedule of portfolio holdings with the Securities and Exchange Commission for the first and third quarters of each fiscal year as an exhibit to its reports on Form N-PORT. Shareholders may view the filed Form N-PORT by visiting the Commission's web site at https://www.sec.gov.

Table of Contents



Amundi Asset Management US, Inc. 60 State Street Boston, MA 02109 www.amundi.com/us 1-800-622-0176

1-800-225-4240

us.askamundi@amundi.com (for general questions about Amundi only)

				200G=i4s8h	07DVnsY	
PIONEER INVESTMENTS	Donnelley Financial	VDI-W10-PF-0638 2024.8.103 LSW PRABG0TV	01-Oct-2024 18:54 EST		844673 FIN1 1	1*
<b>ANNUAL REPORT (FUNDS</b>		ICB		imgaf89ddb81	hte biu	0C
					Page 24	of 24

Securities offered through Amundi Distributor US, Inc. 60 State Street, Boston, MA 02109 Underwriter of Pioneer Mutual Funds, Member SIPC © 2024 Amundi Asset Management US, Inc. 32216-04-0924

				200G=i4s8h	07h7msl	
PIONEER INVESTMENTS	Donnelley Financial	VDI-W10-PF-0638 2024.8.103 LSW PRABG0TV	01-Oct-2024 18:55 EST		844673 FIN2 1	1*
<b>ANNUAL REPORT (FUNDS</b>		ICB		img475ee2dc1	HTE BIU	00
					Page 1 o	of 48

## **Pioneer Multi-Asset Income Fund**

## Annual Report | July 31, 2024

A: PMAIX C: PMACX K: PMFKX

R: PMFRX

Y: PMFYX



visit us: www.amundi.com/us

Schedule of Investments	2
Financial Statements	42
Notes to Financial Statements	51
Report of Independent Registered Public Accounting Firm	74
Additional Information (unaudited)	76

				200G=i4s8h	07h7msi	
PIONEER INVESTMENTS	Donnelley Financial	VDI-W10-PF-0638 2024.8.103 LSW PRABG0TV	01-Oct-2024 18:55 EST		844673 FIN2 1	1*
<b>ANNUAL REPORT (FUNDS</b>		ICB		img475ee2dc1	hte biu	0C
					Page 2 o	of 48

Pioneer Multi-Asset Income Fund | Annual Report | 7/31/24

Table of Contents

## Schedule of Investments | 7/31/24

Principal
Amount

USD (\$)			Valu	le	
		UNAFFILIATED ISSUERS — 98.6% SENIOR SECURED FLOATING RATE LOAN INTERESTS — 0.3% of Net Assets*(a)			
	955,814	Advanced Materials — 0.0%† Groupe Solmax, Inc., Initial Term Loan, 10.21% (Term SOFR + 475 bps), 5/29/28	\$	933	3,796
		Total Advanced Materials		\$	933,796
		Advertising Sales — 0.0%†			
	498,439	Clear Channel Outdoor Holdings, Inc., 2024 Refinancing Term Loan, 9.458% (Term SOFR $+$ 400 bps), 8/21/28	\$	500	0,931
		Total Advertising Sales		\$	500,931
		Auto Parts & Equipment — 0.0%†			
	967,500	First Brands Group LLC, First Lien 2021 Term Loan, 10.514% (Term SOFR + 500 bps), 3/30/27	\$	962	2,738
		Total Auto Parts & Equipment		\$	962,738
		Building-Maintenance & Service — 0.0%†	-		
	486,250	ArchKey Holdings, Inc., First Lien Initial Term Loan, 10.708% (Term SOFR + 525 bps), 6/29/28	\$	488	8,985
		Total Building-Maintenance & Service		\$	488,985
		Casino Services — 0.0%†	-		
	14,138	Lucky Bucks LLC, Priority First Out Exit Term Loan, 12.982% (Term SOFR + 750 bps), 10/2/28	\$	13	3,007
	28,360	Lucky Bucks LLC, Priority Second Out Term Loan, 12.982% (Term SOFR + 750 bps), 10/2/29		23	3,114
		Total Casino Services		\$	36,12 <sup>-</sup>
		Chemicals-Specialty — 0.0%†			
	432,515	Mativ Holdings, Inc., Term B Loan, 9.208% (Term SOFR + 375 bps), 4/20/28	\$	433	3,056
		Total Chemicals-Specialty		\$	433,056
		Diagnostic Equipment — 0.0%†			
	485,000	Curia Global, Inc., First Lien 2021 Term Loan, 9.194% (Term SOFR + 375 bps), 8/30/26	\$	460	0,880
		Total Diagnostic Equipment		\$	460,880

The accompanying notes are an integral part of these financial statements.

2

Pioneer Multi-Asset Income Fund | Annual Report | 7/31/24

Table of Contents

Principal . Amount USD (\$)

	lley Financial VDI-W10-PF-0638 LSW PRABGOTV 01-Oct-2024 18:55 EST	i 4s8h	07h7ms1 844673 FIN2 1 1*
ANNUAL REPORT (FUNDS	ICB img475e	e2dc1	HTE BIU OC
			Page 3 of 48
822,274	U.S. Renal Care, Inc., Closing Date Term Loan, 10.458% (Term SOFR + 500 bps), 6/20/28	\$	709,725
	Total Dialysis Centers		\$ 709,725
1,932,989	<b>Distribution &amp; Wholesale — 0.1%</b> Patriot Container Corp. (aka Wastequip), First Lien Closing Date Term Loan, 9.194% (Term SOFR + 375 bps), 3/20/25	\$	1,885,873
	Total Distribution & Wholesale		\$ 1,885,873
358,380	Electric-Generation — 0.0%† Eastern Power LLC (Eastern Covert Midco LLC), Term Loan, 10.593% (Term	\$	358,977
	SOFR + 525 bps), 4/3/28 Total Electric-Generation		\$ 358,977
1,529,509	Investment Management & Advisory Services — 0.1% Russell Investments US Institutional Holdco, Inc., 2027 Term Loan, 10.252% (Term SOFR + 500 bps), 5/30/27	\$	1,362,537
	Total Investment Management & Advisory Services		\$ 1,362,537
1,218,750	Medical-Biomedical & Generation — 0.1% ANI Pharmaceuticals, Inc., Initial Term Loan, 11.458% (Term SOFR + 600 bps), 11/19/27	\$	1,221,417
	Total Medical-Biomedical & Generation		\$ 1,221,417
486,250	Protection-Safety — 0.0%† APX Group, Inc., Initial Term Loan, 8.296% (Term SOFR + 275 bps), 7/10/28	\$	487,769
	Total Protection-Safety		\$ 487,769
437,500	Retail — 0.0%† Torrid LLC, Closing Date Term Loan, 10.946% (Term SOFR + 550 bps), 6/14/28	\$	408,516
	Total Retail		\$ 408,516
	TOTAL SENIOR SECURED FLOATING RATE LOAN INTERESTS (Cost \$10,505,791)	\$	10,251,321

···· · · · · · · · · · · · · · · · · ·		
	Pioneer Multi-Asset Income Fund   Annual Report   7/31/24	3
Table of Contents		
Schedule of Investments   7/31/24 (co	ontinued)	

Shares		Value
	COMMON STOCKS — 45.7% of Net	
	Assets	
	Aerospace & Defense — 0.8%	
736,329	Hensoldt AG	\$ 27,285,584
	Total Aerospace & Defense	\$ 27,285,584
	Air Freight & Logistics — 0.3%	
337,254	Cia de Distribucion Integral Logista Holdings S.A.	\$ 9,971,613
	Total Air Freight & Logistics	\$ 9,971,613
	Automobile Components — 0.3%	
255,600	Bridgestone Corp.	\$ 10,552,959
	Total Automobile Components	\$ 10,552,959
	Automobiles — 1.1%	
17,513	Hyundai Motor Co.	\$ 3,167,414
38,054	Kia Corp.	3,098,495
1,595,000	Subaru Corp.	31,797,787
	Total Automobiles	\$ 38,063,696
	Banks — 10.8%	
5,094,458	ABN AMRO Bank NV (C.V.A.) (144A)	\$ 88,849,685
266,732	Bank of America Corp.	10,751,967
1,581,160	Bank of Ireland Group Plc	17,924,929
126,810	Citigroup, Inc.	8,227,433
176,656	Danske Bank A/S	5,405,693
172,354	DNB Bank ASA	3,562,208
1,142,789	FinecoBank Banca Fineco S.p.A.	19,417,499
984,822	Hana Financial Group, Inc.	46,281,448

# 2006=:4s8h07h7ms1

		200G=14s8h0/h/ms1	
PIONEER INVESTMENTS	Donnelley Financial VDI-W10-PF-0638 LSW PRABGOTV	01-Oct-2024 18:55 EST 844673 FIN2 1	1*
ANNUAL REPORT (FUNDS	ICB	img475ee2dc1 HTE BIU	00
		Page 4 of	48
4,942,18	5 Intesa Sanpaolo S.p.A.	20,060,223	
1,202,61	1 KB Financial Group, Inc.	76,781,919	
114,28	9 KeyCorp.	1,843,482	
88,77	6 Komercni Banka AS	3,069,048	
1,049,31	5 Regions Financial Corp.	23,473,176	
3,086,86	1 Standard Chartered Plc	30,444,906	
867,22	6 UniCredit S.p.A.	35,622,868	
	Total Banks	\$ 391,716,484	_
	Broadline Retail — 0.3%		_
1,106,70	0 Alibaba Group Holding, Ltd.	\$ 10,949,642	
	Total Broadline Retail	\$ 10,949,642	_
	Capital Markets — 1.6%		_
122,58	7 Brightsphere Investment Group, Inc.	\$ 3,210,553	
654,70	0 State Street Corp.	55,629,859	
	Total Capital Markets	\$ 58,840,412	-

#### The accompanying notes are an integral part of these financial statements.

### 4 Pioneer Multi-Asset Income Fund | Annual Report | 7/31/24

nares		Value
	Chemicals — 0.8%	
1,552,813	Chevron Lubricants Lanka Plc	\$ 619,842
286,285	LyondellBasell Industries NV, Class A	28,473,906
	Total Chemicals	\$ 29,093,748
	Construction & Engineering — 0.0%†	
4,081(b)	LB New Holdco	\$ 16,324
	Total Construction & Engineering	\$ 16,324
	Construction Materials — 0.8%	
346,491	CRH Plc	\$ 29,694,279
	Total Construction Materials	\$ 29,694,279
	Consumer Staples Distribution & Retail —	
105 000 #		¢
195,032+#		\$ —
48,325(b)+#	X5 Retail Group NV (G.D.R.)	
	Total Consumer Staples Distribution & Retail	\$
	Containers & Packaging — 0.1%	
77,750	International Paper Co.	\$ 3,613,820
	Total Containers & Packaging	\$ 3,613,820
	Diversified Telecommunication Services — 0.9%	
1,231,810	Deutsche Telekom AG	\$ 32,221,664
	Total Diversified Telecommunication Services	\$ 32,221,664
	Electric Utilities — 2.5%	
238,796	American Electric Power Co., Inc.	\$ 23,430,664
846,684	Eversource Energy	54,958,258
297,785	FirstEnergy Corp.	12,480,169
	Total Electric Utilities	\$ 90,869,091
	Electrical Equipment — 0.2%	
152,400	Fuji Electric Co., Ltd.	\$ 8,679,796
	Total Electrical Equipment	\$ 8,679,796
	Financial Services — 1.2%	<b>.</b>
435,345	Edenred SE	\$ 18,144,068
366,071(b)	PayPal Holdings, Inc.	24,080,151
	Total Financial Services	\$ 42,224,219
	Food Products — 0.4%	<b>•</b> • • • • • • • • • • • • • • • • • •
423,927	Kraft Heinz Co.	\$ 14,926,470
	Total Food Products	\$ 14,926,470

				200G=i4s8h	07h7msl	
PIONEER INVESTMENTS	Donnelley Financial	VDI-W10-PF-0638 LSW PRABGOTV	01-Oct-2024 18:55 EST		844673 FIN2 1	1*
<b>ANNUAL REPORT (FUNDS</b>		ICB		img475ee2dc1	hte biu	0C
					Page 5 o	f 48

The accompanying notes are an integral part of these financial statements.

Pioneer Multi-Asset Income Fund | Annual Report | 7/31/24

5

Table of Contents

## Schedule of Investments | 7/31/24 (continued)

Shares		Value
	Health Care Equipment & Supplies — 0.5%	
226,764	Medtronic Plc	\$ 18,213,684
	Total Health Care Equipment & Supplies	\$ 18,213,684
	Health Care Providers & Services — 0.5%	
185,623	Cardinal Health, Inc.	\$ 18,716,367
	Total Health Care Providers & Services	\$ 18,716,367
	Household Durables — 1.3%	
2,320,156	Persimmon Plc	\$ 47,379,817
	Total Household Durables	\$ 47,379,817
	Industrial Conglomerates — 0.1%	
85,133(b)	SK Square Co., Ltd.	\$ 5,330,281
	Total Industrial Conglomerates	\$ 5,330,281
	Insurance — 1.0%	
65,006	American International Group, Inc.	\$ 5,150,425
967,727	Hiscox, Ltd.	15,812,021
13,025	Old Republic International Corp.	450,926
52,040	Willis Towers Watson Plc	14,689,851
	Total Insurance	\$ 36,103,223
	IT Services — 2.9%	
537,852	International Business Machines Corp.	\$ 103,342,883
	Total IT Services	\$ 103,342,883
	Leisure Products — 0.1%	
5,134,000	Honma Golf, Ltd. (144A)	\$ 2,201,361
	Total Leisure Products	\$ 2,201,361
	Marine Transportation — 0.4%	
243,171	Golden Ocean Group, Ltd.	\$ 3,020,184
523,614	Star Bulk Carriers Corp.	11,802,259
	Total Marine Transportation	\$ 14,822,443
	Metals & Mining — 1.6%	
1,518,388	Barrick Gold Corp.	\$ 28,105,362
589,758	Newmont Corp.	28,939,425
30,112	Rio Tinto Plc	1,945,589
	Total Metals & Mining	\$ 58,990,376
	Mortgage Real Estate Investment Trusts (REITs) — 1.0%	
730,230	AGNC Investment Corp.	\$ 7,309,602
297,120	Angel Oak Mortgage, Inc.	3,743,712
528,740	Ladder Capital Corp.	6,344,880

#### The accompanying notes are an integral part of these financial statements.

6 Pioneer Multi-Asset Income Fund | Annual Report | 7/31/24

Shares			Value
		Mortgage Real Estate Investment Trusts	
		(REITs) — (continued)	
	906,673	Rithm Capital Corp.	\$ 10,526,474
	491,717	Two Harbors Investment Corp.	6,623,428
		Total Mortgage Real Estate Investment Trusts (REITs)	\$ 34,548,096
		Oil, Gas & Consumable Fuels — 7.8%	
	835,639	BW LPG, Ltd. (144A)	\$ 13,579,344
	157,180	BW LPG, Ltd. (144A)	2,587,183
	76,544	Chesapeake Energy Corp.	5,842,604
	404,429	Coterra Energy, Inc.	10,434,268

		200G=i4s8h07h7msl
PIONEER INVESTMENTS D	onnelley Financial VDI-W10-PF-0638 LSW PRABGOTV 01-Oct-2024 18:55 EST	844673 FIN2 1 1*
ANNUAL REPORT (FUNDS	ICB	img475ee2dc1 HTE BIU OC
		Page 6 of 48
3,859,188	Energy Transfer LP	62,788,989
388,578	Eni S.p.A.	6,223,129
154,689	Exxon Mobil Corp.	18,344,569
567,649(b)	Kosmos Energy, Ltd.	3,139,099
47,954+#	LUKOIL PJSC	_
1,410,705	MPLX LP	60,406,388
627,089	Permian Resources Corp.	9,619,545
194,305	Plains All American Pipeline LP	3,534,408
1,271,403+#	Rosneft Oil Co. PJSC	—
1,199,714	Shell Plc (A.D.R.)	87,843,059
	Total Oil, Gas & Consumable Fuels	\$ 284,342,585
	Pharmaceuticals — 4.5%	
2,688,664(b)	Pfizer, Inc.	\$ 82,111,799
788,194	Sanofi S.A.	81,318,678
	Total Pharmaceuticals	\$ 163,430,477
	Real Estate Management & Development — 0.0%†	
664,000	Sino Land Co., Ltd.	\$ 686,705
	Total Real Estate Management & Development	\$ 686,705
	Software — 0.3%	
153,062(b)	Zoom Video Communications, Inc., Class A	\$ 9,244,945
	Total Software	\$ 9,244,945
	Specialized REITs — 0.2%	
67,401	Crown Castle, Inc.	\$ 7,419,502
	Total Specialized REITs	\$ 7,419,502

The accompanying notes are an integral part of these financial statements.

Pioneer Multi-Asset Income Fund   A	nnual Report   7/31/24

7

Table of Contents

## Schedule of Investments | 7/31/24 (continued)

Shares
--------

Shares			Value
		Technology Hardware, Storage & Peripherals — 1.4%	
	848,446	Samsung Electronics Co., Ltd.	\$ 51,704,826
		Total Technology Hardware, Storage & Peripherals	\$ 51,704,826
		TOTAL COMMON STOCKS	
		(Cost \$1,359,710,516)	\$1,655,197,372
Principal			

rincipa Amount USD (\$)

#### ASSET BACKED SECURITIES - 2.7% of

		Net Assets		
	2,000,000	ACC Auto Trust, Series 2022-A, Class D, 10.07%, 3/15/29 (144A)	\$ 1,956,119	
	6,000,000	ACM Auto Trust, Series 2024-1A, Class B, 11.40%, 1/21/31 (144A)	6,230,416	
	1,150,000	American Credit Acceptance Receivables Trust, Series 2021-3, Class F, 3.64%, 5/15/28 (144A)	1,125,198	
	575,000	AMSR Trust, Series 2020-SFR2, Class G, 4.00%, 7/17/37 (144A)	558,440	
	4,250,000	Auxilior Term Funding LLC, Series 2023-1A, Class E, 10.97%, 12/15/32 (144A)	4,340,242	
	2,500,000	Avid Automobile Receivables Trust, Series 2023-1, Class C, 7.35%, 12/15/27 (144A)	2,513,073	
	929,136(c)	Blackbird Capital Aircraft Lease Securitization, Ltd., Series 2016-1A, Class B, 5.682%, 12/16/41 (144A)	918,980	
:	2,770,911(a)	CAL Receivables LLC, Series 2022-1, Class B, 9.687% (SOFR30A $+$ 435 bps), 10/15/26 (144A)	2,768,779	
	1,400,000	Cartiga Asset Finance Trust LLC, Series 2023-1, Class C, 10.00%, 3/15/35 (144A)	1,353,436	
4	4,350,000(d)	CFMT LLC, Series 2023-HB12, Class M2, 4.25%, 4/25/33 (144A)	4,098,674	
	1,600,000(d)	CFMT LLC, Series 2023-HB12, Class M3, 4.25%, 4/25/33 (144A)	1,450,615	
	852,000	Crossroads Asset Trust, Series 2021-A, Class E, 5.48%, 1/20/28 (144A)	842,423	

				200G=i4s8h	J7h7msl	
PIONEER INVESTMENTS	Donnelley Financial	VDI-W10-PF-0638 2024.8.103 LSWPRABGOTV	01-Oct-2024 18:55 EST		844673 FIN2 1	1*
<b>ANNUAL REPORT (FUNDS</b>		ICB		img475ee2dc1	hte biu	0C
					Page 7 o	of 48
4,517,000(0	d) Finance of A (144A)	merica HECM Buyout, Series	2022-HB1, Class M5, 7.87	7%, 2/25/32	4,153,793	

The accompanying notes are an integral part of these financial statements.

ble of Conten	t <u>s</u>		
Principal			
Amount USD (\$)		Va	alue
		ASSET BACKED SECURITIES — (continued)	
	4,198,000	Granite Park Equipment Leasing LLC, Series 2023-1A, Class F, 7.00%, 6/20/35 \$ (144A)	3,649,002
	2,400,000	JPMorgan Chase Bank NA - CACLN, Series 2021-2, Class G, 8.482%, 12/26/28 (144A)	2,435,450
	1,326,183	Libra Solutions LLC, Series 2023-1A, Class B, 10.25%, 2/15/35 (144A)	1,333,478
	2,000,000	LL ABS Trust, Series 2022-1A, Class D, 7.83%, 11/15/29 (144A)	1,938,550
	2,000,000	Merchants Fleet Funding LLC, Series 2023-1A, Class E, 10.80%, 5/20/36 (144A)	2,053,439
	3,500,000	Mercury Financial Credit Card Master Trust, Series 2023-1A, Class A, 8.04%, 9/20/27 (144A)	3,522,712
	10,220,000	Mercury Financial Credit Card Master Trust, Series 2024-2A, Class C, 10.42%, 7/20/29 (144A)	10,299,756
	5,470,000	NMEF Funding LLC, Series 2023-A, Class C, 8.04%, 6/17/30 (144A)	5,503,538
	1,664,000	Octane Receivables Trust 2022-1, Series 2022-1A, Class E, 7.33%, 12/20/29 (144A)	1,625,858
	1,569,628	PEAR LLC, Series 2023-1, Class C, 10.00%, 7/15/35 (144A)	1,507,796
	1,800,000(d)+	RMF Buyout Issuance Trust, Series 2022-HB1, Class M5, 4.50%, 4/25/32 (144A)	180,000
	500,000	Rosy Blue Carat SCS, Series 2018-1, Class A1R, 8.481%, 3/15/30 (144A)	508,750
	4,475,000	Santander Bank Auto Credit-Linked Notes, Series 2022-A, Class D, 9.965%, 5/15/32 (144A)	4,644,663
	1,200,000	Santander Bank Auto Credit-Linked Notes, Series 2022-A, Class E, 12.662%, 5/15/32 (144A)	1,282,917
	3,500,000	Santander Bank Auto Credit-Linked Notes, Series 2022-B, Class F, 11.91%, 8/16/32 (144A)	3,654,291
	5,100,000	Santander Bank N.A SBCLN, Series 2021-1A, Class E, 6.171%, 12/15/31 (144A)	5,073,166
	4,500,000	SCF Equipment Leasing LLC, Series 2022-1A, Class F, 6.00%, 7/20/32 (144A)	4,351,051
	1,338,000	SCF Equipment Leasing LLC, Series 2022-2A, Class E, 6.50%, 6/20/35 (144A)	1,305,561

The accompanying notes are an integral part of these financial statements.

Pioneer Multi-Asset Income Fund | Annual Report | 7/31/24

Table of Contents

Schedule of Investments | 7/31/24 (continued)

Amount USD (\$)		N	/alue
		ASSET BACKED SECURITIES — (continued)	
	2,500,000	Tricolor Auto Securitization Trust, Series 2022-1A, Class F, 9.80%, 7/16/29 \$ (144A)	2,457,567
	5,000,000	Tricolor Auto Securitization Trust, Series 2023-1A, Class E, 13.45%, 6/15/28 (144A)	5,300,516
	2,627,192	Westgate Resorts LLC, Series 2023-1A, Class D, 10.14%, 12/20/37 (144A)	2,682,339
		TOTAL ASSET BACKED SECURITIES (Cost \$96,224,742)	\$ 97,620,588
		COLLATERALIZED MORTGAGE OBLIGATIONS—2.9% of Net Assets	
	2,400,000(a)	Bellemeade Re, Ltd., Series 2022-1, Class B1, 10.847% (SOFR30A + 550 bps), \$ 1/26/32 (144A)	2,469,663
	4,020,000(a)	Connecticut Avenue Securities Trust, Series 2020-R01, Class 1B1, 8.712% (SOFR30A + 336 bps), 1/25/40 (144A)	4,175,032
	8,501,543(a)	Connecticut Avenue Securities Trust, Series 2020-R02, Class 2B1, 8.462% (SOFR30A + 311 bps), 1/25/40 (144A)	8,749,916

# 200G=i4s8h07h7msI

	200	d=140010711711101
PIONEER INVESTMENTS	Donnelley Financial VDI-W10-PF-0638 LSW PRABGOTV 01-Oct-2024 18:55 EST	844673 FIN2 1 1*
ANNUAL REPORT (FUNDS	ICB img475	HTE BIU OC
		Page 8 of 48
2,860,000(a	) Connecticut Avenue Securities Trust, Series 2021-R01, Class 1B2, 11.347% (SOFR30A + 600 bps), 10/25/41 (144A)	3,020,875
3,270,000(a	) Connecticut Avenue Securities Trust, Series 2021-R03, Class 1B2, 10.847% (SOFR30A + 550 bps), 12/25/41 (144A)	3,423,298
5,360,000(a	) Connecticut Avenue Securities Trust, Series 2022-R01, Class 1B2, 11.347% (SOFR30A + 600 bps), 12/25/41 (144A)	5,671,577
2,675,000(a	) Federal Home Loan Mortgage Corp. STACR REMIC Trust, Series 2020-DNA6, Class B2, 10.997% (SOFR30A + 565 bps), 12/25/50 (144A)	3,044,793
1,900,000(a	) Federal Home Loan Mortgage Corp. STACR REMIC Trust, Series 2020-HQA5, Class B2, 12.747% (SOFR30A + 740 bps), 11/25/50 (144A)	2,304,673
2,765,000(a	) Federal Home Loan Mortgage Corp. STACR REMIC Trust, Series 2021-DNA1, Class B2, 10.097% (SOFR30A + 475 bps), 1/25/51 (144A)	2,978,430

#### The accompanying notes are an integral part of these financial statements.

le of Contents			
Principal Amount JSD (\$)			Value
		COLLATERALIZED MORTGAGE OBLIGATIONS—(continued)	
	795,000(a)	Federal Home Loan Mortgage Corp. STACR REMIC Trust, Series 2021-DNA2, Class B2, 11.347% (SOFR30A + 600 bps), 8/25/33 (144A)	\$ 938,346
2.	,170,000(a)	Federal Home Loan Mortgage Corp. STACR REMIC Trust, Series 2021-DNA3, Class B2, 11.597% (SOFR30A + 625 bps), 10/25/33 (144A)	2,564,965
3.	,530,000(a)	Federal Home Loan Mortgage Corp. STACR REMIC Trust, Series 2021-DNA5, Class B2, 10.847% (SOFR30A + 550 bps), 1/25/34 (144A)	3,983,007
3.	,480,000(a)	Federal Home Loan Mortgage Corp. STACR REMIC Trust, Series 2021-DNA7, Class B2, 13.147% (SOFR30A + 780 bps), 11/25/41 (144A)	3,773,759
5,	,405,000(a)	Federal Home Loan Mortgage Corp. STACR REMIC Trust, Series 2021-HQA1, Class B2, 10.347% (SOFR30A + 500 bps), 8/25/33 (144A)	5,860,835
1,	,310,000(a)	Federal Home Loan Mortgage Corp. STACR REMIC Trust, Series 2021-HQA2, Class B2, 10.797% (SOFR30A + 545 bps), 12/25/33 (144A)	1,465,252
1,	,970,000(a)	Federal Home Loan Mortgage Corp. STACR REMIC Trust, Series 2021-HQA3, Class B2, 11.597% (SOFR30A + 625 bps), 9/25/41 (144A)	2,058,874
3.	,450,000(a)	Federal Home Loan Mortgage Corp. STACR REMIC Trust, Series 2022-DNA1, Class B2, 12.447% (SOFR30A + 710 bps), 1/25/42 (144A)	3,707,516
2	,650,000(a)	Federal Home Loan Mortgage Corp. STACR REMIC Trust, Series 2022-DNA2, Class B2, 13.847% (SOFR30A + 850 bps), 2/25/42 (144A)	2,936,877
6.	,608,000(a)	Federal Home Loan Mortgage Corp. STACR Trust, Series 2019-DNA3, Class B2, 13.612% (SOFR30A + 826 bps), 7/25/49 (144A)	7,574,010
3.	,150,000(a)	Federal Home Loan Mortgage Corp. STACR Trust, Series 2019-DNA4, Class B2, 11.712% (SOFR30A + 636 bps), 10/25/49 (144A)	3,491,579
6.	,635,000(a)	Federal Home Loan Mortgage Corp. STACR Trust, Series 2019-FTR3, Class B2, 10.25% (SOFR30A + 491 bps), 9/25/47 (144A)	7,069,757

The accompanying notes are an integral part of these financial statements.

#### Pioneer Multi-Asset Income Fund | Annual Report | 7/31/24

11

Table of Contents

## Schedule of Investments | 7/31/24 (continued)

Amount USD (\$)		N	/alue
		COLLATERALIZED MORTGAGE OBLIGATIONS—(continued)	
	3,020,000(a)	Federal Home Loan Mortgage Corp. STACR Trust, Series 2019-FTR4, Class \$ B2, 10.462% (SOFR30A + 511 bps), 11/25/47 (144A)	3,240,482
	3,688,000(a)	Federal National Mortgage Association Connecticut Avenue Securities, Series 2021-R02, Class 2B2, 11.547% (SOFR30A + 620 bps), 11/25/41 (144A)	3,890,840
	13,609	Global Mortgage Securitization, Ltd., Series 2004-A, Class B1, 5.25%, 11/25/32 (144A)	5,841
	176,418	Global Mortgage Securitization, Ltd., Series 2004-A, Class B2, 5.25%, 11/25/32 (144A)	2

200G=i4s8h07h7msi					
PIONEER INVESTMENTS	Donnelley Financial	VDI-W10-PF-0638 LSWPRABGOTV 2024.8.103	01-Oct-2024 18:55 EST	844673 F	IN2 1
ANNUAL REPORT (FUNDS		ICB	img475e	e <sup>2dc1</sup> H	re biu (
				Pa	age 9 of 4
1,270,000(a	) Home Re, L 10/25/33 (14	· · · ·	9.947% (SOFR30A + 460 bps),	1,327,530	
433,287(a	) Oaktown Re bps), 10/25/		s M2, 10.712% (SOFR30A + 536	438,897	
5,880,000(a	) STACR Trus 2/25/47 (14		2, 15.962% (SOFR30A + 1,061 bps),	7,294,167	
8,230,000(a	) Triangle Re 11/25/33 (14		A, 8.747% (SOFR30A + 340 bps),	8,391,926	
	<b>TOTAL COI</b> (Cost \$98,2	L <b>LATERALIZED MORTGAGE</b> 86,193)	OBLIGATIONS	\$ 105,852,719	I
		CIAL MORTGAGE-BACKE ES—0.8% of Net Assets	D		
4,311,000(d	) Benchmark	Mortgage Trust, Series 2024-V	′8, Class AM, 6.859%, 7/15/57	\$ 4,533,228	
899,000(a	,	ne Loan Mortgage Corp. Multif Class B1, 13.097% (SOFR30A	amily Structured Credit Risk, Series + 775 bps), 1/25/51 (144A)	976,445	
3,014,220(a	/	c Multifamily Structured Credit   DFR30A + 230 bps), 11/25/51 (1	Risk, Series 2021-MN3, Class M1, I44A)	2,964,245	
6,310,000	0 MCR Mortg	age Trust, Series 2024-TWA, C	Class F, 10.382%, 6/12/39 (144A)	6,366,039	
5,750,000(a	, ,	Connecticut Avenue Securities OFR30A + 886 bps), 10/25/49	Trust, Series 2019-01, Class CE, (144A)	5,722,238	

	Pioneer Multi-Asset Inc	ome Fund   Annual Report   7/31/24		
ble of Cont	ents			
Principal Amount USD (\$)			Val	ue
		COMMERCIAL MORTGAGE-BACKED SECURITIES—(continued)		
	1,949,111(a)	Multifamily Connecticut Avenue Securities Trust, Series 2019-01, Class M10, 8.712% (SOFR30A + 336 bps), 10/25/49 (144A)	\$	1,952,098
	2,444,518(a)	Multifamily Connecticut Avenue Securities Trust, Series 2020-01, Class M10, 9.212% (SOFR30A + 386 bps), 3/25/50 (144A)		2,457,328
	6,440,000	SLG Office Trust, Series 2021-OVA, Class D, 2.851%, 7/15/41 (144A)		5,152,781
		TOTAL COMMERCIAL MORTGAGE-BACKED SECURITIES (Cost \$29,404,241)	\$	30,124,402
		CONVERTIBLE CORPORATE BONDS — 0.8% of Net Assets REITs — 0.8%		
	4,895,000	PennyMac Corp., 5.50%, 3/15/26	\$	4,701,737
	24,685,100	Redwood Trust, Inc., 7.75%, 6/15/27		24,253,111
		Total REITs	\$	28,954,848
		TOTAL CONVERTIBLE CORPORATE BONDS (Cost \$27,236,746)	\$	28,954,848
		CORPORATE BONDS — 6.5% of Net Assets Advertising — 0.1%		
	1,860,000	Clear Channel Outdoor Holdings, Inc., 7.50%, 6/1/29 (144A)	\$	1,597,125
	570,000	Clear Channel Outdoor Holdings, Inc., 7.75%, 4/15/28 (144A)		503,414
		Total Advertising		\$ 2,100,539
		Aerospace & Defense — 0.2%		
	5,000,000	Boeing Co., 5.15%, 5/1/30	\$	4,923,978
	1,663,000	Bombardier, Inc., 7.875%, 4/15/27 (144A)		1,665,521
		Total Aerospace & Defense		\$ 6,589,499
		Airlines — 0.3%		

American Airlines 2021-1 Class B Pass Through Trust, 3.95%, 7/11/30

British Airways 2020-1 Class B Pass Through Trust, 8.375%, 11/15/28 (144A)

Gol Finance S.A., 15.844% (1 Month Term SOFR + 1,050 bps), 1/29/25 (144A)

Total Airlines

The accompanying notes are an integral part of these financial statements.

4,100,000

303,566

6,549,695(a)

\$

3,811,901

319,608

7,008,174

\$ 11,139,683

### Schedule of Investments | 7/31/24 (continued)

Principal
Amount
USD (\$)

(\$)			Val	ue	
		Auto Parts & Equipment — 0.0%†			
	616,000	American Axle & Manufacturing, Inc., 6.25%, 3/15/26	\$	6	11,334
		Total Auto Parts & Equipment		\$	611,334
		Banks — 3.8%			
EUR	4,700,000(d)(e)	ABN AMRO Bank NV, 4.375% (5 Year EUR Swap + 467 bps)	\$	4,99	97,560
EUR	5,300,000(d)(e)	ABN AMRO Bank NV, 4.75% (5 Year EUR Swap + 390 bps)		5,4	46,972
	5,000,000(d)	Banco Santander S.A., 3.225% (1 Year CMT Index + 160 bps), 11/22/32		4,2	49,736
	5,000,000(d)	BPCE S.A., 3.116% (SOFR + 173 bps), 10/19/32 (144A)		4,1	86,455
	4,000,000	BPCE S.A., 4.875%, 4/1/26 (144A)		3,9	60,555
	8,650,000(d)(e)	ING Groep NV, 6.50% (5 Year USD Swap Rate + 445 bps)		8,6	18,645
	4,917,000(d)	Intesa Sanpaolo S.p.A., 7.778% (1 Year CMT Index + 390 bps), 6/20/54 (144A)		5,2	81,819
	5,857,000(d)(e)	Lloyds Banking Group Plc, 7.50% (5 Year USD Swap Rate + 450 bps)		5,8	77,611
	8,700,000(d)	Morgan Stanley, 5.297% (SOFR + 262 bps), 4/20/37		8,5	35,356
	8,125,000(d)(e)	NatWest Group Plc, 8.00% (5 Year USD Swap Rate + 572 bps)		8,2	14,277
	6,220,000(d)	Societe Generale S.A., 6.221% (1 Year CMT Index + 320 bps), 6/15/33 (144A)		6,3	01,252
	9,300,000(d)	Standard Chartered Plc, 3.603% (1 Year CMT Index + 190 bps), 1/12/33 (144A)		8,0	86,363
	31,703,000(d)(e)	UBS Group AG, 3.875% (5 Year CMT Index + 310 bps) (144A)		29,6	32,008
	29,708,000(d)(e)	UBS Group AG, 4.875% (5 Year CMT Index + 340 bps) (144A)		27,9	78,267
	7,425,000(d)(e)	UBS Group AG, 5.125% (5 Year CMT Index + 486 bps)		7,13	37,653
		Total Banks	\$	138,	504,529
		Chemicals — 0.1%			
	3,487,000	LSF11 A5 HoldCo LLC, 6.625%, 10/15/29 (144A)	\$	3,33	36,621
		Total Chemicals		\$	3,336,621
		Commercial Services — 0.1%			
	2,255,000	Allied Universal Holdco LLC/Allied Universal Finance Corp., 9.75%, 7/15/27 (144A)	\$	2,25	53,096
		Total Commercial Services		\$	2,253,096

#### The accompanying notes are an integral part of these financial statements.

	FIONEER MUILI-ASSEL INC	come Fund   Annual Report   7/31/24			
ble of Conter	<u>nts</u>				
Principal Amount USD (\$)			Va	alue	
		Distribution/Wholesale — 0.0%†			
	1,773,000	Dealer Tire LLC/DT Issuer LLC, 8.00%, 2/1/28 (144A)	\$	1	,768,796
		Total Distribution/Wholesale		\$	1,768,796
	8,630,000(d) 2,920,000	Diversified Financial Services — 0.3% Capital One Financial Corp., 5.268% (SOFR + 237 bps), 5/10/33 Provident Funding Associates LP/PFG Finance Corp., 6.375%, 6/15/25 (144A)	\$		,510,128 ,839,278
		Total Diversified Financial Services		\$	11,349,406
	3,232,000	Food — 0.1% JBS USA Holding Lux S.a.r.I./JBS USA Food Co./JBS Lux Co. S.a.r.I., 5.75%, 4/1/33	\$	3	,247,321
		Total Food		\$	3,247,321
		Oil & Gas — 0.1%			
	5,000,000	Aker BP ASA, 3.10%, 7/15/31 (144A)	\$	4	,340,803
		Total Oil & Gas		\$	4,340,803
	2 228 000	Pipelines — 0.1%	¢	2	087.051
	3,328,000	EnLink Midstream Partners LP, 5.60%, 4/1/44 Total Pipelines	\$	\$	,987,051 <b>2,987,051</b>
		Telecommunications — 1.2%			
	41,014,000	Level 3 Financing, Inc., 10.50%, 5/15/30 (144A)	\$	41	,916,308
	3,364,000	Windstream Escrow LLC/Windstream Escrow Finance Corp., 7.75%, 8/15/28 (144A)		3,	,244,962
		Total Telecommunications		\$	45,161,270
		Transportation 0.19/			

Transportation — 0.1%

#### **PIONEER INVESTMENTS** PF-0638 LSW PRABGOTV 01-Oct-2024 18:55 EST **Donnelley Financial** VDI-W10-2024.8.103 844673 **ANNUAL REPORT (FUNDS** ICB ima475ee2dc1 HTE BIU 0C Page 11 of 48 2,065,000 Danaos Corp., 8.50%, 3/1/28 (144A) 2,125,628 \$ **Total Transportation** \$ 2,125,628 TOTAL CORPORATE BONDS \$ 235,515,576 (Cost \$223,791,244)

Pioneer Multi-Asset Income Fund | Annual Report | 7/31/24

15

The accompanying notes are an integral part of these financial statements.

Shares					
Unares			•••	lue	
		RIGHTS/WARRANTS — 0.0%† of Net Assets			
		Financial Services — 0.0%†			
	13,333,333(b)	Citigroup Global Markets Holdings, Inc.,	\$	24	4,000
	13,333,333(b)	Citigroup Global Markets Holdings, Inc.,	•		6,667
		Total Financial Services		\$	470,667
		TOTAL RIGHTS/WARRANTS		\$	470,667
		(Cost \$2,920,000)		•	,
Principal					
Amount USD (\$)					
		INSURANCE-LINKED SECURITIES —			
		3.2% of Net Assets#			
		Event Linked Bonds — 1.8%			
		Earthquakes – California — 0.0%†			
	500,000(a)	Sutter Re, 12.032%, (3 Month U.S. Treasury Bill + 675 bps), 6/19/26 (144A)	\$	514	4,500
	250,000(a)	Torrey Pines Re, 11.277%, (1 Month U.S. Treasury Bill + 600 bps), 6/7/27 (144A)		25	54,225
	250,000(a)	Torrey Pines Re, 12.527%, (1 Month U.S. Treasury Bill + 725 bps), 6/7/27 (144A)		25	5,750
				\$	1,024,475
		Earthquakes – U.S. — 0.0%†			
	1,000,000(a)	Ursa Re, 10.78%, (3 Month U.S. Treasury Bill + 550 bps), 12/6/25 (144A)	\$	1,013	3,000
		Flood – U.S. — 0.1%			
	1,500,000(a)	FloodSmart Re, 19.282%, (3 Month U.S. Treasury Bill + 1,400 bps), 3/12/27 (144A)	\$	1,494	4,000
	1,000,000(a)	FloodSmart Re, 22.434%, (1 Month U.S. Treasury Bill + 1,715 bps), 3/11/26 (144A)		988	8,840
				\$ 2	2,482,840
		Health – U.S. — 0.2%			
	1,750,000(a)	Vitality Re XIII, 7.284%, (3 Month U.S. Treasury Bill + 200 bps), 1/6/26 (144A)	\$	1,738	8,450
	3,250,000(a)	Vitality Re XIV, 8.784%, (3 Month U.S. Treasury Bill + 350 bps), 1/5/27 (144A)		3,29	8,750
	600,000(a)	Vitality Re XIV, 9.784%, (3 Month U.S. Treasury Bill + 450 bps), 1/5/27 (144A)		612	2,360

The accompanying notes are an integral part of these financial statements.

16 Pioneer Multi-Asset Income Fund | Annual Report | 7/31/24

Table of Contents

Principal Amount USD (\$)

PIONEER INVESTMENTS	Donnelley Financial	VDI-W10-PF-0638 2024.8.103 LSW PRABG0TV	01-Oct-2024 18:55 EST		844673 FIN2 1	1
ANNUAL REPORT (FUNDS		ICB	ir	ng475ee2dc1	HTE BIU	0
					Page 12	of
650,000(a	) Sanders Re	, 13.42%, (3 Month U.S. Treas	sury Bill + 814 bps), 6/5/26 (144A)	\$	666,835	
	Multiperil –	U.S. — 0.5%				
500,000(a	) Aquila Re, 1	0.777%, (3 Month U.S. Treas	ury Bill + 550 bps), 6/7/27 (144A)	\$	497,252	
250,000(a	) Four Lakes	Re, 11.03%, (3 Month U.S. Tro	easury Bill + 575 bps), 1/7/27 (144	A)	247,950	
250,000(a	) Four Lakes	Re, 11.74%, (3 Month U.S. Tre	easury Bill + 646 bps), 1/7/26 (144	A)	254,475	
250,000(a	) Four Lakes	Re, 14.78%, (3 Month U.S. Tr	easury Bill + 950 bps), 1/7/27 (144	A)	254,100	
500,000(a	) Herbie Re, 1	15.00%, (3 Month U.S. Treasu	ry Bill + 972 bps), 1/8/25 (144A)		472,200	
2,000,000(a	) High Point F	Re, 11.032%, (3 Month U.S. Tr	easury Bill + 575 bps), 1/6/27 (144	A)	2,004,400	
750,000(a	) Merna Re II,	, 12.534%, (3 Month U.S. Trea	sury Bill + 725 bps), 7/7/27 (144A	)	750,225	
1,300,000(a	) Merna Re II,	, 13.03%, (3 Month U.S. Treas	ury Bill + 775 bps), 7/7/26 (144A)		1,322,750	
1,500,000(a	) Merna Re II,	, 13.78%, (3 Month U.S. Treas	ury Bill + 850 bps), 7/7/27 (144A)		1,488,750	
1,750,000(a	) Mystic Re, 1	7.284%, (3 Month U.S. Treas	ury Bill + 1,200 bps), 1/8/27 (144A	)	1,754,200	
750,000(a	) Residential I	Re, 11.202%, (3 Month U.S. T	reasury Bill + 592 bps), 12/6/27 (1	44A)	751,725	
500,000(a	) Residential I	Re, 11.33%, (3 Month U.S. Tre	easury Bill + 605 bps), 12/6/25 (14	4A)	462,100	
1,000,000(a	) Residential I	Re, 11.574%, (3 Month U.S. T	reasury Bill + 629 bps), 12/6/24 (1	44A)	962,600	
500,000(a	) Residential I (144A)	Re, 12.974%, (3 Month U.S. T	reasury Bill + 769 bps), 12/6/26		499,800	
250,000(a	) Residential I	Re, 13.41%, (3 Month U.S. Tr	easury Bill + 813 bps), 12/6/24 (14	4A)	238,525	
1,250,000(a	) Residential I (144A)	Re, 13.702%, (1 Month U.S. T	reasury Bill + 842 bps), 12/6/27		1,206,125	
750,000(a	) Residential I (144A)	Re, 17.30%, (3 Month U.S. Tro	easury Bill + 1,202 bps), 12/6/25		699,675	

The accompanying notes are an integral part of these financial statements.

Pioneer Multi-Asset Income Fund | Annual Report | 7/31/24

17

### Schedule of Investments | 7/31/24 (continued)

Amount JSD (\$)			Valu	ue
		Multiperil – U.S. — (continued)		
	750,000(a)	Sanders Re, 11.03%, (3 Month U.S. Treasury Bill + 575 bps), 4/7/28 (144A)	\$	763,500
	1,250,000(a)	Sanders Re II, 8.53%, (3 Month U.S. Treasury Bill + 325 bps), 4/7/25 (144A)		1,226,125
	800,000(a)	Sanders Re III, 8.69%, (3 Month U.S. Treasury Bill + 341 bps), 4/7/26 (144A)		772,480
	1,600,000(a)	Sanders Re III, 10.834%, (3 Month U.S. Treasury Bill + 555 bps), 4/7/27 (144A)		1,608,320
	250,000(a)	Solomon Re, 10.797%, (3 Month U.S. Treasury Bill + 552 bps), 6/8/26 (144A)		251,950
	300,000(a)	Sussex Re, 13.64%, (3 Month U.S. Treasury Bill + 836 bps), 1/8/25 (144A)		291,600
	250,000(a)	Topanga Re, 10.332%, (3 Month U.S. Treasury Bill + 505 bps), 1/8/26 (144A)		239,975
			\$	5 19,020,802
		Multiperil – U.S. & Canada — 0.2%		
	750,000(a)	Atlas Re, 17.869%, (SOFR + 1,250 bps), 6/8/27 (144A)	\$	795,000
	500,000(a)	Easton Re, 12.78%, (3 Month U.S. Treasury Bill + 750 bps), 1/8/27 (144A)		489,250
	250,000(a)	Galileo Re, 12.282%, (3 Month U.S. Treasury Bill + 700 bps), 1/8/26 (144A)		251,100
	1,250,000(a)	Galileo Re, 12.282%, (3 Month U.S. Treasury Bill + 700 bps), 1/7/28 (144A)		1,260,375
	250,000(a)	Kilimanjaro II Re, 11.53%, (3 Month U.S. Treasury Bill + 625 bps), 6/30/28 (144A)		252,050
	750,000(a)	Kilimanjaro II Re, 12.53%, (3 Month U.S. Treasury Bill + 725 bps), 6/30/28 (144A)		757,200
	250,000(a)	Kilimanjaro III Re, 10.142%, (3 Month U.S. Treasury Bill + 486 bps), 4/21/25 (144A)		244,900
	250,000(a)	Kilimanjaro III Re, 17.642%, (3 Month U.S. Treasury Bill + 1,236 bps), 4/21/25 (144A)		236,150
	250,000(a)	Kilimanjaro III Re, 17.642%, (3 Month U.S. Treasury Bill + 1,236 bps), 4/20/26 (144A)		230,060
	500,000(a)	Mona Lisa Re, 12.284%, (3 Month U.S. Treasury Bill + 700 bps), 7/8/25 (144A)		482,650
	1,000,000(a)	Mona Lisa Re, 17.78%, (3 Month U.S. Treasury Bill + 1,250 bps), 1/8/26 (144A)		1,026,100

#### The accompanying notes are an integral part of these financial statements.

18 Pioneer Multi-Asset Income Fund | Annual Report | 7/31/24

PIONEER INVESTMENTS	Donnelley Financial VDI-W10-PF-0638 LSW PRABGOTV 01-Oct-2024 18:55 EST	0=1480	8	<b>44673 FIN2</b> '	1
ANNUAL REPORT (FUNDS		ee2dc1	-	HTE BIL	
Principal Amount				Page 1	3 of
JSD (\$)		Va	lue		
	Multiperil – U.S. & Canada — (continued)				
1,750,000(a	) Mystic Re IV, 11.384%, (3 Month U.S. Treasury Bill + 610 bps), 1/8/25 (144A)	\$	1,	717,625	
500,000(a	) Mystic Re IV, 16.974%, (3 Month U.S. Treasury Bill + 1,169 bps), 1/8/25 (144A)			479,850	
			\$	8,222,310	
	Multiperil – U.S. Regional — 0.1%				
500,000(a	) Aquila Re, 13.552%, (3 Month U.S. Treasury Bill + 827 bps), 6/8/26 (144A)	\$		510,000	
250,000(a	) Aquila Re, 14.464%, (3 Month U.S. Treasury Bill + 918 bps), 6/8/26 (144A)			256,250	
1,300,000(a	) Locke Tavern Re, 10.059%, (3 Month U.S. Treasury Bill + 478 bps), 4/9/26 (144A)		1,:	292,460	
			\$	2,058,710	
	Multiperil – Worldwide — 0.1%				
1,250,000(a	) Atlas Capital, 13.083%, (SOFR + 772 bps), 6/5/26 (144A)	\$	1,	251,375	
750,000(a	) Cat Re 2001, 17.78%, (3 Month U.S. Treasury Bill + 1,250 bps), 1/8/27 (144A)			739,125	
1,000,000(a	) Kendall Re, 11.534%, (3 Month U.S. Treasury Bill + 625 bps), 4/30/27 (144A)		1,	020,000	
			\$	3,010,500	
	Windstorm – Florida — 0.1%				
1,000,000(a	) First Coast Re, 9.00%, (3 Month U.S. Treasury Bill + 952 bps), 4/7/26 (144A)	\$	1,	008,600	
1,250,000(a	) First Coast Re III Pte, 12.024%, (3 Month U.S. Treasury Bill + 674 bps), 4/7/25 (144A)		1	,198,250	
250,000(a	) Marlon Re, 12.284%, (3 Month U.S. Treasury Bill + 700 bps), 6/7/27 (144A)			249,750	
===					

750,000(a) 250,000(a)	Merna Re II, 14.027%, (3 Month U.S. Treasury Bill + 875 bps), 7/7/27 (144A) Palm Re, 14.784%, (1 Month U.S. Treasury Bill + 950 bps), 6/7/27 (144A)	744,825 248,400
		 \$ 3,449,825
	Windstorm – Japan — 0.0%†	
500,000(a)	Sakura Re, 7.69%, (3 Month U.S. Treasury Bill + 241 bps), 4/7/25 (144A)	\$ 497,600
	Windstorm – Massachusetts — 0.0%†	
1,000,000(a)	Mayflower Re, 4.50%, (1 Month U.S. Treasury Bill + 450 bps), 7/8/27 (144A)	\$ 1.000.400

The accompanying notes are an integral part of these financial statements.

Pioneer Multi-Asset Income Fund | Annual Report | 7/31/24

19

Table of Contents

Principal

## Schedule of Investments | 7/31/24 (continued)

Amount USD (\$)			Va	ue	
		Windstorm – Mexico — 0.0%†			
	250,000(a)	International Bank for Reconstruction & Development, 17.565%, (SOFR + 1,222 bps), 4/24/28 (144A)	\$	25	3,175
	250,000(a)	International Bank for Reconstruction & Development, 19.065%, (SOFR + 1,372 bps), 6/26/28 (144A)		24	6,525
				\$	499,700
		Windstorm – North Carolina — 0.1%			
	750,000(a)	Blue Ridge Re, 10.53%, (3 Month U.S. Treasury Bill + 525 bps), 1/8/27 (144A)	\$	74	2,500
	1,250,000(a)	Blue Ridge Re, 13.28%, (1 Month U.S. Treasury Bill + 800 bps), 1/8/27 (144A)		1,25	4,263
	500,000(a)	Cape Lookout Re, 13.28%, (1 Month U.S. Treasury Bill + 800 bps), 4/5/27 (144A)		50	0,575
				\$	2,497,338
		Windstorm – Texas — 0.0%†			
	500,000(a)	Alamo Re, 6.00%, (1 Month U.S. Treasury Bill + 600 bps), 6/7/27 (144A)	\$	50	6,005
	250,000(a)	Alamo Re, 13.032%, (1 Month U.S. Treasury Bill + 775 bps), 6/7/27 (144A)		25	0,723
				\$	756,728
		Windstorm – U.S. — 0.3%			
	1,500,000(a)	Alamo Re, 13.672%, (1 Month U.S. Treasury Bill + 839 bps), 6/7/26 (144A)	\$	1,50	1,500
	500,000(a)	Bonanza Re, 10.21%, (3 Month U.S. Treasury Bill + 493 bps), 12/23/24 (144A)		48	86,225
	250,000(a)	Bonanza Re, 10.904%, (3 Month U.S. Treasury Bill + 562 bps), 3/16/25 (144A)		22	29,477
	250,000(a)	Bonanza Re, 13.73%, (3 Month U.S. Treasury Bill + 845 bps), 1/8/26 (144A)		25	52,000
	1,750,000(a)	Cape Lookout Re, 13.704%, (1 Month U.S. Treasury Bill + 842 bps), 4/28/26 (144A)		1,76	57,500

			200G=i4	s8h07h7msi	
PIONEER INVESTMENTS	Donnelley Financial	VDI-W10-PF-0638 2024.8.103 LSW PRABGOTV	01-Oct-2024 18:55 EST	844673 FIN2 1	1*
<b>ANNUAL REPORT (FUNDS</b>		ICB	img475ee2d	°1 HTE BIU	0C
				Page 14	of 48
600,000(a 1,600,000(a	, ,		sury Bill + 1,396 bps), 2/24/26 (144A) ury Bill + 1,025 bps), 7/7/26 (144A)	617,796 1,611,360	

#### The accompanying notes are an integral part of these financial statements.

20

Pioneer Multi-Asset Income Fund | Annual Report | 7/31/24

Table of Contents

Principal Amount					
JSD (\$)			va	lue	
		Windstorm – U.S. — (continued)			
	500,000(a)	Purple Re, 14.284%, (1 Month U.S. Treasury Bill + 900 bps), 6/7/27 (144A)	\$	,	494,500
	1,500,000(a)	Queen Street Re, 12.78%, (3 Month U.S. Treasury Bill + 750 bps), 12/8/25 (144A)		1,	504,800
				\$	8,465,158
		Windstorm – U.S. Multistate — 0.0%†			
	250,000(a)	Gateway Re, 5.265%, (1 Month U.S. Treasury Bill + 0 bps), 12/23/24 (144A)	\$		234,250
	250,000(a)	Gateway Re, 5.265%, (1 Month U.S. Treasury Bill + 0 bps), 1/8/25 (144A)			216,134
	250,000(a)	Gateway Re, 10.78%, (1 Month U.S. Treasury Bill + 550 bps), 7/8/27 (144A)		:	249,775
				\$	700,159
		Windstorm – U.S. Regional — 0.0%†			
	1,000,000(a)	Citrus Re, 11.874%, (3 Month U.S. Treasury Bill + 659 bps), 6/7/26 (144A)	\$	1,0	010,900
		Winterstorm – Florida — 0.1%			
	2,000,000(a)	Integrity Re, 18.144%, (1 Month U.S. Treasury Bill + 1,286 bps), 6/6/25 (144A)	)\$	2,0	011,860
	2,000,000(a)	Lightning Re, 16.284%, (3 Month U.S. Treasury Bill + 1,100 bps), 3/31/26		2,0	021,000
		(144A)			
				\$	4,032,860
		Total Event Linked Bonds	:	\$6	6,059,700
Face Amount USD (\$)					

	Collateralized Reinsurance — 0.6%	
	Multiperil – U.S. — 0.2%	
3,750,000(f)+	Gamboge Re, 3/31/29	\$ 35,402
250,000(b)(f)+	Mangrove Risk Solutions, 5/10/25 (144A)	230,675
5,272,146(b)(f)+	PI0047 2024-1, 12/31/29	5,561,560
1,000,000(b)(f)+	PI0051-Cheltenham Re 2024, 5/31/30	827,651
		\$ 6,655,28
	Multiperil – Worldwide — 0.2%	
700,000(b)(f)+	Cypress Re 2017, 1/31/25	\$ 70
4,000,000(b)(f)+	Gamboge Re, 3/31/30	3,725,442
1,000,000(b)(f)+	Merion Re 2024-1, 12/31/29	939,532

The accompanying notes are an integral part of these financial statements.

Table of Contents

Pioneer Multi-Asset Income Fund | Annual Report | 7/31/24

21

### Schedule of Investments | 7/31/24 (continued)

ISD (\$)			Value
		Multiperil – Worldwide — (continued)	
	250,000(b)(f)+	Old Head Re 2024, 12/31/29	\$ 229,764
	500,000(b)(f)+	Pine Valley Re 2024, 12/31/28	465,390
	300,000(b)(f)+	Walton Health Re 2019, 6/30/25	62,964
	250,000(b)(f)+	Walton Heath Re 2021, 1/15/25	19
			\$ 5,423,181
		Windstorm – North Carolina — 0.1%	
	1,000,000(b)(f)+	Isosceles Re 2024, 4/30/30	\$ 951,300

PIONEER INVESTMENTS Doni	nelley Financial VDI-W10-PF-0638 LSW PRABGOTV	01-Oct-2024 18:55 EST		844673 FIN2 1
NNUAL REPORT (FUNDS	ICB		img475ee2dc1	hte biu
				Page 15 of
500,000(b)(f)+	Isosceles Re 2024, 4/30/30			479,250
250,000(b)(f)+	Isosceles Re 2024, 4/30/30			241,075
				\$ 1,671,625
	Windstorm – U.S. — 0.1%			
3,000,000(b)(f)+	PI0048 RE 2024, 11/30/27		\$	2,745,704
2,250,000(b)(f)+	PI0049 Aberystwyth, 11/30/27			2,034,086
				\$ 4,779,790
	Windstorm – U.S. Multistate — 0.0%†			
2,500,000(f)+	White Heron Re, 5/31/29		\$	65,071
	Windstorm – U.S. Regional — 0.0%†			
1,500,000(b)(f)+	Oakmont Re 2024, 4/1/30		\$	1,428,306
	Total Collateralized Reinsurance		:	\$ 20,023,261
	Reinsurance Sidecars — 0.8%			
	Multiperil – U.S. — 0.0%†			
2,500,000(f)+	Carnoustie Re 2023, 12/31/28		\$	187,207
1,500,000(g)+	Harambee Re 2019, 12/31/24			3,150
				\$ 190,357
	Multiperil – Worldwide — 0.8%			
1,000,000(b)(g)+	Alturas Re 2021-3, 7/31/25		\$	44,900
24,956(g)+	Alturas Re 2022-2, 12/31/27			1,967
750,000(f)+	Bantry Re 2021, 12/31/24			7,500
4,000,000(b)(f)+	Bantry Re 2024, 12/31/29			4,317,930
1,500,000(b)(f)+	Berwick Re 2024-1, 12/31/29			1,591,224
2,500,000(b)(f)+	Carnoustie Re 2024, 12/31/29			2,666,891
3,000,000(f)+	Eccleston Re 2023, 11/30/28			231,800
74,892(b)(f)+	Eden Re II, 3/21/25 (144A)			15,188
54,774(b)(f)+	Eden Re II, 3/21/25 (144A)			8,873
500,000(b)(f)+	Gleneagles Re 2021, 12/31/24			50
3,000,000(b)(f)+	Gullane Re 2024, 12/31/29			3,058,124
250,000(b)(g)+	Lion Rock Re 2021, 12/31/24			11,000
2,000,000(b)(f)+	Merion Re 2021-2, 12/31/24			120,000
2,500,000(b)(f)+	Pangaea Re 2024-1, 12/31/29			2,697,478
, , ( <del>.</del> )(·)	<b>U</b>			, - , -

### The accompanying notes are an integral part of these financial statements.

22 Pioneer Multi-Asset Income Fund | Annual Report | 7/31/24

Table of Contents

Face

SD (\$)			Value
	Multiperil – Wo	orldwide — (continued)	
3,000,000	)(f)+ Sector Re V, 12	2/1/28 (144A)	\$ 3,567,585
1,000,000(	)(g)+ Thopas Re 202	20, 12/31/24	200
1,500,0	)(g)+ Thopas Re 202	21, 12/31/24	15,600
2,500,0	)(g)+ Thopas Re 202	23, 12/31/28	
2,500,000	)(g)+ Thopas Re 202	24, 12/31/29	2,831,000
1,500,0	0(g)+ Torricelli Re 202	21, 7/31/25	7,500
2,500,0	)(g)+ Torricelli Re 202	23, 6/30/29	33,250
3,000,000	)(f)+ Torricelli Re 202	24, 6/30/30	3,077,430
1,500,0	)(g)+ Viribus Re 2019	9, 12/31/24	
1,000,000(	)(g)+ Viribus Re 2020	0, 12/31/24	33,200
2,000,0	)(g)+ Viribus Re 2023	3, 12/31/28	409,800
333,333(	)(g)+ Viribus Re 2024	4, 12/31/29	401,766
600,000	)(f)+ Woburn Re 201	19, 12/31/24	82,591
			\$ 28,277,847
	Total Reinsura	ance Sidecars	\$ 28,468,204
	TOTAL INSUR	ANCE-LINKED SECURITIES	
	(Cost \$110,942	2,446)	\$ 114,551,165

Amount USD (\$)

23

PIONEER INVEST	MENTS	Donnelley Financial	VDI-W10-PF-0638 2024.8.103 LSW PRABG0TV	01-Oct-2024 18:55 EST		844673 FIN2 1	1
ANNUAL REPORT	(FUNDS	·	ICB		img475ee2dc1	hte biu	0
						Page 16	of 4
HUF	1,441,490,000	) Hungary Go	vernment Bond, 4.500%, 5/27/	32	\$	3,545,565	
		Total Hunga	ary			\$ 3,545,565	
		Indonesia –	- 0.3%				
IDR 1	161,493,000,000	) Indonesia Tr	easury Bond, 6.875%, 4/15/29		\$	9,980,089	
		Total Indon	esia			\$ 9,980,089	
		Philippines	— 0.3%				
PHP	576,400,000	) Philippine G	overnment Bond, 6.750%, 9/15	5/32	\$	10,217,580	
		Total Philip	pines		\$	\$ 10,217,580	
		Russia — 0	.0%†				
RUB 61	,885,000(h)+#	Russian Fed	leral Bond - OFZ, 7.700%, 3/23	3/33	\$	—	
RUB 59	),074,000(h)+#	Russian Feo	leral Bond - OFZ, 8.150%, 2/3/	27		—	
		Total Russi	a			\$	
					_		

The accompanying notes are an integral part of these financial statements.

Pioneer Multi-Asset Income Fund | Annual Report | 7/31/24

Table of Contents

. . . .

## Schedule of Investments | 7/31/24 (continued)

Principal Amount USD (\$)				Va	lue	
			South Africa — 0.2%		_	
	ZAR	153,782,964	Republic of South Africa Government Bond, 8.250%, 3/31/32	\$		,585,922
			Total South Africa		\$	7,585,922
			Trinidad — 0.0%†			
		2,113,000	Trinidad & Tobago Government International Bond, 4.500%, 8/4/26 (144A)	\$	2	,066,514
			Total Trinidad		\$	2,066,514
			TOTAL FOREIGN GOVERNMENT BONDS (Cost \$36,153,495)	5	\$	33,395,670
Shares						
			CLOSED-END FUND — 0.3% of Net Assets			
		3,897,472	Aberdeen Asia-Pacific Income Fund, Inc.	\$	10,	912,922
			TOTAL CLOSED-END FUND (Cost \$10,596,156)		\$	10,912,922
Principal Amount USD (\$)						
			EQUITY LINKED NOTES — 19.8% of Net Assets			
		40,700	<b>Air Freight &amp; Logistics — 0.1%</b> Mizuho Markets Cayman LP (United Parcel Service, Inc.), 10.05%, 2/7/25	\$	5	430,581
			Total Air Freight & Logistics		\$	5,430,581
			Apparel Retail — 0.2%			
		13,600	Mizuho Markets Cayman LP (Lululemon Athletica, Inc.), 12.10%, 4/30/25	\$	3	,848,922
		8,200	Wells Fargo Bank NA (Lululemon Athletica, Inc.), 11.03%, 4/10/25		2,	349,874
			Total Apparel Retail		\$	6,198,796
			Banks — 2.3%			
		170,500	BNP Paribas Issuance BV (Truist Financial Corp.), 14.02%, 11/26/24 (144A)	\$	5	,986,765
		63,200	Canadian Imperial Bank of Commerce (eBay, Inc.), 9.80%, 6/17/25		3	,410,872
		63,200 102,200	Canadian Imperial Bank of Commerce (eBay, Inc.), 9.80%, 6/17/25 Canadian Imperial Bank of Commerce (Gilead Sciences, Inc.), 9.00%, 7/1/25			,410,872 ,404,487

#### The accompanying notes are an integral part of these financial statements.

24 Pioneer Multi-Asset Income Fund | Annual Report | 7/31/24

PIONEER INVESTMENTS Don	nelley Financial VDI-W10-PF-0638 LSW PRABGOTV 01-Oct-2024 18:55 EST		844673 FIN	21
NNUAL REPORT (FUNDS		475ee2dc	піс	
Principal Amount			-	e 17 of
JSD (\$)		Va	alue	
	Banks — (continued)			
82,100	Canadian Imperial Bank of Commerce (Newmont Corp.), 12.92%, 6/17/25	\$	3,707,472	
205,900	Canadian Imperial Bank of Commerce (Pinterest, Inc.), 14.80%, 5/12/25		7,123,975	
25,300	Royal Bank of Canada (Advanced Micro De), 9/24/24 (144A)		3,642,315	
602,700	Royal Bank of Canada (Barrick Gold Corp.), 8/6/25 (144A)		11,029,410	
230,700	Royal Bank of Canada (Newmont Corp.), 8/6/25 (144A)		11,094,363	
49,400	Toronto-Dominion Bank (Advanced Micro Devices, Inc.), 16.43%, 6/6/25		7,750,366	
236,800	Toronto-Dominion Bank (PayPal Holdings, Inc.), 12.95%, 7/11/25		14,728,960	
	Total Banks		\$ 82,316,682	
	Beverages — 0.6%			
39,000	BNP Paribas Issuance BV (Celsius Holdings, Inc.), 25.25%, 10/18/24 (144A)	\$	5,513,040	
61,400	Citigroup Global Markets Holdings, Inc. (Celsius Holdings), 23.44%, 7/9/25 (144A)		3,133,549	
54,500	Citigroup Global Markets Holdings, Inc. (Celsius Holdings, Inc.), 21.55%, 1/30/25 (144A)		2,548,965	
54,500	Goldman Sachs International (Celsius Holdings), 22.87%, 7/1/25		2,881,143	
24,300	Toronto-Dominion Bank (Celsius Holdings, Inc.), 21.30%, 10/22/24		3,449,871	
170,600	Toronto-Dominion Bank (DraftKings, Inc.), 18.43%, 10/27/25		6,044,358	
	Total Beverages		\$ 23,570,926	
	Biotechnology — 0.1%			
43,800	Bank of America NA (Vaxcyte Ltd.), 21.37%, 3/25/25	\$	2,917,956	
	Total Biotechnology		\$ 2,917,956	
	Broadline Retail — 0.9%			
81,900	BNP Paribas Issuance BV (Alibaba Group Holding Ltd.), 14.24%, 2/7/25 (144/	A) \$	6,312,033	
101,200	Canadian Imperial Bank of Commerce (Alibaba Group Holding Ltd.), 15.25%, 8/20/24		8,144,475	

The accompanying notes are an integral part of these financial statements.

Pioneer Multi-Asset Income Fund | Annual Report | 7/31/24

25

Table of Contents

### Schedule of Investments | 7/31/24 (continued)

Principal Amount				
USD (\$)			Val	ue
		Broadline Retail — (continued)		
	78,500	Wells Fargo Bank NA (Alibaba Group Holding Ltd.), 14.61%, 2/3/25	\$	6,130,065
	37,400	Wells Fargo Bank NA (Amazon.com, Inc.), 10.07%, 1/30/25		6,151,178
		Total Broadline Retail	\$	32,681,689
		Communications Equipment — 0.0%†		
	106,500	Mizuho Markets Cayman LP (Netgear, Inc.), 14.00%, 3/18/25	\$	1,570,662
		Total Communications Equipment		\$ 1,570,662
		Computer Hardware — 0.2%		
	102,700	Wells Fargo Bank NA (Western Digital Corp.), 14.08%, 3/25/25	\$	6,348,914
		Total Computer Hardware		\$ 6,348,914
		Consumer Finance — 0.3%		
	78,900	Mizuho Markets Cayman LP (Aercap Holdings NV), 9.28%, 11/26/24	\$	5,896,236
	79,200	Mizuho Markets Cayman LP (Aercap Holdings NV), 9.65%, 8/8/24		5,636,664
		Total Consumer Finance	\$	5 11,532,900
		Containers & Packaging — 0.2%		
	132,000	Mizuho Markets Cayman LP (Campbell Soup Company), 9.77%, 11/26/24	\$	5,776,980
		Total Containers & Packaging		\$ 5,776,980
		Credit Services — 2.1%		
	59,700	Canadian Imperial Bank of Commerce (PayPal Holdings, Inc.), 14.15%, 8/14/24	\$	3,962,349
	70,700(i)	JP Morgan Structured Products BV (PayPal Holdings, Inc.), 13.47%, 12/11/24		4,337,452
	143,000(i)	JP Morgan Structured Products BV (PayPal Holdings, Inc.), 14.13%, 11/13/24		8,449,269
	96,000(i)	JP Morgan Structured Products BV (PayPal Holdings, Inc.), 14.43%, 2/13/25		6,118,051
	95,000	Mizuho Markets Cayman LP (PayPal Holdings, Inc.), 13.80%, 11/19/24		5,712,350
	460,200	Toronto-Dominion Bank (PayPal Holdings, Inc.), 14.97%, 10/22/24		28,571,517
	104,000	Wells Fargo Bank NA (PayPal Holdings, Inc.), 13.86%, 2/19/25		6,281,600

				200G=i4s8h	07h7msi	
PIONEER INVESTMENTS	Donnelley Financial	VDI-W10-PF-0638 2024.8.103 LSW PRABG0TV	01-Oct-2024 18:55 EST		844673 FIN2 1	1*
<b>ANNUAL REPORT (FUNDS</b>		ICB		img475ee2dc1	hte biu	0C
					<b>D</b> 10	6.10

Page 18 of 48

27

The accompanying notes are an integral part of these financial statements.

6		ome Fund   Annual Report   7/31/24			
able of Conten	t <u>s</u>				
Principal Amount USD (\$)			Va	alue	
		Credit Services — (continued)			
	94,400 86,000	Wells Fargo Bank NA (PayPal Holdings, Inc.), 14.28%, 2/7/25 Wells Fargo Bank NA (PayPal Holdings, Inc.), 14.73%, 1/30/25	\$		,055,760 ,620,960
		Total Credit Services		\$	75,109,308
	40,800	Electrical Equipment — 0.1% Toronto-Dominion Bank (Generac Holdings, Inc.), 17.31%, 8/12/24	\$	5	,244,355
		Total Electrical Equipment		\$	5,244,355
		Electronic Equipment, Instruments & Components — 0.2%			
	83,700	Mizuho Markets Cayman LP (Vertiv Holdings Co.), 21.00%, 7/30/25	\$	6	,946,012
		Total Electronic Equipment, Instruments & Components		\$	6,946,012
	60,300	Footwear & Accessories — 0.1% BNP Paribas Issuance BV (Crocs, Inc.), 18.17%, 10/22/24 (144A)	\$	5	,708,857
		Total Footwear & Accessories		\$	5,708,857
		Healthcare-Services — 0.9%			
	15,900	Citigroup Global Markets Holdings, Inc. (Humana, Inc.), 9.58%, 2/11/25 (144A)	\$	5	,673,518
	67,200	Merrill Lynch BV (The Cigna Group), 9.50%, 11/26/24		20	),723,472
	15,800	Royal Bank of Canada (Humana, Inc.), 8.45%, 10/3/24 (144A)		5	,790,384
		Total Healthcare-Services		\$	32,187,374
	76,100	Household Products — 0.2% Mizuho Markets Cayman LP (The Estee Lauder Companies, Inc.), 15.50%, 11/12/24	\$	7	,634,352
		Total Household Products		\$	7,634,352
	79,700	Internet & Direct Marketing Retail — 0.7% Citigroup Global Markets Holdings, Inc. (Alibaba Group Holding Ltd.), 15.45%, 8/20/24 (144A)	\$	6	,324,593
	35,000	Citigroup Global Markets Holdings, Inc. (Amazon.com, Inc.), 9.64%, 2/12/25 (144A)		6	6,102,600

The accompanying notes are an integral part of these financial statements.

Pioneer Multi-Asset Income Fund | Annual Report | 7/31/24

Table of Contents

Principal

## Schedule of Investments | 7/31/24 (continued)

Amount USD (\$)			Val	ue	
		Internet & Direct Marketing Retail —			
	130,800	(continued) Mizuho Markets Cayman LP (eBay, Inc.), 10.97%, 3/10/25	\$	6.	637,054
	34,400	Toronto-Dominion Bank (Amazon.com, Inc.), 10.07%, 2/20/25	Ŧ	,	117,180
		Total Internet & Direct Marketing Retail	\$	5 2	25,181,427
		Internet Content & Information — 0.0%†			
	51,100	Toronto-Dominion Bank (Trump Media & Technology Group), 122.50%, 8/20/24	\$	1,0	629,835
		Total Internet Content & Information		\$	1,629,835
		IT Services — 0.2%			
	55,200	Russian Commercial Bank (Advanced Micro Devices, Inc.), 17.40%, 11/8/24 (144A)	\$	5,	887,908
		Total IT Services		\$	5,887,908
		Leisure Products — 0.2%			

		0-1430	200G=14s8h0/h/ms1					
PIONEER INVESTMENTS	Donnelley Financial VDI-W10-PF-0638 LSW PRABGOTV 01-Oct-2024 18:55 EST		844673 FIN2 1	1				
ANNUAL REPORT (FUNDS	ICB img475	5ee2dc1	hte biu	0				
, i i i i i i i i i i i i i i i i i i i			Page 19	of 4				
163,20	0 BNP Paribas Issuance BV (Yeti Holdings, Inc.), 14.85%, 5/22/25 (144A)	\$	6,462,720					
	Total Leisure Products		\$ 6,462,720					
	Machinery — 0.5%							
117,80	0 Citigroup Global Markets Holdings, Inc. (Generac Holdings, Inc.), 18.72%, 11/12/24 (144A)	\$	12,395,764					
51,50	0 Wells Fargo Bank NA (Generac Holdings, Inc.), 15.36%, 2/7/25		6,568,310					
	Total Machinery		\$ 18,964,074					
	Medical Distribution — 0.2%							
57,90	Citigroup Global Markets Holdings, Inc. (Cardinal Health, Inc.), 7.79%, 2/11/25 (144A)	\$	5,812,581					
	Total Medical Distribution		\$ 5,812,581					
	Metals & Mining — 2.9%							
276,70	<ul> <li>Citigroup Global Markets Holdings, Inc. (Teck Resources Ltd.), 12.40%, 4/10/25 (144A)</li> </ul>	5\$	13,015,968					
146,20	0 Citigroup Global Markets Holdings, Inc. (Teck Resources Ltd.), 12.94%, 4/8/25 (144A)		6,877,248					
151,90	0 Citigroup Global Markets Holdings, Inc. (Teck Resources Ltd.), 13.95%, 1/30/25 (144A)	5	6,332,711					

#### The accompanying notes are an integral part of these financial statements.

28 Pioneer Multi-Asset Income Fund | Annual Report | 7/31/24

Principal Amount USD (\$)		Value	
	Metals & Mining — (continued)		
150,900	Citigroup Global Markets Holdings, Inc. (Teck Resources Ltd.), 14.01%, 11/26/24 (144A)	\$ 6,009,66	8
233,700(i)	JP Morgan Structured Products BV (Barrick Gold Corp.), 11.86%, 12/11/24	4,115,87	78
1,260,400(i)	JP Morgan Structured Products BV (Barrick Gold Corp.), 12.49%, 12/4/24	21,192,87	70
394,500	Merrill Lynch BV (Barrick Gold Corp.), 11.83%, 6/5/25	6,996,45	57
401,300	Merrill Lynch BV (Newmont Corp.), 12.96%, 6/5/25	18,168,85	57
150,600	Merrill Lynch BV (Teck Resources Ltd.), 11.60%, 3/21/25	6,785,28	33
1,011,800	Wells Fargo Bank NA (Barrick Gold Corp.), 11.98%, 3/21/25	17,180,36	4
	Total Metals & Mining	\$ 106,675,3	604
	Oil, Gas & Consumable Fuels — 1.8%		
573,400	Canadian Imperial Bank of Commerce (Kosmos Energy Ltd.), 15.90%, 3/18/25	\$ 3,124,45	7
476,900	Canadian Imperial Bank of Commerce (Marathon Oil Corp.), 13.40%, 9/24/24	13,398,79	92
160,900	Canadian Imperial Bank of Commerce (Range Resources Corp.), 14.80%, 9/24/24	5,158,29	93
468,500	Citigroup Global Markets Holdings, Inc. (Marathon Oil Corp.), 11.76%, 3/31/25 (144A)	12,979,79	92
245,000	Goldman Sachs International (Range Resources Corp.), 14.65%, 3/6/25	7,876,75	50
270,700(i)	JP Morgan Structured Products BV (Marathon Oil Corp.), 13.10%, 12/4/24	7,146,15	55
565,600	Toronto-Dominion Bank (Kosmos Energy Ltd.), 16.70%, 3/25/25	3,192,81	12
79,000	Toronto-Dominion Bank (Occidental Petroleum Corp.), 10.53%, 9/24/24	4,884,96	65
123,600	Toronto-Dominion Bank (Occidental Petroleum Corp.), 12.15%, 10/22/24	7,713,87	6
	Total Oil, Gas & Consumable Fuels	\$ 65,475,	892
	Rental & Leasing Services — 0.5%		
113,400	Mizuho Markets Cayman LP (AerCap Holdings NV), 8.11%, 3/25/25	\$ 9,886,09	9
72,200	Mizuho Markets Cayman LP (AerCap Holdings NV), 8.72%, 7/25/25	6,804,30	8
	Total Rental & Leasing Services	\$ 16,690	407

The accompanying notes are an integral part of these financial statements.

Pioneer Multi-Asset Income Fund | Annual Report | 7/31/24

29

### Schedule of Investments | 7/31/24 (continued)

Principal Amount USD (\$)

PIONEER INVESTMENTS	Donnelley Financial VDI-W10-PF-0638 LSW PRABGOTV 01-Oct-2024 18:55 EST	844673 FIN2 1	1*
ANNUAL REPORT (FUNDS	ICB img475ee2d	<sup>c1</sup> HTE BIU	00
· ·		Page 20	of 48
219,000	BNP Paribas Issuance BV (Allegro Microsystems, Inc.), 15.91%, 3/25/25 (144A) \$	5,266,950	
113,600	BNP Paribas Issuance BV (Micron Technology, Inc.), 13.72%, 10/22/24 (144A)	8,695,841	
37,700	BNP Paribas Issuance BV (Qualcomm, Inc.), 12.54%, 3/25/25	6,162,065	
61,900	Goldman Sachs International (Advanced Micro Devices, Inc.), 16.67%, 5/8/25	9,326,164	
91,400	HSBC Bank Plc (On Semiconductor Corp.), 8/7/25	7,216,487	
88,500(i)	JP Morgan Structured Products BV (Advanced Micro Devices, Inc.), 15.36%, 12/5/24	11,186,435	
48,700	Merrill Lynch BV (Axcelis Technologies, Inc.), 15.81%, 7/11/25	6,461,760	
71,000	Mizuho Markets Cayman LP (Microchip Technology Incorporated), 12.53%, 4/30/25	6,185,662	
51,800	Wells Fargo Bank NA (Advanced Micro Devices, Inc.), 16.15%, 1/28/25	7,747,208	
56,000	Wells Fargo Bank NA (Qualcomm Incorporated), 12.16%, 4/10/25	9,492,560	
	Total Semiconductors & Semiconductor Equipment	\$ 77,741,132	
	Software — 1.5%		
102,000	BNP Paribas Issuance BV (Uber Technologies, Inc.), 13.77%, 5/22/25 (144A) \$	6,508,620	
84,700	Canadian Imperial Bank of Commerce (Zoom Video Communications, Inc.), 14.20% (N/A + 0 bps), 12/4/24	5,331,509	
76,400	Citigroup Global Markets Holdings, Inc. (Uber Technologies, Inc.), 13.89%, 2/25/25 (144A)	5,194,818	
112,600	Goldman Sachs International (Affirm Holdings, Inc.), 27.61%, 7/1/25	3,258,644	
217,200	Goldman Sachs International (Affirm Holdings, Inc.), 28.05%, 6/2/25	6,416,088	
161,600(i)	JP Morgan Structured Products BV (Zoom Video Communications, Inc.), 13.02%, 3/7/25	10,307,915	
57,300	Mizuho Markets Cayman LP (Zoom Video Communications, Inc.), 7/30/25	3,293,976	

The accompanying notes are an integral part of these financial statements.

)	Tioneer matt-Asset me	ome Fund   Annual Report   7/31/24			
able of Conter	<u>nts</u>				
Principal Amount USD (\$)			Va	lue	
		Software — (continued)			
	111,500	Wells Fargo Bank NA (Zoom Video Communications, Inc.), 11.58%, 6/10/25	\$	6,	741,290
	93,100	Wells Fargo Bank NA (Zoom Video Communications, Inc.), 12.36%, 3/18/25		5,8	848,542
		Total Software	:	\$5	52,901,402
		Speciality Chemicals — 0.2%			
	27,600	Goldman Sachs International (Air Products and Chemicals, Inc.), 9.96%, 4/29/25	\$	6,	778,146
		Total Speciality Chemicals		\$	6,778,146
		Speciality Industrial Machinery — 0.5%			
	78,200	Wells Fargo Bank NA (Generac Holdings Inc.), 15.00%, 2/25/25	\$	10,2	284,864
	51,000	Wells Fargo Bank NA (Generac Holdings, Inc.), 15.50%, 4/10/25		7,0	021,680
		Total Speciality Industrial Machinery	:	\$1	17,306,544
		Total Equity Linked Notes (Cost \$713,934,029)	\$	718	3,683,716
		U.S. GOVERNMENT AND AGENCY			
		OBLIGATIONS — 11.7% of Net Assets			
	3,351,636	Federal Home Loan Mortgage Corp., 2.500%, 2/1/51	\$	2,	873,244
	3,979,274	Federal Home Loan Mortgage Corp., 2.500%, 7/1/51		3,	,406,872
	1,682,555	Federal Home Loan Mortgage Corp., 2.500%, 11/1/51		1,	,439,967
	492,791	Federal Home Loan Mortgage Corp., 2.500%, 2/1/52			421,544
	585,843	Federal Home Loan Mortgage Corp., 3.000%, 8/1/50			521,701
	1,754,230	Federal Home Loan Mortgage Corp., 3.000%, 8/1/50		1,	,567,262
	2,154,375	Federal Home Loan Mortgage Corp., 3.000%, 8/1/52		1,	,915,912
	8,574,369	Federal Home Loan Mortgage Corp., 4.500%, 10/1/53		8,	,352,206
	7,560,153	Federal Home Loan Mortgage Corp., 5.000%, 5/1/53		7,	,458,800
	7,037,108	Federal Home Loan Mortgage Corp., 5.500%, 8/1/52		7,	,069,553
	8,299,796	Federal Home Loan Mortgage Corp., 5.500%, 4/1/53		8,	,317,899
	2,460,839	Federal Home Loan Mortgage Corp., 5.500%, 4/1/53		2,	,468,275

				200G=i4s8h	07h7msi	
PIONEER INVESTMENTS	Donnelley Financial	VDI-W10-PF-0638 2024.8.103 LSW PRABG0TV	01-Oct-2024 18:55 EST		844673 FIN2 1	1*
<b>ANNUAL REPORT (FUNDS</b>		ICB		img475ee2dc1	hte biu	0C
		_			Page 21	of 48

## Schedule of Investments | 7/31/24 (continued)

Principal
Amount
USD (\$)

)			Value
		U.S. GOVERNMENT AND AGENCY	
		OBLIGATIONS — (continued)	
	17,642,519	Federal Home Loan Mortgage Corp., 5.500%, 6/1/53	\$ 17,704,407
	19,714,769	Federal Home Loan Mortgage Corp., 5.500%, 6/1/53	19,768,332
	17,149,631	Federal Home Loan Mortgage Corp., 5.500%, 7/1/53	17,176,170
	13,475,702	Federal Home Loan Mortgage Corp., 5.500%, 9/1/53	13,530,035
	23,388,731	Federal Home Loan Mortgage Corp., 5.500%, 10/1/53	23,480,315
	4,719,765	Federal Home Loan Mortgage Corp., 5.500%, 12/1/53	4,735,068
	2,220,400	Federal Home Loan Mortgage Corp., 6.500%, 9/1/53	2,293,041
	1,402,007	Federal Home Loan Mortgage Corp., 6.500%, 9/1/53	1,452,033
	7,912,350	Federal Home Loan Mortgage Corp., 6.500%, 10/1/53	8,134,804
	7,756,773	Federal Home Loan Mortgage Corp., 6.500%, 10/1/53	8,032,066
	6,661,075	Federal National Mortgage Association, 2.500%, 8/1/50	5,731,732
	7,740,731	Federal National Mortgage Association, 2.500%, 5/1/51	6,635,405
	15,960,747	Federal National Mortgage Association, 2.500%, 11/1/51	13,704,202
	7,108,561	Federal National Mortgage Association, 2.500%, 11/1/51	6,100,698
	316,112	Federal National Mortgage Association, 2.500%, 1/1/52	270,535
	9,513,479	Federal National Mortgage Association, 2.500%, 2/1/52	8,127,762
	347,328	Federal National Mortgage Association, 3.000%, 4/1/51	308,679
	10,498,962	Federal National Mortgage Association, 3.000%, 11/1/51	9,291,773
	11,666,205	Federal National Mortgage Association, 4.500%, 5/1/53	11,295,600
	14,350,641	Federal National Mortgage Association, 5.000%, 4/1/53	14,135,721
	12,216,543	Federal National Mortgage Association, 5.000%, 8/1/53	12,184,437
	6,174,576	Federal National Mortgage Association, 5.500%, 8/1/52	6,185,510

The accompanying notes are an integral part of these financial statements.

ble of Contents		
Principal Amount USD (\$)		Value
	U.S. GOVERNMENT AND AGENCY OBLIGATIONS — (continued)	
845,93	3 Federal National Mortgage Association, 5.500%, 4/1/53	\$ 847,091
20,298,18	Federal National Mortgage Association, 5.500%, 8/1/53	20,352,590
10,677,87	2 Federal National Mortgage Association, 5.500%, 8/1/53	10,708,688
7,926,23	9 Federal National Mortgage Association, 5.500%, 9/1/53	7,940,221
28,598,74	Federal National Mortgage Association, 5.500%, 9/1/53	28,671,348
34,186,78	3 Federal National Mortgage Association, 5.500%, 9/1/53	34,295,875
28,446,37	2 Federal National Mortgage Association, 5.500%, 10/1/53	28,513,092
1,884,91	Federal National Mortgage Association, 5.500%, 1/1/54	1,891,835
2,575,40	3 Federal National Mortgage Association, 5.500%, 2/1/54	2,587,018
224,95	5 Federal National Mortgage Association, 6.500%, 2/1/53	230,743
3,303,65	5 Federal National Mortgage Association, 6.500%, 7/1/53	3,442,030
3,614,31	4 Federal National Mortgage Association, 6.500%, 7/1/53	3,769,176
5,010,74	Federal National Mortgage Association, 6.500%, 9/1/53	5,217,198
4,967,02	Federal National Mortgage Association, 6.500%, 9/1/53	5,160,921
4,283,11	4 Federal National Mortgage Association, 6.500%, 9/1/53	4,476,404
7,318,56	4 Federal National Mortgage Association, 6.500%, 10/1/53	7,582,604
	TOTAL U.S. GOVERNMENT AND AGENCY OBLIGATIONS (Cost \$414,885,670)	\$ 421,778,394

PIONEER INVESTMENTS	Donnelley Financial	VDI-W10-PF-0638 LSW PRABGOTV	01-Oct-2024 18:55 EST		844673 FIN2 1	1*
<b>ANNUAL REPORT (FUNDS</b>		ICB		img475ee2dc1	hte biu	0C
					Page 22	of 48

Principal Amount USD (\$)			Value
		SHORT TERM INVESTMENTS — 3.0% of	
		Net Assets	
		Repurchase Agreements — 2.5%	
	67,500,000	Bank of America, 5.33%, dated 7/31/2024,	
		to be purchased on 8/1/2024 for \$67,509,994,	
		collateralized by the following:	
		\$66,360,665, U.S. Treasury Bond, 2.75%, 11/15/2042,	
		\$1,268,437, U.S. Treasury Strip Coupon, 5/15/2045,	
		\$1,220,899, U.S. Treasury Strip Principal, 11/15/2042	\$ 67,500,000
	25,810,000	Bank of America, 5.34%, dated 7/31/2024,	
		to be purchased on 8/1/2024 for \$25,813,828,	
		collateralized by the following:	
		\$24,815,019, Federal Home Loan Mortgage Corporation, 4.51%–6.27%,	
		4/1/2046-5/1/2054, \$1,511,183, Federal National Mortgage Association, 3.70%, 9/1/2034	25,810,000
		$\phi$ 1,5 11,105, Federal National Wortgage Association, 5.70 %, 5/1/2054	
		Farrian Traceum Obligations 0.20/	\$ 93,310,000
EGP	605 475 000(i)(i)	Foreign Treasury Obligations — 0.3% Egypt Treasury Bills, 25.951%, 6/3/25	\$ 10,224,481
EGF	605,475,000(i)(j)	Egypt Treasury Bills, 23.931%, 0/3/23	
			\$ 10,224,481
Shares			
		Open-End Fund — 0.2%	
	7,130,754(k)	Dreyfus Government Cash Management,	\$ 7.130.754
		Institutional Shares, 5.21%	
			\$ 7,130,754
		TOTAL SHORT TERM INVESTMENTS	
		(Cost \$111,033,867)	\$ 110,665,235
		TOTAL INVESTMENTS IN UNAFFILIATED ISSUERS — 98.6% (Cost \$3,245,625,136)	\$3,573,974,595
		OTHER ASSETS AND LIABILITIES — 1.4%	\$ 49,745,690
		NET ASSETS — 100.0%	\$3,623,720,285

34	Pioneer Multi-Asset Income Fund   Annual Report   7/31/24
Table of Content	<u>§</u>
(A.D.R.)	American Depositary Receipts.
(C.V.A.)	Certificaaten van aandelen (Share Certificates).
(G.D.R.)	Global Depositary Receipts.
bps	Basis Points.
CMT	Constant Maturity Treasury Index.
REIT	Real Estate Investment Trust.
SOFR	Secured Overnight Financing Rate.
SOFR30A	Secured Overnight Financing Rate 30 Day Average.
(144A)	The resale of such security is exempt from registration under Rule 144A of the Securities Act of 1933. Such securities may be resold normally to qualified institutional buyers. At July 31, 2024, the value of these securities amounted to \$746,877,623, or 20.6% of net assets.
(a)	Floating rate note. Coupon rate, reference index and spread shown at July 31, 2024.
(b)	Non-income producing security.
(c)	Debt obligation initially issued at one coupon which converts to a higher coupon at a specific date. The rate shown is the rate at July 31, 2024.
(d)	The interest rate is subject to change periodically. The interest rate and/or reference index and spread shown at July 31, 2024.
(e)	Security is perpetual in nature and has no stated maturity date.
(f)	Issued as participation notes.
(g)	Issued as preference shares.
(h)	Security is in default.
(i)	Security issued with a zero coupon. Income is recognized through accretion of discount.
(j)	Rate shown represents yield-to-maturity.
(k)	Rate periodically changes. Rate disclosed is the 7-day yield at July 31, 2024.

				200G=i4s8h	07h7msl	
PIONEER INVESTMENTS	Donnelley Financial	VDI-W10-PF-0638 2024.8.103 LSW PRABGOTV	01-Oct-2024 18:55 EST		844673 FIN2 1	1*
<b>ANNUAL REPORT (FUNDS</b>		ICB		img475ee2dc1	hte biu	0C

Page 23 of 48

35

Senior secured floating rate loan interests in which the Fund invests generally pay interest at rates that are periodically re-determined by reference to a base lending rate plus a premium. These base lending rates are generally (i) the lending rate offered by one or more major European banks, such as LIBOR or SOFR, (ii) the prime rate offered by one or more major United States banks, (iii) the rate of a certificate of deposit or (iv) other base lending rates used by commercial lenders. The interest rate shown is the rate accruing at July 31, 2024.

Security is valued using significant unobservable inputs (Level 3).
---

† Amount rounds to less than 0.1%.

# Securities are restricted as to resale.			
Restricted Securities	Acquisition date	Cost	Value
Alamo Re	4/12/2023	\$ 1,500,000	\$ 1,501,500
Alamo Re	4/4/2024	500,000	506,005
Alamo Re	4/4/2024	250,000	250,723
Alturas Re 2021-3	7/1/2021	104,510	44,900
Alturas Re 2022-2	4/11/2023	_	1,967

The accompanying notes are an integral part of these financial statements.

#### Pioneer Multi-Asset Income Fund | Annual Report | 7/31/24

Table of Contents

### Schedule of Investments | 7/31/24 (continued)

Restricted Securities	Acquisition date	Cost	Value
Aquila Re	5/10/2023	\$ 500,000	\$ 510,000
Aquila Re	5/10/2023	250,000	256,250
Aquila Re	4/26/2024	500,000	497,25
Atlas Capital	5/17/2023	1,250,000	1,251,37
Atlas Re	5/24/2024	750,000	795,00
Bantry Re 2021	1/11/2021	_	7,50
Bantry Re 2024	2/1/2024	3,952,974	4,317,93
Berwick Re 2024-1	1/10/2024	1,500,000	1,591,224
Blue Ridge Re	11/14/2023	750,000	742,50
Blue Ridge Re	11/14/2023	1,250,000	1,254,26
Bonanza Re	12/15/2020	500,000	486,22
Bonanza Re	1/6/2023	250,000	252,00
Bonanza Re	7/25/2023	232,003	229,47
Cape Lookout Re	4/14/2023	1,752,749	1,767,50
Cape Lookout Re	3/12/2024	500,000	500,57
Carnoustie Re 2023	2/15/2023	_	187,20
Carnoustie Re 2024	1/17/2024	2,500,000	2,666,89
Cat Re 2001	11/14/2023	750,000	739,12
Citrus Re	4/27/2023	1,000,000	1,010,90
Cypress Re 2017	1/24/2017	2,353	7
Easton Re	5/16/2024	493,012	489,25
Eccleston Re 2023	7/13/2023	_	231,80
Eden Re II	12/14/2020	27,554	8,87
Eden Re II	1/25/2021	39,873	15,18
First Coast Re	3/24/2023	1,000,000	1,008,60
First Coast Re III Pte	3/4/2021	1,250,000	1,198,25
FloodSmart Re	2/23/2023	1,000,000	988,84
FloodSmart Re	2/29/2024	1,500,000	1,494,00
Four Lakes Re	12/22/2022	250,000	254,47
Four Lakes Re	12/8/2023	250,000	247,95
Four Lakes Re	12/8/2023	250,000	254,10
Galileo Re	12/4/2023	1,254,714	1,260,37
Galileo Re	12/4/2023	250,000	251,10
Gamboge Re	4/20/2023	_	35,40
Gamboge Re	5/9/2024	3,490,628	3,725,44
Gateway Re	2/3/2023	600,000	617,79
Gateway Re	3/11/2024	250,000	249,77
Gateway Re	3/11/2024	239,903	234,25
Gateway Re	6/24/2024	216,659	216,13
Gleneagles Re 2021	1/13/2021	9,150	5
Gullane Re 2024	2/14/2024	2,907,777	3,058,12
Harambee Re 2019	12/20/2018	_	3,15
Herbie Re	10/19/2020	500,000	472,20
High Point Re	12/1/2023	2,000,000	2,004,40

				200G=i4s8h0	07h7msl	
PIONEER INVESTMENTS	Donnelley Financial	VDI-W10-PF-0638 2024.8.103 LSW PRABG0TV	01-Oct-2024 18:55 EST		844673 FIN2 1	1*
<b>ANNUAL REPORT (FUNDS</b>		ICB		img475ee2dc1	hte biu	00
					Page 24	of 48
Integrity Re		3/23/202	3	2,000,000	2,011,8	860

The accompanying notes are an integral part of these financial statements.

#### 36

Pioneer Multi-Asset Income Fund | Annual Report | 7/31/24

Table of Contents

Restricted Securities	Acquisition date	Cost	Value
International Bank for Reconstruction & Development	4/3/2024	\$ 250,000	\$ 246,525
International Bank for Reconstruction & Development	5/1/2024	250,000	253,175
Isosceles Re 2024	7/9/2024	927,062	951,300
Isosceles Re 2024	7/9/2024	469,761	479,250
Isosceles Re 2024	7/9/2024	237,105	241,075
Kendall Re	4/22/2024	1,000,000	1,020,000
Kilimanjaro II Re	6/24/2024	250,000	252,050
Kilimanjaro II Re	6/24/2024	750,000	757,200
Kilimanjaro III Re	4/8/2021	250,000	236,150
Kilimanjaro III Re	4/8/2021	250,000	230,060
Kilimanjaro III Re	4/8/2021	250,000	244,900
Lightning Re	3/20/2023	2,022,690	2,021,000
Lion Rock Re 2021	12/30/2020	65,784	11,000
Locke Tavern Re	3/23/2023	1,300,000	1,292,460
LUKOIL PJSC	4/3/2020	3,354,083	_
Magnit PJSC	4/15/2020	12,536,598	_
Mangrove Risk Solutions	6/17/2024	224,653	230,675
Marlon Re	5/24/2024	250,000	249,750
Mayflower Re	6/21/2024	1,000,000	1,000,400
Merion Re 2021-2	12/28/2020	544,188	120,000
Merion Re 2024-1	1/11/2024	843,568	939,532
Merna Re II	4/5/2023	1,300,000	1,322,750
Merna Re II	4/5/2023	1,600,000	1,611,360
Merna Re II	5/8/2024	750,000	750,225
Merna Re II	5/8/2024	750,000	744,825
Merna Re II	5/8/2024	1,500,000	1,488,750
Mona Lisa Re	6/22/2021	500,000	482,650
Mona Lisa Re	12/30/2022	1,000,000	1,026,100
Mystic Re	12/12/2023	1,747,541	1,754,200
Mystic Re IV	6/9/2021	1,749,722	1,717,625
Mystic Re IV	6/9/2021	500,000	479,850
Oakmont Re 2024	5/23/2024	1,331,036	1,428,306
Old Head Re 2024	1/5/2024	183,891	229,764
Palm Re	4/4/2024	250,000	248,400
Pangaea Re 2024-1	2/27/2024	2,500,000	2,697,478
Pangaea Re 2024-3	7/26/2024	3,000,000	3,045,000
PI0047 2024-1	1/26/2024	5,232,987	5,561,560
PI0048 RE 2024	6/12/2024	2,527,350	2,745,704
PI0049 Aberystwyth	7/1/2024	1,968,187	2,034,086
PI0051-Cheltenham Re 2024	7/1/2024	786,503	827,651
Pine Valley Re 2024	1/17/2024	414,596	465,390
Purple Re	4/2/2024	500,000	494,500
Queen Street Re	5/12/2023	1,500,000	1,504,800
Residential Re	10/30/2020	1,000,742	962,600

The accompanying notes are an integral part of these financial statements.

Pioneer Multi-Asset Income Fund | Annual Report | 7/31/24

37

## Schedule of Investments | 7/31/24 (continued)

Restricted Securities	Acquisition date	Cos	t Value
Residential Re	10/28/2021	\$ 500,00	\$ 462,100
Residential Re	10/28/2021	750,00	0 699,675
Residential Re	11/22/2022	500,00	<b>)</b> 499,800
Residential Re	1/17/2023	246,77	3 238,525

PIONEER INVESTMENTS	Donnelley Financial	VDI-W10-PF-0638 2024.8.103 LSW PRABGOTV	01-Oct-2024 18:55 EST	844673 FIN2 1 1*
ANNUAL REPORT (FUNDS		ICB	img475ee2dc	1 HTE BIU OC
				Page 25 of 48
Residential Re		11/7/2023	3 1,250,000	1,206,125
Residential Re		11/7/2023	3 750,000	751,725
Rosneft Oil Co. PJSC		12/6/2019	9,625,119	_
Russian Federal Bond - OFZ		9/14/202	I 836,485	_
Russian Federal Bond - OFZ		9/14/202	I 888,826	_
Sakura Re		3/24/202	I 500,000	497,600
Sanders Re		5/24/2023	3 650,000	666,835
Sanders Re		1/16/2024	4 750,000	763,500
Sanders Re II		5/24/202	I 1,250,000	1,226,125
Sanders Re III		2/14/2023	3 766,584	772,480
Sanders Re III		3/24/2023	3 1,600,000	1,608,320
Sector Re V		12/4/2023	3,000,000	3,567,585
Solomon Re		6/12/2023	3 250,000	251,950
Sussex Re		1/27/2023	3 292,281	291,600
Sutter Re		6/6/2023	3 500,000	514,500
Thopas Re 2020		2/5/2020	) —	200
Thopas Re 2021		12/30/2020	) —	15,600
Thopas Re 2023		2/13/2023		_
Thopas Re 2024		2/2/2024	4 2,500,000	2,831,000
Topanga Re		10/5/2023	3 234,468	239,975
Torrey Pines Re		5/17/2024	4 250,000	254,225
Torrey Pines Re		5/17/2024	4 250,000	255,750
Torricelli Re 2021		7/1/202	ı —	7,500
Torricelli Re 2023		7/19/2023		33,250
Torricelli Re 2024		7/25/2024	\$3,000,000	3,077,430
Ursa Re		4/12/2023	3 1,000,000	1,013,000
Viribus Re 2019		12/27/2018		_
Viribus Re 2020		3/12/2020	) 101,920	33,200
Viribus Re 2023		1/8/2023	3 —	409,800
Viribus Re 2024		3/19/2024	4 333,333	401,766
Vitality Re XIII		3/6/2023	3 1,708,190	1,738,450
Vitality Re XIV		1/25/2023	3 3,250,000	3,298,750
Vitality Re XIV		1/25/2023	3 600,000	612,360
Walton Health Re 2019		7/18/2019	)	62,964
Walton Heath Re 2021		6/28/202	I 39,019	19
White Heron Re		8/30/2023	3 —	65,071
Woburn Re 2019		1/30/2019	68,648	82,591
X5 Retail Group NV (G.D.R.)		9/17/2020	) 1,738,218	_
Total Restricted Securities				\$114,551,165
% of Net assets				3.2%
				0.270

#### The accompanying notes are an integral part of these financial statements.

#### 38 Pioneer Multi-Asset Income Fund | Annual Report | 7/31/24

Table of Contents

### FORWARD FOREIGN CURRENCY EXCHANGE CONTRACTS

Currency Purchased	In Exchange for	Currency Sold	Deliver	Counterparty	Settlement Date	Unrealized Appreciation
TRY	455,000,000	USD	10,520,447	Goldman Sachs & Co.	1/30/25	\$ 765,070
USD	31,082,227	CNY	220,000,000	JPMorgan Chase Bank NA	8/22/24	355,836
USD	66,096,314	EUR	60,573,468	State Street Bank & Trust Co.	10/25/24	270,634
TOTAL FORWARD FOREIGN CURRENCY EXCHANGE CONTRACTS					\$1,391,540	

### FUTURES CONTRACTS

#### INDEX FUTURES CONTRACTS Number of

Contracts		Expiration	Notional	Market	Unrealized
Long	Description	Date	Amount	Value	Appreciation
1,663 Number of	U.S. 2 Year Note (CBT)	9/30/24	\$341,464,697	\$341,525,634	\$60,937 Unrealized
Contracts		Expiration	Notional	Market	Appreciation
Short	Description	Date	Amount	Value	(Depreciation)
280	NASDAQ 100 E-Mini	9/20/24	\$(111,699,678)	\$(109,229,400)	\$ 2,470,278

					2000-1100110		
<b>PIONEER IN</b>	<b>NVESTMENTS</b>	Donnelley Financial	VDI-W10-PF-0638 2024.8.103 LSW PRABGOTV	01-Oct-2024 18:55 EST		844673 FIN2 1	1*
<b>ANNUAL</b> R	EPORT (FUNDS		ICB		img475ee2dc1	hte biu	0C
						Page 26	of 48
1,706	S&P500 E-Mini	9/20/24	(469,383,893)	(474,097,400)		(4,713,507)	
			\$(581,083,571)	\$(583,326,800)		\$(2,243,229)	
TOTAL FUTU	RES CONTRACTS		\$(239,618,874)	\$(241,801,166)		\$(2,182,292)	

CBT Chicago Board of Trade.

Principal amounts are denominated in U.S. dollars ("USD") unless otherwise noted.

CNY— China Yuan RenminbiEGP— Egypt PoundEUR— EuroHUF— Hungary ForintIDR— Indonesian RupiahPHP— Philippines PesoRUB— Russia Ruble

TRY — Turkish Lira

- USD United States Dollar
- ZAR South Africa Rand

The accompanying notes are an integral part of these financial statements.

Pioneer Multi-Asset Income Fund | Annual Report | 7/31/24

39

Table of Contents

### Schedule of Investments | 7/31/24 (continued)

Purchases and sales of securities (excluding short-term investments and all derivative contracts except for options purchased) for the year ended July 31, 2024 were as follows:

	Purchases	Sales
Long-Term U.S. Government Securities	\$ 120,561,677	\$ 335,372,407
Other Long-Term Securities	\$2,426,218,645	\$1,447,931,747

At July 31, 2024, the net unrealized appreciation on investments based on cost for federal tax purposes of \$3,276,863,901 was as follows:

excess of value over tax cost	\$ 438,491,135	
Aggregate gross unrealized depreciation for all investments in which there is an		
excess of tax cost over value	(141,208,763)	
Net unrealized appreciation	\$ 297,282,372	

Various inputs are used in determining the value of the Fund's investments. These inputs are summarized in the three broad levels below.

Level – unadjusted quoted prices in active markets for identical securities.

Level – other significant observable inputs (including quoted prices for similar securities, interest rates, prepayment speeds, credit risks, etc.). See Notes to Financial Statements — Note 1A.

Level – significant unobservable inputs (including the Adviser's own assumptions in determining fair value of investments). See Notes 3 to Financial Statements — Note 1A.

The following is a summary of the inputs used as of July 31, 2024 in valuing the Fund's investments:

	Level 1	Level 2	Level 3	Total
Senior Secured Floating Rate Loan Interests	\$ —	\$ 10,251,321	\$ —	\$ 10,251,321
Common Stocks				
Construction & Engineering	_	16,324	_	16,324
Consumer Staples Distribution & Retail	_	_	*	*
Oil, Gas & Consumable Fuels	284,342,585	_	*	284,342,585
All Other Common Stocks	1,370,838,463	_	_	1,370,838,463
Asset Backed Securities	_	97,440,588	180,000	97,620,588
Collateralized Mortgage Obligations	_	105,852,719	_	105,852,719
Commercial Mortgage-Backed Securities	_	30,124,402	_	30,124,402
Convertible Corporate Bonds	_	28,954,848	_	28,954,848

40	Pioneer Multi-Asset Income Fund   Annual Report   7/31/24
Table of Conte	nts

	Level 1	Level 2	Level 3	Total
Corporate Bonds	\$ —	\$ 235,515,576	\$ —	\$ 235,515,576

PIONEER INVESTMENTS Do	nnelley Financial	VDI-W10-PF-06 2024.8.103	<sup>38</sup> LSW PRABGOTV		2024 18:55 EST		844673 FIN2 1	1*
ANNUAL REPORT (FUNDS	.,	102 101 100	ICB			img475ee2dc1	hte biu	0C
							Page 27	of 48
Rights/Warrants		_	470	),667	_		470,667	
Insurance-Linked Securities								
Collateralized Reinsurance								
Multiperil – U.S.		—		_	6,655,288		6,655,288	
Multiperil – Worldwide		_		_	5,423,181		5,423,181	
Windstorm – North Carolina		_		_	1,671,625	j	1,671,625	
Windstorm – U.S.		—		_	4,779,790	1	4,779,790	
Windstorm – U.S. Multistate		—		_	65,071		65,071	
Windstorm – U.S. Regional		_		_	1,428,306	;	1,428,306	
Reinsurance Sidecars								
Multiperil – U.S.		_		_	190,357		190,357	
Multiperil – Worldwide		—		_	28,277,847	,	28,277,847	
All Other Insurance-Linked Securities		—	66,05	9,700	—		66,059,700	
Foreign Government Bonds								
Russia		—		_	*		*	
All Other Foreign Government Bonds		—	33,39	5,670	—		33,395,670	
Closed-End Fund	1	0,912,922		_	_		10,912,922	
Equity Linked Notes		_	718,68	3,716	_		718,683,716	
U.S. Government and Agency Obligations	3	—	421,77	8,394	—		421,778,394	
Repurchase Agreements		—	93,31	0,000	—		93,310,000	
Foreign Treasury Obligations		—	10,22	4,481	—		10,224,481	
Open-End Fund		7,130,754		—	_		7,130,754	
Total Investments in Securities	\$1,67	73,224,724	\$1,852,07	78,406	\$48,671,46	5 \$	3,573,974,595	
Other Financial Instruments								
Net unrealized appreciation on forward f currency exchange contracts	oreign \$	_	\$ 1,39	1,540	\$ —	\$	1,391,540	
Net unrealized depreciation on futures of		2,182,292)	. ,	_	·		(2,182,292)	
Total Other Financial Instruments	\$ (	2,182,292)	\$ 1,39	1,540	\$ —	\$	(790,752)	
* Securities valued at \$0								

\* Securities valued at \$0.

Transfers are calculated on the beginning of period values. During the year ended July 31, 2024, a security valued at \$200,250 was transferred from Level 2 to Level 3, due to valuing the security using unobservable inputs. There were no other transfers in or out of Level 3 during the period.

The accompanying notes are an integral part of these financial statements.

	Pioneer Multi-Asset Income Fund   Annual Report   7/31/24	41
Table of Contents		

## Statement of Assets and Liabilities | 7/31/24

ASSETS:	
Investments in unaffiliated issuers, at value (cost \$3,245,625,136)	\$3,573,974,595
Foreign currencies, at value (cost \$3,400,723)	3,406,729
Futures collateral	23,182,470
Due from broker for futures	12,132,624
Unrealized appreciation on forward foreign currency exchange contracts	1,391,540
Receivables —	
Investment securities sold	22,311,815
Fund shares sold	11,570,620
Dividends	5,230,108
Interest	12,841,722
Other assets	49,085
Total assets	\$3,666,091,308
LIABILITIES:	
Overdraft due to custodian	\$ 943,266
Payables —	
Investment securities purchased	18,010,912
Fund shares repurchased	10,386,111
Distributions	239,481
Trustees' fees	15,500
Collateral due to broker for forward foreign currency exchange contracts	1,100,000
Variation margin for futures contracts	10,362,621
Management fees	226,708
Administrative expenses	51,590
Distribution fees	66,760
Accrued expenses	968,074

PIONEER INVESTMENTS	Donnelley Financial	VDI-W10-PF-0638 2024.8.103 LSW PRABGOTV	01-Oct-2024 18:55 EST		844673 FIN	<b>N2 1</b>	1*
ANNUAL REPORT (FUNDS		ICB		img475ee2dc1	HTE	BIU	00
					Pag	je 28 d	of 48
Total liabilities					\$ 42,	371,02	23
NET ASSETS:							
Paid-in capital					\$3,627,	942,48	88
Distributable earnings (loss)					(4,2	222,20	)3)
Net assets					\$3,623,	720,28	85
NET ASSET VALUE PER SHARE:							
No par value (unlimited number of s	hares authorized)						
Class A (based on \$639,409,645/	54,461,362 shares)				\$	11.	74
Class C (based on \$334,211,091/	28,580,224 shares)				\$	11.6	69
Class K (based on \$132,610,097/	10,986,803 shares)				\$	12.0	07
Class R (based on \$1,069,543/91	,148 shares)				\$	11.	73
Class Y (based on \$2,516,419,90	9/215,168,035 shares)				\$	11.	70
MAXIMUM OFFERING PRICE PER	SHARE:						
Class A (based on \$11.74 net ass	et value per share/100	%-4 50% maximum sales char	ne)		\$	12.2	29

The accompanying notes are an integral part of these financial statements.

42 Pioneer Multi-Asset Income Fund | Annual Report | 7/31/24

Table of Contents

### Statement of Operations FOR THE YEAR ENDED 7/31/24

INIV/C	CTME	NIT IN	COME:
	3 I IVIE		COME.

Interest from unaffiliated issuers (net of foreign taxes withheld \$(25,565))	\$153,680,209	
Dividends from unaffiliated issuers (net of foreign taxes withheld \$4,341,612)	65,041,012	
Total Investment Income	,,	\$218,721,221
EXPENSES:		
Management fees	\$ 13,905,080	
Administrative expenses	634,381	
Transfer agent fees		
Class A	217,856	
Class C	160,578	
Class K	77	
Class R	946	
Class Y	2,071,100	
Distribution fees		
Class A	1,357,435	
Class C	2,872,860	
Class R	5,201	
Shareholder communications expense	115,731	
Custodian fees	164,227	
Registration fees	351,081	
Professional fees	256,882	
Printing expense	53,174	
Officers' and Trustees' fees	186,861	
Insurance expense	39,610	
Miscellaneous	425,022	
Total expenses		\$ 22,818,102
Net investment income		\$195,903,119
REALIZED AND UNREALIZED GAIN (LOSS) ON INVESTMENTS:		
Net realized gain (loss) on:		
Investments in unaffiliated issuers	\$ 25,211,311	
Class actions	243,368	
Forward foreign currency exchange contracts	(793,894)	
Futures contracts	(91,319,988)	
Other assets and liabilities denominated in foreign currencies	(203,391)	\$(66,862,594)
Change in net unrealized appreciation (depreciation) on:		
Investments in unaffiliated issuers	\$201,532,474	
Forward foreign currency exchange contracts	1,391,540	
Futures contracts	16,085,793	
Other assets and liabilities denominated in foreign currencies	(189,848)	\$218,819,959
Net realized and unrealized gain (loss) on investments		\$151,957,365
Net increase in net assets resulting from operations		\$347,860,484

				200G=i4s8h	J7h7msl	
PIONEER INVESTMENTS	Donnelley Financial	VDI-W10-PF-0638 2024.8.103 LSW PRABG0TV	01-Oct-2024 18:55 EST		844673 FIN2 1	1*
<b>ANNUAL REPORT (FUNDS</b>		ICB		img475ee2dc1	hte biu	0C

Page 29 of 48

43

The accompanying notes are an integral part of these financial statements.

Pioneer Multi-Asset Income Fund	Annual Report 7/31/24
---------------------------------	-----------------------

Table of Contents

## **Statements of Changes in Net Assets**

	Year Ended 7/31/24	Year Ended 7/31/23
FROM OPERATIONS:		
Net investment income (loss)	\$ 195,903,119	\$ 146,615,483
Net realized gain (loss) on investments	(66,862,594)	(101,301,896)
Change in net unrealized appreciation (depreciation) on investments	218,819,959	153,218,797
Net increase in net assets resulting from operations	\$ 347,860,484	\$ 198,532,384
DISTRIBUTIONS TO SHAREHOLDERS:		
Class A (\$0.83 and \$0.63 per share, respectively)	\$ (39,611,131)	\$ (25,497,137)
Class C (\$0.74 and \$0.55 per share, respectively)	(18,783,070)	(12,769,214)
Class K (\$0.88 and \$0.68 per share, respectively)	(9,211,437)	(6,960,933)
Class R (\$0.79 and \$0.60 per share, respectively)	(72,410)	(50,189)
Class Y (\$0.85 and \$0.65 per share, respectively)	(151,839,491)	(82,359,534)
Total distributions to shareholders	\$ (219,517,539)	\$ (127,637,007)
FROM FUND SHARE TRANSACTIONS:		
Net proceeds from sales of shares	\$1,440,148,206	\$1,255,867,301
Reinvestment of distributions	217,389,056	126,852,760
Cost of shares repurchased	(722,971,113)	(651,211,343)
Net increase in net assets resulting from Fund share transactions	\$ 934,566,149	\$ 731,508,718
Net increase in net assets	\$1,062,909,094	\$ 802,404,095
NET ASSETS:		
Beginning of year	\$2,560,811,191	\$1,758,407,096
End of year	\$3,623,720,285	\$2,560,811,191

The accompanying notes are an integral part of these financial statements.

#### 44 Pioneer Multi-Asset Income Fund | Annual Report | 7/31/24

	Year Ended	Year Ended	Year Ended	Year Ended
	7/31/24	7/31/24	7/31/23	7/31/23
	Shares	Amount	Shares	Amount
Class A				
Shares sold	16,404,204	\$ 185,859,536	13,614,271	\$ 150,475,084
Reinvestment of distributions	3,453,096	39,085,826	2,296,769	25,299,143
Less shares repurchased	(8,874,471)	(100,352,108)	(9,220,100)	(101,358,676)
Net increase	10,982,829	\$ 124,593,254	6,690,940	\$ 74,415,551
Class C				
Shares sold	9,465,486	\$ 106,825,813	5,901,728	\$ 65,091,251
Reinvestment of distributions	1,658,481	18,697,055	1,163,826	12,765,742

PIONEER INVESTMENTS	Donnelley Financial	VDI-W10-PF-0638 2024.8.103 LSW PRABG0TV	01-Oct-2024 18:55 EST	84467	3 FIN2 1	1*
ANNUAL REPORT (FUNDS	· · ·	ICB		img475ee2dc1	HTE BIU	0C
					Page 30	of 48
Less shares repurchased	(6,312,772)	(71,100,436)	) (6,403,436)		(70,277,8	389)
Net increase	4,811,195	\$ 54,422,432	2 662,118	\$	5 7,579,	,104
Class K						
Shares sold	1,162,226	\$ 13,518,636	6 403,320	\$	4,615,	,552
Reinvestment of distributions	777,644	9,047,403	609,865		6,900,	,872
Less shares repurchased	(1,226,713)	(14,282,092)	) (1,256,261)		(14,155,2	284)
Net increase (decrease)	713,157	\$ 8,283,947	(243,076)	\$	(2,638,8	360)
Class R						
Shares sold	23,477	\$ 263,136	5 51,848	\$	568,	,684
Reinvestment of distributions	6,389	72,256	6 4,534		49,	,942
Less shares repurchased	(39,471)	(443,494)	) (27,662)		(304,8	368)
Net increase						
(decrease)	(9,605)	\$ (108,102)	) 28,720	\$	; 313,	,758
Class Y						
Shares sold	100,662,446	\$1,133,681,085	5 94,190,114	\$	51,035,116,	,730
Reinvestment of distributions	13,333,554	150,486,516	6 7,445,204		81,837,	,061
Less shares repurchased	(47,730,938)	(536,792,983)	) (42,488,849)		(465,114,6	ð26)
Net increase	66,265,062	\$ 747,374,618	3 59,146,469	\$	651,839,	,165

The accompanying notes are an integral part of these financial statements.

able of Contents										
inancial Highlights										
	Ye			ar	Ye		Ye		Ye	
		nded 31/24		ided 31/23		ided 31/22		nded 31/21		ided 31/20
		51/24		51/25		<b>)</b>  /22		51/21		51/20
Class A Net asset value, beginning of period	\$	11.32	\$	10.98	\$	11.67	\$	10.17	\$	10.79
Increase (decrease) from investment operations:	Ψ	11.02	Ψ	10.00	Ψ	11.07	Ψ	10.17	Ψ	10.10
Net investment income (loss) (a)	\$	0.73	\$	0.73	\$	0.63	\$	0.65	\$	0.62
Net realized and unrealized gain (loss) on investments	Ψ	0.52	Ψ	0.24	Ψ	(0.67)	Ŷ	1.41	Ψ	(0.60)
Net increase (decrease) from investment operations	\$	1.25	\$	0.97	\$	(0.04)	\$	2.06	\$	0.02
Distributions to shareholders:						. ,				
Net investment income	\$	(0.83)	\$	(0.63)	\$	(0.65)	\$	(0.56)	\$	(0.64)
Total distributions	\$	(0.83)	\$	(0.63)	\$	(0.65)	\$	(0.56)	\$	(0.64)
Net increase (decrease) in net asset value	\$	0.42	\$	0.34	\$	(0.69)	\$	1.50	\$	(0.62)
Net asset value, end of period	\$	11.74	\$	11.32	\$	10.98	\$	11.67	\$	10.17
Total return (b)		11.56%(c)		9.19%		(0.43)%		20.66%		0.28%
Ratio of net expenses to average net assets		0.83%		0.85%		0.85%		0.85%		0.85%
Ratio of net investment income (loss) to average net										
assets		6.50%		6.62%		5.51%		5.82%		6.01%
Portfolio turnover rate		62%		74%		73%		106%		126%
								56,626		10,126

(a) The per-share data presented above is based on the average shares outstanding for the period presented.

(b) Assumes initial investment at net asset value at the beginning of each period, reinvestment of all distributions, the complete redemption of the investment at net asset value at the end of each period and no sales charges. Total return would be reduced if sales charges were taken into account.

0.83%

6.50%

0.86%

6.61%

0.85%

5.51%

0.88%

5.79%

0.89%

5.97%

(c) For the year ended July 31, 2024, the Fund's total return includes gains in settlement of class action lawsuits. The impact on Class A's total return was less than 0.005%.

by the Adviser and no reduction for fees paid indirectly:

Net investment income (loss) to average net assets

Total expenses to average net assets

#### 5

## PIONEER INVESTMENTS Donnelley Financial VDI-W10-PF-0633 2024.8.103 LSW PRABGOTV 01-Oct-2024 18:55 EST 844673 FIN2 1 1\* ANNUAL REPORT (FUNDS ICB img475ee2dc1 HTE BIU 0C

HTE BIU 0C Page 31 of 48

#### 46 Pioneer Multi-Asset Income Fund | Annual Report | 7/31/24

Table of Contents

	Er	ear nded 31/24	Er	ar 1ded 31/23	Er	ar 1ded 31/22	Er	ear nded 31/21	Er	ear nded 31/20
Class C										
Net asset value, beginning of period	\$	11.28	\$	10.94	\$	11.63	\$	10.13	\$	10.76
Increase (decrease) from investment operations:										
Net investment income (loss) (a)	\$	0.64	\$	0.64	\$	0.54	\$	0.56	\$	0.54
Net realized and unrealized gain (loss) on investments		0.51		0.25		(0.67)		1.41		(0.61)
Net increase (decrease) from investment operations	\$	1.15	\$	0.89	\$	(0.13)	\$	1.97	\$	(0.07)
Distributions to shareholders:										
Net investment income	\$	(0.74)	\$	(0.55)	\$	(0.56)	\$	(0.47)	\$	(0.56)
Total distributions	\$	(0.74)	\$	(0.55)	\$	(0.56)	\$	(0.47)	\$	(0.56)
Net increase (decrease) in net asset value	\$	0.41	\$	0.34	\$	(0.69)	\$	1.50	\$	(0.63)
Net asset value, end of period	\$	11.69	\$	11.28	\$	10.94	\$	11.63	\$	10.13
Total return (b)		10.64%(c)		8.38%		(1.20)%		19.78%		(0.62)%
Ratio of net expenses to average net assets		1.60%		1.62%		1.61%		1.64%		1.65%
Ratio of net investment income (loss) to average net										
assets		5.73%		5.85%		4.72%		5.04%		5.20%
Portfolio turnover rate		62%		74%		73%		106%		126%
Net assets, end of period (in thousands)	\$3	34,211	\$2	68,091	\$2	52,795	\$2	296,575	\$3	12,559
Ratios with no waiver of fees and assumption of expenses by the Adviser and no reduction for fees paid indirectly:										
Total expenses to average net assets		1.60%		1.62%		1.61%		1.64%		1.66%
Net investment income (loss) to average net assets		5.73%		5.85%		4.72%		5.04%		5.19%

(a) The per-share data presented above is based on the average shares outstanding for the period presented.

(b) Assumes initial investment at net asset value at the beginning of each period, reinvestment of all distributions, the complete redemption of the investment at net asset value at the end of each period and no sales charges. Total return would be reduced if sales charges were taken into account.

(c) For the year ended July 31, 2024, the Fund's total return includes gains in settlement of class action lawsuits. The impact on Class C's total return was less than 0.005%.

The accompanying notes are an integral part of these financial statements.

Pioneer Multi-Asset Income Fund | Annual Report | 7/31/24 47

PIONEER INVESTMENTS Donnelley Financial	VDI-W 2024.8	/10-PF-0638 LSWP	RABG	OTV C	01-Oct-202	4 18:55 EST			84	4673 FIN2 1	1
ANNUAL REPORT (FUNDS		ICB						img475ee2dc1		HTE BIU	0
										Page 32	. of
	Yea	ar	Ye	ar	Ye	ar	Ye	ear	Ye	ar	
	En	ded	En	ded	En	ded	Er	nded	En	nded	
	7/3	51/24	7/3	81/23	7/3	31/22	7/:	31/21	7/3	31/20	
Class K											
Net asset value, beginning of period	\$	11.64	\$	11.28	\$	12.02	\$	10.47	\$	11.12	
Increase (decrease) from investment operations:											
Net investment income (loss) (a)	\$	0.79	\$	0.78	\$	0.69	\$	0.70	\$	0.67	
Net realized and unrealized gain (loss) on investments		0.52		0.26		(0.73)		1.46		(0.63)	
Net increase (decrease) from investment operations	\$	1.31	\$	1.04	\$	(0.04)	\$	2.16	\$	0.04	
Distributions to shareholders:											
Net investment income	\$	(0.88)	\$	(0.68)	\$	(0.70)	\$	(0.61)	\$	(0.69)	
Total distributions	\$	(0.88)	\$	(0.68)	\$	(0.70)	\$	(0.61)	\$	(0.69)	
Net increase (decrease) in net asset value	\$	0.43	\$	0.36	\$	(0.74)	\$	1.55	\$	(0.65)	
Net asset value, end of period	\$	12.07	\$	11.64	\$	11.28	\$	12.02	\$	10.47	
Total return (b)		11.84%(c)		9.58%	6	(0.42)%		21.05%		0.44%	
Ratio of net expenses to average net assets		0.54%		0.56%	6	0.55%		0.57%		0.58%	
Ratio of net investment income (loss) to average net											
assets		6.79%		6.92%	6	5.79%		6.07%		6.30%	
Portfolio turnover rate		62%		74%	6	73%		106%		126%	
Net assets, end of period (in thousands)	\$13	32,610	\$1	19,558	\$1	18,667	\$1	39,556	\$1	21,281	
Ratios with no waiver of fees and assumption of expenses											
by the Adviser and no reduction for fees paid indirectly:											
Total expenses to average net assets		0.54%		0.56%	6	0.55%		0.57%		0.58%	
Net investment income (loss) to average net assets		6.79%		6.92%	6	5.79%		6.07%		6.30%	

(a) The per-share data presented above is based on the average shares outstanding for the period presented.

(b) Assumes initial investment at net asset value at the beginning of each period, reinvestment of all distributions and the complete redemption of the investment at net asset value at the end of each period.

(c) For the year ended July 31, 2024, the Fund's total return includes gains in settlement of class action lawsuits. The impact on Class K's total return was less than 0.005%.

#### The accompanying notes are an integral part of these financial statements.

#### 48 Pioneer Multi-Asset Income Fund | Annual Report | 7/31/24

	Year Ended 7/31/24	Year Ended 7/31/23	Year Ended 7/31/22	Year Ended 7/31/21	Year Ended 7/31/20
Class R					
Net asset value, beginning of period	\$11.32	\$10.98	\$11.64	\$10.19	\$10.83
Increase (decrease) from investment operations:					
Net investment income (loss) (a)	\$ 0.70	\$ 0.69	\$ 0.59	\$ 0.53	\$ 0.53
Net realized and unrealized gain (loss) on investments	0.50	0.25	(0.66)	1.40	(0.60)
Net increase (decrease) from investment operations	\$ 1.20	\$ 0.94	\$ (0.07)	\$ 1.93	\$ (0.07)
Distributions to shareholders:					
Net investment income	\$(0.79)	\$(0.60)	\$(0.59)	\$(0.48)	\$(0.57)
Total distributions	\$ (0.79)	\$ (0.60)	\$(0.59)	\$(0.48)	\$(0.57)
Net increase (decrease) in net asset value	\$ 0.41	\$ 0.34	\$ (0.66)	\$ 1.45	\$(0.64)
Net asset value, end of period	\$11.73	\$11.32	\$10.98	\$11.64	\$10.19
Total return (b)	11.10%(c)	8.84%	(0.71)%	19.27%	0.57%
Ratio of net expenses to average net assets	1.16%	1.20%	1.18%	1.80%	1.63%

PIONEER INVESTMENTS	Donnelley Financial	VDI-W10-PF-0638 2024.8.103 LSW PRABGOTV	01-Oct-2024	18:55 EST		844673 FIN2 1	1*
ANNUAL REPORT (FUNDS		ICB			img475ee2dc1	hte biu	0C
						Page 33	of 48
Ratio of net investment income (los	ss) to average net assets	s 6.20%	6.26%	5.18%	4.82%	5.13%	
Portfolio turnover rate		62%	74%	73%	106%	126%	
Net assets, end of period (in thousa	ands)	\$1,070	\$1,140	\$ 791	\$ 643	\$1,470	
Ratios with no waiver of fees and a Adviser and no reduction for fees		by the					
Total expenses to average net asse	ets	1.16%	1.20%	1.18%	1.80%	1.63%	
Net investment income (loss) to ave	erage net assets	6.20%	6.26%	5.18%	4.82%	5.13%	

(a) The per-share data presented above is based on the average shares outstanding for the period presented.

(b) Assumes initial investment at net asset value at the beginning of each period, reinvestment of all distributions and the complete redemption of the investment at net asset value at the end of each period.

(c) For the year ended July 31, 2024, the Fund's total return includes gains in settlement of class action lawsuits. The impact on Class R's total return was less than 0.005%.

The accompanying notes are an integral part of these financial statements.

Pioneer Multi-Asset Income Fund | Annual Report | 7/31/24 49

#### Table of Contents

### Financial Highlights (continued)

		ar ded 1/24		ar ded 1/23	Er	ar Ided 31/22	Er	ear nded 31/21		ar Ided 31/20
Class Y										
Net asset value, beginning of period	\$	11.28	\$	10.94	\$	11.63	\$	10.13	\$	10.77
Increase (decrease) from investment operations:										
Net investment income (loss) (a)	\$	0.76	\$	0.75	\$	0.65	\$	0.67	\$	0.64
Net realized and unrealized gain (loss) on										
investments		0.51		0.24		(0.67)		1.41		(0.62)
Net increase (decrease) from investment										
operations	\$	1.27	\$	0.99	\$	(0.02)	\$	2.08	\$	0.02
Distributions to shareholders:										
Net investment income	\$	(0.85)	\$	(0.65)	\$	(0.67)	\$	(0.58)	\$	(0.66)
Total distributions	\$	(0.85)	\$	(0.65)	\$	(0.67)	\$	(0.58)	\$	(0.66)
Net increase (decrease) in net asset value	\$	0.42	\$	0.34	\$	(0.69)	\$	1.50	\$	(0.64)
Net asset value, end of period	\$	11.70	\$	11.28	\$	10.94	\$	11.63	\$	10.13
Total return (b)		11.80%(c)		9.42%		(0.24)%		20.97%		0.27%
Ratio of net expenses to average net assets		0.64%		0.65%		0.65%		0.65%		0.65%
Ratio of net investment income (loss) to average net										
assets		6.70%		6.80%		5.71%		6.01%		6.20%
Portfolio turnover rate		62%		74%		73%		106%		126%
Net assets, end of period (in thousands)	\$2,	516,420	\$1,	679,726	\$9	82,169	\$7	79,755	\$5	86,958
Ratios with no waiver of fees and assumption of expenses by the Adviser and no reduction for fees paid indirectly:										
Total expenses to average net assets		0.64%		0.66%		0.66%		0.67%		0.68%
Net investment income (loss) to average net assets		6.70%		6.79%		5.70%		5.99%		6.17%

(a) The per-share data presented above is based on the average shares outstanding for the period presented.

(b) Assumes initial investment at net asset value at the beginning of each period, reinvestment of all distributions and the complete redemption of the investment at net asset value at the end of each period.

(c) If the Fund had not recognized gains in settlement of class action lawsuits during the year ended July 31, 2024, the total return would have been 11.71%.

				200G=i4s8h	D7h7msl	
PIONEER INVESTMENTS	Donnelley Financial	VDI-W10-PF-0638 LSW PRABGOTV	01-Oct-2024 18:55 EST		844673 FIN2 1	1*
<b>ANNUAL REPORT (FUNDS</b>		ICB		img475ee2dc1	hte biu	0C
					Page 34	of 48

The accompanying notes are an integral part of these financial statements.

50 Pioneer Multi-Asset Income Fund | Annual Report | 7/31/24

Table of Contents

### Notes to Financial Statements | 7/31/24

#### 1. Organization and Significant Accounting Policies

Pioneer Multi-Asset Income Fund (the "Fund") is one of four portfolios comprising Pioneer Series Trust IV (the "Trust"), a Delaware statutory trust. The Fund is registered under the Investment Company Act of 1940, as amended (the "1940 Act"), as a diversified, open-end management investment company. The investment objective of the Fund is to seek a high level of current income to the extent consistent with a relatively high level of stability of principal.

The Fund offers five classes of shares designated as Class A, Class C, Class K, Class R and Class Y shares. Each class of shares represents an interest in the same portfolio of investments of the Fund and has identical rights (based on relative net asset values) to assets and liquidation proceeds. Share classes can bear different rates of class-specific fees and expenses, such as transfer agent and distribution fees. Differences in class-specific fees and expenses will result in differences in net investment income and, therefore, the payment of different dividends from net investment income earned by each class. The Amended and Restated Declaration of Trust of the Trust gives the Board of Trustees the flexibility to specify either per-share voting or dollar-weighted voting when submitting matters for shareholder approval. Under per-share voting, each share of a class of the Fund is entitled to one vote. Under dollar-weighted voting, a shareholder's voting power is determined not by the number of shares owned, but by the dollar value of the shares on the record date. Each share class has exclusive voting rights with respect to matters affecting only that class, including with respect to the distribution plan for that class. There is no distribution plan for Class K or Class Y shares.

Amundi Asset Management US, Inc., an indirect, wholly owned subsidiary of Amundi and Amundi's wholly owned subsidiary, Amundi USA, Inc., serves as the Fund's investment adviser (the "Adviser"). Amundi Distributor US, Inc., an affiliate of the Adviser, serves as the Fund's distributor (the "Distributor").

The Fund is required to comply with Rule 18f-4 under the 1940 Act, which governs the use of derivatives by registered investment companies. Rule 18f-4 permits funds to enter into derivatives transactions (as defined in Rule 18f-4) and certain other transactions notwithstanding the restrictions on the issuance of "senior securities" under Section 18 of the 1940 Act. In accordance with Rule 18f-4, the Fund has established and maintains a comprehensive derivatives risk management program, has

Pioneer Multi-Asset Income Fund | Annual Report | 7/31/24

51

#### Table of Contents

appointed a derivatives risk manager and complies with a relative or absolute limit on fund leverage risk calculated based on value-at-risk ("VaR").

The Fund is an investment company and follows investment company accounting and reporting guidance under U.S. Generally Accepted Accounting Principles ("U.S. GAAP"). U.S. GAAP requires the management of the Fund to make estimates and assumptions that affect the reported amounts of assets and liabilities, the disclosure of contingent assets and liabilities at the date of the financial statements, and the reported amounts of income, expenses and gain or loss on investments during the reporting period. Actual results could differ from those estimates.

The following is a summary of significant accounting policies followed by the Fund in the preparation of its financial statements:

				200G=i4s8h07h7msl						
PIONEER INVESTMENTS	Donnelley Financial	VDI-W10-PF-0638 2024.8.103 LSW PRABGOTV	01-Oct-2024 18:55 EST		844673 FIN2 1	1*				
<b>ANNUAL REPORT (FUNDS</b>		ICB		img475ee2dc1	hte biu	0C				
					Page 35	of 48				

#### A. Security Valuation

The net asset value of the Fund is computed once daily, on each day the New York Stock Exchange ("NYSE") is open, as of the close of regular trading on the NYSE.

Equity securities that have traded on an exchange are valued by using the last sale price on the principal exchange where they are traded. Equity securities that have not traded on the date of valuation, or securities for which sale prices are not available, generally are valued using the mean between the last bid and asked prices or, if both last bid and asked prices are not available, at the last quoted bid price. Last sale and bid and asked prices are provided by independent third party pricing services. In the case of equity securities not traded on an exchange, prices are typically determined by independent third party pricing services using a variety of techniques and methods.

The value of foreign securities is translated into U.S. dollars based on foreign currency exchange rate quotations supplied by a third party pricing source. Trading in non-U.S. equity securities is substantially completed each day at various times prior to the close of the NYSE. The values of such securities used in computing the net asset value of the Fund's shares are determined as of such times. The Adviser may use a fair value model developed by an independent pricing service to value non-U.S. equity securities.

Equity-linked notes are valued by using market prices or quotations from one or more brokers or other sources, a pricing matrix, or other fair value methods or techniques to provide an estimated value of the security or instrument. Fixed-income securities are valued by using

52

Pioneer Multi-Asset Income Fund | Annual Report | 7/31/24

### Table of Contents

prices supplied by independent pricing services, which consider such factors as market prices, market events, quotations from one or more brokers, Treasury spreads, yields, maturities and ratings, or may use a pricing matrix or other fair value methods or techniques to provide an estimated value of the security or instrument. A pricing matrix is a means of valuing a debt security on the basis of current market prices for other debt securities, historical trading patterns in the market for fixed-income securities and/or other factors. Non-U.S. debt securities that are listed on an exchange will be valued at the bid price obtained from an independent third party pricing services are unable to supply prices, or when prices or market quotations are considered to be unreliable, the value of that security may be determined using quotations from one or more broker-dealers.

Loan interests are valued at the mean between the last available bid and asked prices from one or more brokers or dealers as obtained from Loan Pricing Corporation, an independent third party pricing service. If price information is not available from Loan Pricing Corporation, or if the price information is deemed to be unreliable, price information will be obtained from an alternative loan interest pricing service. If no reliable price quotes are available from either the primary or alternative pricing service, broker quotes will be solicited.

Event-linked bonds are valued at the bid price obtained from an independent third party pricing service. Other insurance-linked securities (including reinsurance sidecars, collateralized reinsurance and industry loss warranties) may be valued at the bid price obtained from an independent pricing service, or through a third party using a pricing matrix, insurance valuation models, or other fair value methods or techniques to provide an estimated value of the instrument.

Options contracts are generally valued at the mean between the last bid and ask prices on the principal exchange where they are traded. Over-the-counter ("OTC") options and options on swaps ("swaptions") are valued using prices supplied by independent pricing services, which consider suchfactors as market prices, market events, quotations from one or more brokers, Treasury spreads, yields, maturities and ratings, or may use a pricing matrix or other fair value methods or techniques to provide an estimated value of the security or instrument.

Forward foreign currency exchange contracts are valued daily using the foreign exchange rate or, for longer term forward contract positions, the spot currency rate and the forward points on a daily basis, in each case

Pioneer Multi-Asset Income Fund | Annual Report | 7/31/24

				200G=i4s8h0	07h7msl	
PIONEER INVESTMENTS	Donnelley Financial	VDI-W10-PF-0638 2024.8.103 LSW PRABGOTV	01-Oct-2024 18:55 EST		844673 FIN2 1	1*
<b>ANNUAL REPORT (FUNDS</b>		ICB		img475ee2dc1	hte biu	0C
					Page 36	of 48

provided by a third party pricing service. Contracts whose forward settlement date falls between two quoted days are valued by interpolation.

Futures contracts are generally valued at the closing settlement price established by the exchange on which they are traded.

Shares of open-end registered investment companies (including money market mutual funds) are valued at such funds' net asset value. Shares of exchange-listed closed-end funds are valued by using the last sale price on the principal exchange where they are traded.

Repurchase agreements are valued at par. Cash may include overnight time deposits at approved financial institutions.

Securities or loan interests for which independent pricing services or broker-dealers are unable to supply prices or for which market prices and/or quotations are not readily available or are considered to be unreliable are valued by a fair valuation team comprised of certain personnel of the Adviser. The Adviser is designated as the valuation designee for the Fund pursuant to Rule 2a-5 under the 1940 Act. The Adviser's fair valuation team is responsible for monitoring developments that may impact fair valued securities.

Inputs used when applying fair value methods to value a security may include credit ratings, the financial condition of the company, current market conditions and comparable securities. The Adviser may use fair value methods if it is determined that a significant event has occurred after the close of the exchange or market on which the security trades and prior to the determination of the Fund's net asset value. Examples of a significant event might include political or economic news, corporate restructurings, natural disasters, terrorist activity or trading halts. Thus, the valuation of the Fund's securities may differ significantly from exchange prices, and such differences could be material.

#### B. Investment Income and Transactions

Dividend income is recorded on the ex-dividend date, except that certain dividends from foreign securities where the ex-dividend date may have passed are recorded as soon as the Fund becomes aware of the ex-dividend data in the exercise of reasonable diligence.

Interest income, including interest on income-bearing cash accounts, is recorded on the accrual basis. Dividend and interest income are reported net of unrecoverable foreign taxes withheld at the applicable country rates and net of income accrued on defaulted securities.

### 54 Pioneer Multi-Asset Income Fund | Annual Report | 7/31/24

#### Table of Contents

Interest and dividend income payable by delivery of additional shares is reclassified as PIK (payment-in-kind) income upon receipt and is included in interest and dividend income, respectively.

Principal amounts of mortgage-backed securities are adjusted for monthly paydowns. Premiums and discounts related to certain mortgage-backed securities are amortized or accreted in proportion to the monthly paydowns. All discounts/premiums on purchase prices of debt securities are accreted/amortized for financial reporting purposes over the life of the respective securities, and such accretion/amortization is included in interest income.

Security transactions are recorded as of trade date. Gains and losses on sales of investments are calculated on the identified cost method for both financial reporting and federal income tax purposes.

### C. Foreign Currency Translation

The books and records of the Fund are maintained in U.S. dollars. Amounts denominated in foreign currencies are translated into U.S. dollars using current exchange rates.

Net realized gains and losses on foreign currency transactions, if any, represent, among other things, the net realized gains and losses on foreign currency exchange contracts, disposition of foreign currencies and the difference between the amount of income accrued and the U.S. dollars actually received. Further, the effects of changes in foreign currency exchange rates on investments are not segregated on the Statement of Operations from the effects of changes in the market prices of those securities, but are included with the net realized and unrealized gain or loss on investments.

#### D. Federal Income Taxes

It is the Fund's policy to comply with the requirements of the Internal Revenue Code applicable to regulated investment companies and to distribute all of its net taxable income and net realized capital gains, if any, to its shareholders. Therefore, no provision for federal income taxes is required. As of July 31, 2024, the Fund did not accrue any interest or penalties with respect to uncertain tax positions, which, if applicable, would be recorded as an income tax expense on the Statement of Operations. Tax returns filed within the prior three years remain subject to examination by federal and state tax authorities.

In determining the daily net asset value, the Fund estimates the reserve for the repatriation of taxes, if any, associated with its investments in certain countries. The estimated reserve for capital gains is based on the

				200G=i4s8h	07h7msl	
PIONEER INVESTMENTS	Donnelley Financial	VDI-W10-PF-0638 LSW PRABGOTV	01-Oct-2024 18:55 EST		844673 FIN2 1	1*
<b>ANNUAL REPORT (FUNDS</b>		ICB		img475ee2dc1	hte biu	00
					Page 37	of 48

net unrealized appreciation on certain portfolio securities, the holding period of such securities and the related tax rates, tax loss carryforwards (if applicable) and other such factors. As of July 31, 2024, the Fund has not accrued any reserve for repatriation taxes related to capital gains.

A portion of the dividend income recorded by the Fund is from distributions by publicly traded real estate investment trusts ("REITs"), and such distributions for tax purposes may also consist of capital gains and return of capital. The actual return of capital and capital gains portions of such distributions will be determined by formal notifications from the REITs subsequent to the calendar year-end. Distributions received from the REITs that are determined to be a return of capital are recorded by the Fund as a reduction of the cost basis of the securities held and those determined to be capital gain are reflected as such on the Statement of Operations.

The amount and character of income and capital gain distributions to shareholders are determined in accordance with federal income tax rules, which may differ from U.S. GAAP. Distributions in excess of net investment income or net realized gains are temporary over distributions for financial statement purposes resulting from differences in the recognition or classification of income or distributions for financial statement and tax purposes. Capital accounts within the financial statements are adjusted for permanent book/tax differences to reflect tax character, but are not adjusted for temporary differences.

At July 31, 2024, the Fund reclassified \$1,249,275 to decrease distributable earnings and \$1,249,275 to increase paid-in capital to reflect permanent book/tax differences. These adjustments have no impact on net assets or the results of operations.

At July 31, 2024, the Fund was permitted to carry forward indefinitely \$165,456,232 of short-term losses and \$173,044,795 of longterm losses.

The tax character of distributions paid during the years ended July 31, 2024 and July 31, 2023, was as follows:

	2024	2023
Distributions paid from:		
Ordinary income	\$219,517,539	\$127,637,007
Total	\$219,517,539	\$127,637,007

#### 56 Pioneer Multi-Asset Income Fund | Annual Report | 7/31/24

Table of Contents

The following shows the components of distributable earnings (losses) on a federal income tax basis at July 31, 2024:

	2024
Distributable earnings/(losses):	
Undistributed ordinary income	\$ 20,779,713
Capital loss carryforward	(338,501,027)
Other book/tax temporary differences	16,216,739
Net unrealized appreciation	297,282,372
Total	\$ (4,222,203)

The difference between book-basis and tax-basis net unrealized appreciation is attributable to the tax deferral of losses on wash sales, realization for tax purposes of unrealized gains on investments in passive foreign investment companies and the book/tax differences in the adjustments relating to insurance-linked securities, the tax treatment of premium and amortization, accrual of income on securities in default, tax basis adjustments on perpetual bonds, the mark to market of futures contracts, and tax basis adjustments on partnership holdings.

#### E. **Fund Shares**

The Fund records sales and repurchases of its shares as of trade date. The Distributor earned \$260,494 in underwriting commissions on the sale of Class A shares during the year ended July 31, 2024.

#### E. **Class Allocations**

Income, common expenses and realized and unrealized gains and losses are calculated at the Fund level and allocated daily to each class of shares based on its respective percentage of adjusted net assets at the beginning of the day.

Distribution fees are calculated based on the average daily net asset value attributable to Class A, Class C and Class R shares of the Fund, respectively (see Note 5). Class K and Class Y shares do not pay distribution fees. All expenses and fees paid to the Fund's transfer agent for its services are allocated among the classes of shares based on the number of accounts in each class and the ratable allocation of related out-of-pocket expenses (see Note 4).

The Fund declares as daily dividends substantially all of its net investment income. All dividends are paid on a monthly basis. Shortterm capital gain distributions, if any, may be declared with the daily dividends.

2024

				200G=i4s8h0	07h7msl	
PIONEER INVESTMENTS	Donnelley Financial	VDI-W10-PF-0638 LSW PRABGOTV	01-Oct-2024 18:55 EST		844673 FIN2 1	1*
<b>ANNUAL REPORT (FUNDS</b>		ICB		img475ee2dc1	hte biu	0C
					Page 38	of 48

Distributions to shareholders are recorded as of the ex-dividend date. Distributions paid by the Fund with respect to each class of shares are calculated in the same manner and at the same time, except that net investment income dividends to Class A, Class C, Class K, Class R and Class Y shares can reflect different transfer agent and distribution expense rates.

#### G. Risks

The value of securities held by the Fund may go up or down, sometimes rapidly or unpredictably, due to general market conditions, such as real or perceived adverse economic, political or regulatory conditions, recessions, the spread of infectious illness or other public health issues, inflation, changes in interest rates, armed conflict such as between Russia and Ukraine or in the Middle East, sanctions against Russia, other nations or individuals or companies and possible countermeasures, lack of liquidity in the bond markets or adverse investor sentiment. In the past several years, financial markets have experienced increased volatility, depressed valuations, decreased liquidity and heightened uncertainty. These conditions may continue, recur, worsen or spread. Inflation and interest rates have increased and may rise further. These circumstances could adversely affect the value and liquidity of the Fund's investments and negatively impact the Fund's performance.

The long-term impact of the COVID-19 pandemic and its subsequent variants on economies, markets, industries and individual issuers, are not known. Some sectors of the economy and individual issuers have experienced or may experience particularly large losses. Periods of extreme volatility in the financial markets, reduced liquidity of many instruments, increased government debt, inflation, and disruptions to supply chains, consumer demand and employee availability, may continue for some time. Following Russia's invasion of Ukraine, Russian securities lost all, or nearly all, their market value. Other securities or markets could be similarly affected by past or future political, geopolitical or other events or conditions.

Governments and central banks, including the U.S. Federal Reserve, have taken extraordinary and unprecedented actions to support local and global economies and the financial markets. These actions have resulted in significant expansion of public debt, including in the U.S. The consequences of high public debt, including its future impact on the economy and securities markets, may not be known for some time.

The U.S. and other countries are periodically involved in disputes over trade and other matters, which may result in tariffs, investment restrictions and adverse impacts on affected companies and securities.

### 58 Pioneer Multi-Asset Income Fund | Annual Report | 7/31/24

### Table of Contents

For example, the U.S. has imposed tariffs and other trade barriers on Chinese exports, has restricted sales of certain categories of goods to China, and has established barriers to investments in China. Trade disputes may adversely affect the economies of the U.S. and its trading partners, as well as companies directly or indirectly affected and financial markets generally. If the political climate between the U.S. and China does not improve or continues to deteriorate, if China were to attempt unification of Taiwan by force, or if other geopolitical conflicts develop or get worse, economies, markets and individual securities may be severely affected both regionally and globally, and the value of the Fund's assets may go down.

At times, the Fund's investments may represent industries or industry sectors that are interrelated or have common risks, making the Fund more susceptible to any economic, political, or regulatory developments or other risks affecting those industries and sectors.

The Fund's investments in foreign markets and countries with limited developing markets may subject the Fund to a greater degree of risk than investments in a developed market. These risks include disruptive political or economic conditions, military conflicts and sanctions, terrorism, sustained economic downturns, financial instability, less liquid trading markets, extreme price volatility, currency risks, reduction of government or central bank support, inadequate accounting standards, tariffs, tax disputes or other tax burdens, nationalization or expropriation of assets and the imposition of adverse governmental laws, arbitrary application of laws and regulations or lack of rule of law and investment and repatriation restrictions. Lack of information and less market regulation also may affect the value of these securities. Withholding and other non-U.S. taxes may decrease the Fund's return. Non-U.S. issuers may be located in parts of the world that have historically been prone to natural disasters. Investing in depositary receipts is subject to many of the same risks as investing directly in non-U.S. issuers. Depositary receipts may involve higher expenses and may trade at a discount (or premium) to the underlying security.

Russia launched a large-scale invasion of Ukraine on February 24, 2022. In response to the military action by Russia, various countries, including the U.S., the United Kingdom, and European Union issued broad-ranging economic sanctions against Russia and Belarus and certain companies and individuals. Since then, Russian securities lost all, or nearly all, their market value, and many other issuers, securities and markets have been adversely affected. The United States and other countries may impose sanctions on other countries, companies and individuals in light of Russia's military invasion. The extent and duration of the military

				200G=i4s8h	07h7msl	
PIONEER INVESTMENTS	Donnelley Financial	VDI-W10-PF-0638 2024.8.103 LSW PRABGOTV	01-Oct-2024 18:55 EST		844673 FIN2 1	1*
<b>ANNUAL REPORT (FUNDS</b>		ICB		img475ee2dc1	hte biu	0C
					Page 39	of 48

action or future escalation of such hostilities, the extent and impact of existing and future sanctions, market disruptions and volatility, and the result of any diplomatic negotiations cannot be predicted. These and any related events could have a significant impact on the value and liquidity of certain Fund investments, on Fund performance and the value of an investment in the Fund, particularly with respect to securities and commodities, such as oil, natural gas and food commodities, as well as other sectors with exposure to Russian issuers or issuers in other countries affected by the invasion, and are likely to have collateral impacts on market sectors globally.

The Fund has the flexibility to invest in a broad range of income-producing investments, including both debt securities and equity securities. The Fund may invest in the securities of issuers located throughout the world, including in emerging markets.

The Fund may invest in below-investment-grade (high-yield) debt securities. Some of these high-yield securities may be convertible into equity securities of the issuer. Debt securities rated below-investment-grade are commonly referred to as "junk bonds" and are considered speculative with respect to the issuer's capacity to pay interest and repay principal. These securities involve greater risk of loss, are subject to greater price volatility, and may be less liquid and more difficult to value, especially during periods of economic uncertainty or change, than higher rated debt securities.

The Fund's investments, payment obligations and financing terms may be based on floating rates, such as LIBOR (London Interbank Offered Rate) or SOFR (Secured Overnight Financing Rate). ICE Benchmark Administration, the administrator of LIBOR, has ceased publication of most LIBOR settings on a representative basis. Actions by regulators have resulted in the establishment of alternative reference rates to LIBOR in most major currencies. In the U.S., a common benchmark replacement is based on the SOFR published by the Federal Reserve Bank of New York, including certain spread adjustments and benchmark replacement conforming changes, although other benchmark replacements (without or without spread adjustments) may be used in certain transactions. The impact of the transition from LIBOR on the Fund's transactions and financial markets generally cannot yet be determined. The transition away from LIBOR may lead to increased volatility and illiquidity in markets for instruments that have relied on LIBOR and may adversely affect the Fund's performance.

The Fund may invest in equity-linked notes (ELNs). ELNs are structured products that consist of two main components: a fixed income

#### 60 Pioneer Multi-Asset Income Fund | Annual Report | 7/31/24

### Table of Contents

component in the form of a bond or note paying a stated interest rate (premium), and an equity-linked component tied to the performance of one or more underlying reference securities (usually a single stock, a basket of stocks or a stock index). Under the structure, current payments typically are made in exchange for a limit on the capital appreciation potential of the reference securities during the term of the note. The ELN retains the downside risk associated with the reference securities. ELNs may not perform as expected and could cause the fund to realize significant losses including its entire principal investment. Investments in ELNs often have risks similar to their underlying reference securities, which may include market risk and, as applicable, risks of non-U.S. investments and currency risks. In addition, since ELNs are in note form, ELNs are also subject to certain risks of fixed income securities, such as interest rate and credit risks. Investments in ELNs are also subject to liquidity risk, which may make ELNs difficult to sell and value. In addition, ELNs may exhibit price behavior that does not correlate with the underlying reference securities or a fixed income investment.

The Fund may invest in REIT securities, the value of which can fall for a variety of reasons, such as declines in rental income, fluctuating interest rates, poor property management, environmental liabilities, uninsured damage, increased competition, or changes in real estate tax laws.

With the increased use of technologies such as the Internet to conduct business, the Fund is susceptible to operational, information security and related risks. While the Fund's Adviser has established business continuity plans in the event of, and risk management systems to prevent, limit or mitigate, such cyber-attacks, there are inherent limitations in such plans and systems, including the possibility that certain risks have not been identified. Furthermore, the Fund cannot control the cybersecurity plans and systems put in place by service providers to the Fund such as the Fund's custodian and accounting agent, and the Fund's transfer agent. In addition, many beneficial owners of Fund shares hold them through accounts at broker-dealers, retirement platforms and other financial market participants over which neither the Fund nor the Adviser exercises control. Each of these may in turn rely on service providers to them, which are also subject to the risk of cyber-attacks. Cybersecurity failures or breaches at the Adviser or the Fund's service providers or intermediaries have the ability to cause disruptions and impact business operations, potentially resulting in financial losses, interference with the Fund's ability to calculate its net asset value, impediments to trading, the inability of Fund shareholders to effect share purchases, redemptions or exchanges or receive

#### Pioneer Multi-Asset Income Fund | Annual Report | 7/31/24

61

#### Table of Contents

distributions, loss of or unauthorized access to private shareholder information and violations of applicable privacy and other laws, regulatory fines, penalties, reputational damage, or additional compliance costs. Such costs and losses may not be covered under any insurance. In addition, maintaining vigilance against cyber-attacks may involve substantial costs over time, and system enhancements may themselves be subject to cyber-attacks.

The Fund's prospectus contains unaudited information regarding the Fund's principal risks. Please refer to that document when considering the Fund's principal risks.

				200G=i4s8h	07h7msl	
PIONEER INVESTMENTS	Donnelley Financial	VDI-W10-PF-0638 2024.8.103 LSWPRABG0TV	01-Oct-2024 18:55 EST		844673 FIN2 1	1*
<b>ANNUAL REPORT (FUNDS</b>		ICB		img475ee2dc1	hte biu	0C
					Page 40	of 48

#### H. Restricted Securities

Restricted Securities are subject to legal or contractual restrictions on resale. Restricted securities generally are resold in transactions exempt from registration under the Securities Act of 1933. Private placement securities are generally considered to be restricted except for those securities traded between qualified institutional investors under the provisions of Rule 144A of the Securities Act of 1933.

Disposal of restricted investments may involve negotiations and expenses, and prompt sale at an acceptable price may be difficult to achieve. Restricted investments held by the Fund at July 31, 2024 are listed in the Schedule of Investments.

### I. Insurance-Linked Securities ("ILS")

The Fund invests in ILS. The Fund could lose a portion or all of the principal it has invested in an ILS, and the right to additional interest or dividend payments with respect to the security, upon the occurrence of one or more trigger events, as defined within the terms of an insurance-linked security. Trigger events, generally, are hurricanes, earthquakes, or other natural events of a specific size or magnitude that occur in a designated geographic region during a specified time period, and/or that involve losses or other metrics that exceed a specific amount. There is no way to accurately predict whether a trigger event will occur, and accordingly, ILS carry significant risk. The Fund is entitled to receive principal, and interest and/or dividend payments so long as no trigger event occurs of the description and magnitude specified by the instrument. In addition to the specified trigger events, ILS may expose the Fund to other risks, including but not limited to issuer (credit) default, adverse regulatory or jurisdictional interpretations and adverse tax consequences.

### 62 Pioneer Multi-Asset Income Fund | Annual Report | 7/31/24

#### Table of Contents

The Fund's investments in ILS may include event-linked bonds. ILS also may include special purpose vehicles ("SPVs") or similar instruments structured to comprise a portion of a reinsurer's catastrophe-oriented business, known as quota share instruments (sometimes referred to as reinsurance sidecars), or to provide reinsurance relating to specific risks to insurance or reinsurance companies through a collateralized instrument, known as collateralized reinsurance. Structured reinsurance investments also may include industry loss warranties ("ILWs"). A traditional ILW takes the form of a bilateral reinsurance contract, but there are also products that take the form of derivatives, collateralized structures, or exchange-traded instruments.

Where the ILS are based on the performance of underlying reinsurance contracts, the Fund has limited transparency into the individual underlying contracts, and therefore must rely upon the risk assessment and sound underwriting practices of the issuer. Accordingly, it may be more difficult for the Adviser to fully evaluate the underlying risk profile of the Fund's structured reinsurance investments, and therefore the Fund's assets are placed at greater risk of loss than if the Adviser had more complete information. Structured reinsurance instruments generally will be considered illiquid securities by the Fund. These securities may be difficult to purchase, sell or unwind. Illiquid securities also may be difficult to value. If the Fund is forced to sell an illiquid asset, the Fund may be forced to sell at a loss.

### J. Repurchase Agreements

Repurchase agreements are arrangements under which the Fund purchases securities from a broker-dealer or a bank, called the counterparty, upon the agreement of the counterparty to repurchase the securities from the Fund at a later date, and at a specific price, which is typically higher than the purchase price paid by the Fund. The securities purchased serve as the Fund's collateral for the obligation of the counterparty to repurchase the securities. The value of the collateral, including accrued interest, is required to be equal to or in excess of the repurchase price. The collateral for all repurchase agreements is held in safekeeping in the customeronly account of the Fund's custodian or a sub-custodian of the Fund. The Adviser is responsible for determining that the value of the collateral remains at least equal to the repurchase price. In the event of a default by the counterparty, the Fund is entitled to sell the securities, but the Fund may not be able to sell them for the price at which they were purchased, thus causing a loss to the Fund. Additionally, if the counterparty becomes insolvent, there is some risk that the Fund will not have a right to the securities, or the immediate right to sell the securities.

Pioneer Multi-Asset Income Fund | Annual Report | 7/31/24

63

### Table of Contents

Open repurchase agreements at July 31, 2024 are disclosed in the Schedule of Investments.

				200G=i4s8h	07h7msl	
PIONEER INVESTMENTS	Donnelley Financial	VDI-W10-PF-0638 2024.8.103 LSW PRABGOTV	01-Oct-2024 18:55 EST		844673 FIN2 1	1*
<b>ANNUAL REPORT (FUNDS</b>		ICB		img475ee2dc1	hte biu	0C
					Page 41	of 48

### K. Purchased Options

The Fund may purchase put and call options to seek to increase total return. Purchased call and put options entitle the Fund to buy and sell a specified number of shares or units of a particular security, currency or index at a specified price at a specific date or within a specific period of time. Upon the purchase of a call or put option, the premium paid by the Fund is included on the Statement of Assets and Liabilities as an investment. All premiums are marked-to-market daily, and any unrealized appreciation or depreciation is recorded on the Fund's Statement of Operations. As the purchaser of an index option, the Fund has the right to receive a cash payment equal to any depreciation in the value of the index below the strike price of the option (in the case of a put) or equal to any appreciation in the value of the index over the strike price of the option (in the case of a call) as of the valuation date of the option. Premiums paid for purchased call and put options which have expired are treated as realized losses on investments on the sale of the underlying security or financial instrument in order to determine the realized gain or loss on investments. Upon the exercise or closing of a purchased put option, the security or financial instrument. The risk associated with purchasing options is limited to the premium originally paid.

The average market value of purchased options contracts open during the year ended July 31, 2024 was \$1,304,370. There were no open purchased options contracts at July 31, 2024.

#### L. Forward Foreign Currency Exchange Contracts

The Fund may enter into forward foreign currency exchange contracts ("contracts") for the purchase or sale of a specific foreign currency at a fixed price on a future date. All contracts are marked-to-market daily at the applicable exchange rates, and any resulting unrealized appreciation or depreciation is recorded in the Fund's financial statements. The Fund records realized gains and losses at the time a contract is offset by entry into a closing transaction or extinguished by delivery of the currency. Risks may arise upon entering into these contracts from the potential inability of counterparties to meet the terms of the contract and from unanticipated movements in the value of foreign currencies relative to the U.S. dollar (see Note 8).

### 64 Pioneer Multi-Asset Income Fund | Annual Report | 7/31/24

### Table of Contents

During the year ended July 31, 2024, the Fund had entered into various forward foreign currency exchange contracts that obligated the Fund to deliver or take delivery of currencies at specified future maturity dates. Alternatively, prior to the settlement date of a forward foreign currency exchange contract, the Fund may close out such contract by entering into an offsetting contract.

The average market value of forward foreign currency exchange contracts open during the year ended July 31, 2024 was \$6,456,495 and \$38,473,029 for buys and sells, respectively. Open forward foreign currency exchange contracts outstanding at July 31, 2024 are listed in the Schedule of Investments.

### M. Futures Contracts

The Fund may enter into futures transactions in order to attempt to hedge against changes in interest rates, securities prices and currency exchange rates or to seek to increase total return. Futures contracts are types of derivatives. All futures contracts entered into by the Fund are traded on a futures exchange. Upon entering into a futures contract, the Fund is required to deposit with a broker an amount of cash or securities equal to the minimum "initial margin" requirements of the associated futures exchange. The amount of cash deposited with the broker as collateral at July 31, 2024, is recorded as "Futures collateral" on the Statement of Assets and Liabilities.

Subsequent payments for futures contracts ("variation margin") are paid or received by the Fund, depending on the daily fluctuation in the value of the contracts, and are recorded by the Fund as unrealized appreciation or depreciation. Cash received from or paid to the broker related to previous margin movement is held in a segregated account at the broker and is recorded as either "Due from broker for futures" or "Due to broker for futures" on the Statement of Assets and Liabilities. When the contract is closed, the Fund realizes a gain or loss equal to the difference between the opening and closing value of the contract as well as any fluctuation in foreign currency exchange rates where applicable. Futures contracts are subject to market risk, interest rate risk and currency exchange rate risk. Changes in value of the contracts may not directly correlate to the changes in value of the underlying securities. With futures, there is reduced counterparty credit risk to the Fund since futures are exchange-traded and the exchange's clearinghouse, as counterparty to all exchange-traded futures, guarantees the futures against default.

The average notional values of long position and short position futures contracts during the year ended July 31, 2024 were \$78,397,186 and

Pioneer Multi-Asset Income Fund | Annual Report | 7/31/24

#### Table of Contents

\$623,546,313, respectively. Open futures contracts outstanding at July 31, 2024 are listed in the Schedule of Investments.

				200G=i4s8h	07h7msl	
PIONEER INVESTMENTS	Donnelley Financial	VDI-W10-PF-0638 LSW PRABGOTV	01-Oct-2024 18:55 EST		844673 FIN2 1	1*
<b>ANNUAL REPORT (FUNDS</b>		ICB		img475ee2dc1	hte biu	0C
					Page 42	of 48

#### N. Equity-Linked Notes

Equity-linked notes seek to generate income and provide exposure to the performance of an underlying security, group of securities or exchange-traded funds (the "underlying reference instrument"). In an equity-linked note, the Fund purchases a note from a bank or broker-dealer and in return, the issuer provides for interest payments during the term of the note. At maturity or when the security is sold, the Fund will either settle by taking physical delivery of the underlying reference instrument or by receipt of a cash settlement amount equal to the value of the note at termination or maturity. The use of equity-linked notes involves the risk that the value of the note changes unfavorably due to movements in the value of the underlying reference instrument. Equity-linked notes are considered general unsecured contractual obligations of the bank or broker-dealer. The Fund must rely on the creditworthiness of the issuer for its investment returns.

### 2. Management Agreement

The Adviser manages the Fund's portfolio. Management fees payable under the Fund's Investment Management Agreement with the Adviser are calculated daily and paid monthly at the annual rate of 0.50% of the Fund's average daily net assets up to \$1 billion, 0.45% of the next \$4 billion and 0.40% on assets over \$5 billion. For the year ended July 31, 2024, the effective management fee (excluding waivers and/or assumption of expenses) was equivalent to 0.47% of the Fund's average daily net assets.

The Adviser has contractually agreed to limit ordinary operating expenses (ordinary operating expenses means all fund expenses other than taxes, brokerage commissions, acquired fund fees and expenses and extraordinary expenses, such as litigation) of the Fund to the extent required to reduce Fund expenses to 0.85% and 0.65% of the average daily net assets attributable to Class A and Class Y shares, respectively. These expense limitations are in effect through December 1, 2024. There can be no assurance that the Adviser will extend the expense limitation agreement for a class of shares beyond the date referred to above.

In addition, under the management and administration agreements, certain other services and costs, including accounting, regulatory reporting and insurance premiums, are paid by the Fund as administrative reimbursements. Reflected on the Statement of Assets and Liabilities is \$226,708 in management fees payable to the Adviser at July 31, 2024.

66 Pioneer Multi-Asset Income Fund | Annual Report | 7/31/24

#### Table of Contents

### 3. Compensation of Officers and Trustees

The Fund pays an annual fee to its Trustees. The Adviser reimburses the Fund for fees paid to the Interested Trustees. Except for the chief compliance officer, the Fund does not pay any salary or other compensation to its officers. The Fund pays a portion of the chief compliance officer's compensation for his services as the Fund's chief compliance officer. Amundi US pays the remaining portion of the chief compliance officer's compensation. For the year ended July 31, 2024, the Fund paid \$186,861 in Officers' and Trustees' compensation, which is reflected on the Statement of Operations as Officers' and Trustees' fees. At July 31, 2024, on its Statement of Assets and Liabilities, the Fund had a payable for Trustees' fees of \$15,500 and a payable for administrative expenses of \$51,590, which includes the payable for Officers' compensation.

### 4. Transfer Agent

BNY Mellon Investment Servicing (US) Inc. serves as the transfer agent to the Fund at negotiated rates. Transfer agent fees and payables shown on the Statement of Operations and the Statement of Assets and Liabilities, respectively, include sub-transfer agent expenses incurred through the Fund's omnibus relationship contracts.

In addition, the Fund reimbursed the transfer agent for out-of-pocket expenses incurred by the transfer agent related to shareholder communications activities such as proxy and statement mailings, and outgoing phone calls. For the year ended July 31, 2024, such out-of-pocket expenses by class of shares were as follows:

\$ 24,997
13,044
276
329
77,085
\$115,731

### 5. Distribution and Service Plans

The Fund has adopted a distribution plan (the "Plan") pursuant to Rule 12b-1 under the 1940 Act with respect to its Class A, Class C and Class R shares. Pursuant to the Plan, the Fund pays the Distributor 0.25% of the Fund's average daily net assets attributable to Class A shares as compensation for personal services and/or account maintenance services or distribution services with regard to Class A shares. Pursuant to the Plan, the Fund also pays the Distributor 1.00% of the average daily net assets attributable to Class C shares. The fee for Class C shares consists of a

Pioneer Multi-Asset Income Fund | Annual Report | 7/31/24

67

### Table of Contents

0.25% service fee and a 0.75% distribution fee paid as compensation for personal services and/or account maintenance services or distribution services with regard to Class C shares. Pursuant to the Plan, the Fund further pays the Distributor 0.50% of the average daily net assets attributable to Class R shares for distribution services. Reflected on the Statement of Assets and Liabilities is \$66,760 in distribution fees payable to the Distributor at July 31, 2024.

				200G=i4s8h0	17h7msi	
PIONEER INVESTMENTS	Donnelley Financial	VDI-W10-PF-0638 LSW PRABGOTV	01-Oct-2024 18:55 EST		844673 FIN2 1	1*
<b>ANNUAL REPORT (FUNDS</b>		ICB		img475ee2dc1	hte biu	0C
					Page 43	of 48

The Fund also has adopted a separate service plan for Class R shares (the "Service Plan"). The Service Plan authorizes the Fund to pay securities dealers, plan administrators or other service organizations that agree to provide certain services to retirement plans or plan participants holding shares of the Fund a service fee of up to 0.25% of the Fund's average daily net assets attributable to Class R shares held by such plans.

In addition, redemptions of Class A and Class C shares may be subject to a contingent deferred sales charge ("CDSC"). A CDSC of 1.00% may be imposed on redemptions of certain net asset value purchases of Class A shares within 12 months of purchase. Redemptions of Class C shares within 12 months of purchase are subject to a CDSC of 1.00% based on the lower of cost or market value of shares being redeemed. Shares purchased as part of an exchange remain subject to any CDSC that applied to the original purchase of those shares. There is no CDSC for Class K, Class R or Class Y shares. Proceeds from the CDSCs are paid to the Distributor. For the year ended July 31, 2024, CDSCs in the amount of \$48,455 were paid to the Distributor.

### 6. Line of Credit Facility

The Fund, along with certain other funds in the Pioneer Family of Funds, participates in a committed, unsecured revolving line of credit ("credit facility"). Borrowings are used solely for temporary or emergency purposes. The Fund may borrow up to the lesser of the amount available under the credit facility or the limits set for borrowing by the Fund's prospectus and the 1940 Act. Until January 31, 2024, the Fund participated in a credit facility in the amount of \$380 million. Under such credit facility, depending on the type of loan, interest on borrowings was payable at the Secured Overnight Financing Rate ("SOFR") plus a credit spread. The Fund also paid both an upfront fee and an annual commitment fee to participate in the credit facility. The upfront fee in the amount of 0.15% of the total credit facility and the commitment fee in the amount of 0.30% of the daily unused portion of each lender's commitment were allocated among participating funds based on an allocation schedule set forth in the credit facility. Effective January 31, 2024, the Fund participates in a credit facility in the amount of \$250 million, the upfront fee with respect to the credit

### 68 Pioneer Multi-Asset Income Fund | Annual Report | 7/31/24

### Table of Contents

facility is 0.05% of the total credit facility, and the commitment fee with respect to the credit facility is 0.20% of the daily unused portion of each lender's commitment. For the year ended July 31, 2024, the Fund had no borrowings under the credit facility.

### 7. Master Netting Agreements

The Fund has entered into an International Swaps and Derivatives Association, Inc. Master Agreement ("ISDA Master Agreement") or similar agreement with substantially all of its derivative counterparties. An ISDA Master Agreement is a bilateral agreement between the Fund and a counterparty that governs the trading of certain Over the Counter ("OTC") derivatives and typically contains, among other things, close-out and set- off provisions which apply upon the occurrence of an event of default and/or a termination event as defined under the relevant ISDA Master Agreement. The ISDA Master Agreement may also give a party the right to terminate all transactions traded under such agreement if, among other things, there is deterioration in the credit quality of the other party.

Upon an event of default or a termination of the ISDA Master Agreement, the non-defaulting party has the right to close-out all transactions under such agreement and to net amounts owed under each transaction to determine one net amount payable by one party to the other. The right to close out and net payments across all transactions under the ISDA Master Agreement could result in a reduction of the Fund's credit risk to its counterparty equal to any amounts payable by the Fund under the applicable transactions, if any. However, the Fund's right to set-off may be restricted or prohibited by the bankruptcy or insolvency laws of the particular jurisdiction to which each specific ISDA Master Agreement of each counterparty is subject.

The collateral requirements for derivatives transactions under an ISDA Master Agreement are governed by a credit support annex to the ISDA Master Agreement. Collateral requirements are generally determined at the close of business each day and are typically based on changes in market values for each transaction under an ISDA Master Agreement and netted into one amount for such agreement. Generally, the amount of collateral due from or to a counterparty is subject to threshold (a "minimum transfer amount") before a transfer is required, which may vary by counterparty. Collateral pledged for the benefit of the Fund and/or counterparty is held in segregated accounts by the Fund's custodian and cannot be sold, re- pledged, assigned or otherwise used while pledged. Cash that has been segregated to cover the Fund's collateral obligations, if any, will be reported separately on the Statement of Assets and Liabilities as "Swaps collateral".

### Pioneer Multi-Asset Income Fund | Annual Report | 7/31/24

69

### Table of Contents

Securities pledged by the Fund as collateral, if any, are identified as such in the Schedule of Investments.

Financial instruments subject to an enforceable master netting agreement, such as an ISDA Master Agreement, have been offset on the Statement of Assets and Liabilities. The following charts show gross assets and liabilities of the Fund as of July 31, 2024.

Counterparty	Assets Subject to Master Netting Agreement	Derivatives Available for Offset	Non-Cash Collateral Received(a)	Cash Collateral Received(a)	Net Amount of Derivative Assets(b)
Goldman Sachs					
& Co.	\$ 765,070	\$—	\$—	\$ \$(765,070)	\$ —
JPMorgan Chase Bank NA	355,836	_	_	(260,000)	95,836
State Street Bank					
& Trust Co.	270,634	—	_	—	270,634
Total	\$1,391,540	\$—	\$—	\$(1,025,070)	\$366,470

				200G=i4s8l	107h7msl	
<b>PIONEER INVESTMENTS</b>	Donnelley Financial	VDI-W10-PF-0638 LSW PRABGO	TV 01-Oct-2024 18:	:55 EST	844673 FIN2 1	1*
<b>ANNUAL REPORT (FUNDS</b>	S	ICB		img475ee2dc1	hte biu	0C
					Page 44	of 48
Counterparty	Derivative Liabilities Subject to Master Netting Agreement	Derivatives Available for Offset	Non-Cash Collateral Pledged(a)	Cash Collateral Pledged(a)	Net Amount of Derivative Liabilities(c)	
Goldman Sachs						
& Co.	\$—	\$—	\$—	\$—	\$—	
JPMorgan Chase Bank NA	_	_	_	_	_	
State Street Bank & Trust Co.	_	_	_	_	_	
Total	\$—	\$—	\$—	\$—	\$—	

(a) The amount presented here may be less than the total amount of collateral received/pledged as the net amount of derivative assets and liabilities cannot be less than \$0.

(b) Represents the net amount due from the counterparty in the event of default.

(c) Represents the net amount payable to the counterparty in the event of default.

### 70 Pioneer Multi-Asset Income Fund | Annual Report | 7/31/24

#### Table of Contents

### 8. Additional Disclosures about Derivative Instruments and Hedging Activities

The Fund's use of derivatives may enhance or mitigate the Fund's exposure to the following risks:

Interest rate risk relates to the fluctuations in the value of interest-bearing securities due to changes in the prevailing levels of market interest rates.

Credit risk relates to the ability of the issuer of a financial instrument to make further principal or interest payments on an obligation or commitment that it has to the Fund.

Foreign exchange rate risk relates to fluctuations in the value of an asset or liability due to changes in currency exchange rates.

Equity risk relates to the fluctuations in the value of financial instruments as a result of changes in market prices (other than those arising from interest rate risk or foreign exchange rate risk), whether caused by factors specific to an individual investment, its issuer, or all factors affecting all instruments traded in a market or market segment.

Commodity risk relates to the risk that the value of a commodity or commodity index will fluctuate based on increases or decreases in the commodities market and factors specific to a particular industry or commodity.

BIU

0C ie 45 of 48

				2000-110011	
PIONEER INVESTMENTS	Donnelley Financial	VDI-W10-PF-0638 LSW PRABGOTV	01-Oct-2024 18:55 EST		844673 FIN
<b>ANNUAL REPORT (FUNDS</b>		ICB		img475ee2dc1	HTE
					Page

xposure at July 31, 2024, was as follows:			Foreign		-
Statement of Assets and Liabilities	Interest Rate Risk	Credit Risk	Exchange Rate Risk	Equity Risk	Commodity Risk
Assets					
Unrealized appreciation on forward foreign currency exchange contracts	\$ —	\$—	\$1,391,540	\$ —	\$—
Net unrealized appreciation on futures contracts^	60,937	_	_	_	_
Total Value	\$60,937	\$—	\$1,391,540	\$ —	\$—
Liabilities					
Net unrealized depreciation on futures contracts^	\$ —	\$—	\$ —	\$2,243,229	\$—
Total Value	\$ —	\$—	\$ —	\$2,243,229	\$—

Includes cumulative unrealized appreciation (depreciation) of futures contracts as reported in the Schedule of Investments. Only net variation margin is reported within the assets and/or liabilities on the Statement of Assets and Liabilities.

The effect of derivative instruments (not considered to be hedging instruments for accounting disclosure purposes) on the Statement of Operations by risk exposure at July 31, 2024 was as follows:

	Interest	Credit	Foreign Exchange	Equity	Commodity
Statement of Operations	Rate Risk	Risk	Rate Risk	Risk	Risk
Net Realized Gain (Loss) on					
Futures contracts	\$ 992,570	\$—	\$ —	\$ (92,312,558)	\$—
Forward foreign currency exchange contracts	_		(793,894)	_	_
Options purchased*	—	—		(9,036,288)	—
Total Value	\$ 992,570	\$—	\$ (793,894)	\$(101,348,846)	\$—
Change in Net Unrealized Appreciation (Depreciation) on					
Futures contracts	\$(1,322,177)	\$—	\$ —	\$ 17,407,970	\$—
Forward foreign currency exchange contracts	_	_	1,391,540	_	_
Options purchased**	—	—	—	3,352,335	—
Total Value	\$(1,322,177)	\$—	\$1,391,540	\$ 20,760,305	\$—

Reflects the net realized gain (loss) on purchased option contracts (see Note 1K). These amounts are included in net realized gain (loss) on investments in unaffiliated issuers, on the Statement of Operations.

\*\* Reflects the change in net unrealized appreciation (depreciation) on purchased option contracts (see Note 1K). These amounts are included in change in net unrealized appreciation (depreciation) on investments in unaffiliated issuers, on the Statement of Operations,

#### 72 Pioneer Multi-Asset Income Fund | Annual Report | 7/31/24

### Table of Contents

### 9. Definitive Agreement

The Fund's Adviser is currently an indirect, wholly-owned subsidiary of Amundi. On July 9, 2024, Amundi announced that it had entered into a definitive agreement with Victory Capital Holdings, Inc. ("Victory Capital") to combine the Adviser with Victory Capital, and for Amundi to become a strategic shareholder of Victory Capital (the "Transaction"). Victory Capital is headquartered in San Antonio, Texas. The closing of the Transaction is subject to certain regulatory approvals and other conditions. There is no assurance that the Transaction will close.

The closing of the Transaction would cause the Fund's current investment advisory agreement with the Adviser to terminate. Under the terms of the Transaction, the Fund's Board of Trustees will be asked to approve a reorganization of the Fund into a corresponding, newly established Victory Fund advised by Victory Capital Management Inc., an affiliate of Victory Capital. The proposed reorganization of the Fund would be sought in connection with the closing of the Transaction. If approved by the Board, the proposal to reorganize the Fund will be submitted to the shareholders of the Fund for their approval. There is no assurance that the Board or the shareholders of the Fund will approve the proposal to reorganize the Fund.

				200G=i4s8h	07h7msl	
PIONEER INVESTMENTS	Donnelley Financial	VDI-W10-PF-0638 2024.8.103 LSW PRABGOTV	01-Oct-2024 18:55 EST		844673 FIN2 1	1*
<b>ANNUAL REPORT (FUNDS</b>		ICB		img475ee2dc1	hte biu	00
					Page 46	of 48

Pioneer Multi-Asset Income Fund | Annual Report | 7/31/24

73

Table of Contents

### **Report of Independent Registered Public Accounting Firm**

### To the Board of Trustees of Pioneer Series Trust IV and the Shareholders of Pioneer Multi-Asset Income Fund:

### **Opinion on the Financial Statements and Financial Highlights**

We have audited the accompanying statement of assets and liabilities of Pioneer Multi-Asset Income Fund (the "Fund") (one of the funds constituting Pioneer Series Trust IV), including the schedule of investments, as of July 31, 2024, the related statements of operations, changes in net assets, and the financial highlights for the year then ended and the related notes. The statements of changes in net assets for the year ended July 31, 2023 and the financial highlights for the years ended July 31, 2023, 2022, 2021, and 2020 were audited by other auditors. Those auditors expressed an unqualified opinion on those financial statements and financial highlights in their report dated September 29, 2023. In our opinion, the financial statements and financial highlights present fairly, in all material respects, the financial position of the Fund as of July 31, 2024 and the results of its operations, the changes in its net assets, and the financial highlights for the year then ended, in conformity with accounting principles generally accepted in the United States of America.

### **Basis for Opinion**

These financial statements and financial highlights are the responsibility of the Fund's management. Our responsibility is to express an opinion on the Fund's financial statements and financial highlights based on our audits. We are a public accounting firm registered with the Public Company Accounting Oversight Board (United States) (PCAOB) and are required to be independent with respect to the Fund in accordance with the U.S. federal securities laws and the applicable rules and regulations of the Securities and Exchange Commission and the PCAOB.

We conducted our audits in accordance with the standards of the PCAOB. Those standards require that we plan and perform the audit to obtain reasonable assurance about whether the financial statements and financial highlights are free of material misstatement, whether due to error or fraud. The Fund is not required to have, nor were we engaged to perform, an audit of its internal control over financial reporting. As part of our audits we are required to obtain an understanding of internal control over financial reporting but not for the purpose of expressing an opinion on the effectiveness of the Fund's internal control over financial reporting. Accordingly, we express no such opinion.

### 74 Pioneer Multi-Asset Income Fund | Annual Report | 7/31/24

### Table of Contents

Our audits included performing procedures to assess the risks of material misstatement of the financial statements and financial highlights, whether due to error or fraud, and performing procedures that respond to those risks. Such procedures included examining, on a test basis, evidence regarding the amounts and disclosures in the financial statements and financial highlights. Our audits also included evaluating the accounting principles used and significant estimates made by management, as well as evaluating the overall presentation of the financial statements and financial highlights. Our procedures included confirmation of securities owned as of July 31, 2024, by correspondence with the custodian and brokers; when replies were not received from brokers, we performed other auditing procedures. We believe that our audits provide a reasonable basis for our opinion.

DELOITTE & TOUCHE LLP Boston, Massachusetts September 30, 2024

We have served as the auditor of one or more of the Pioneer investment companies since 2024.

				200G=i4s8h	07h7msl	
PIONEER INVESTMENTS	Donnelley Financial	VDI-W10-PF-0638 2024.8.103 LSW PRABGOTV	01-Oct-2024 18:55 EST		844673 FIN2 1	1*
ANNUAL REPORT (FUNDS		ICB		img475ee2dc1	hte biu	0C
					Page 47	of 48

Pioneer Multi-Asset Income Fund | Annual Report | 7/31/24

75

Table of Contents

### Additional Information (unaudited)

On March 25, 2024, Ernst & Young LLP (the "Prior Auditor") resigned as the independent registered public accounting firm of the Fund due to the independence considerations resulting from a change of the independent registered public accounting firm of a related party. The Prior Auditor's reports on the financial statements of the Fund for the past two fiscal years, the years ended July 31, 2023 and July 31, 2022, did not contain an adverse opinion or disclaimer of opinion, and were not qualified or modified as to uncertainty, audit scope or accounting principles.

During the last two fiscal year-ends and the subsequent interim period through March 25, 2024, there were no (1) disagreements with the Prior Auditor on any matter of accounting principles or practices, financial statement disclosure, or auditing scope or procedure, which disagreements, if not resolved to the Prior Auditor's satisfaction, would have caused it to make reference to that matter in connection with its reports on the Fund's financial statements for such periods; or (2) "reportable events" related to the Fund, as that term is defined in Item 304 (a)(1)(v) of Regulation S-K under the Securities Exchange Act of 1934.

On March 25, 2024, the Audit Committee of the Board approved, and on March 25, 2024, the Board approved, Deloitte & Touche LLP as the independent registered accounting firm of the Fund for fiscal periods ending after March 25, 2024.

For the year ended July 31, 2024, certain dividends paid by the Fund may be subject to a maximum tax rate of 20%. The Fund intends to designate up to the maximum amount of such dividends allowable, as taxed at a maximum rate of 20%. Complete information will be computed and reported in conjunction with our 2024 Form 1099-DIV.

The qualifying percentage of the Fund's ordinary income dividends for the purpose of the corporate dividends received deduction was 6.95%.

Qualified interest income is exempt from nonresident alien (NRA) tax withholding. The percentage of the Fund's ordinary income distributions derived from qualified interest income was 56.77%.

Pioneer Multi-Asset Income Fund | Annual Report | 7/31/24

Table of Contents

76

### How to Contact Amundi

We are pleased to offer a variety of convenient ways for you to contact us for assistance or information.

Call us for:

Account Information, including existing accounts, new accounts, prospectuses, applications and service forms 1-800-225-6292

FactFone<sup>SM</sup> for automated fund yields, prices, account information and transactions 1-800-225-4321

### **Retirement plans information**

1-800-622-0176

Write to us:

Amundi P.O. Box 534427 Pittsburgh, PA 15253-4427

				2000-1100110		
PIONEER INVESTMENTS	Donnelley Financial	VDI-W10-PF-0638 LSW PRABGOTV	01-Oct-2024 18:55 EST		844673 FIN2 1	1*
<b>ANNUAL REPORT (FUNDS</b>		ICB		img475ee2dc1	hte biu	0C

Our toll-free fax

HIE BIU OC Page 48 of 48

> 1-800-225-4240

Our internet e-mail address

us.askamundi@amundi.com (for general questions about Amundi only)

Visit our web site: www.amundi.com/us

This report must be preceded or accompanied by a prospectus.

The Fund files a complete schedule of portfolio holdings with the Securities and Exchange Commission for the first and third quarters of each fiscal year as an exhibit to its reports on Form N-PORT. Shareholders may view the filed Form N-PORT by visiting the Commission's web site at https://www.sec.gov.

Table of Contents



Amundi Asset Management US, Inc. 60 State Street Boston, MA 02109 www.amundi.com/us

Securities offered through Amundi Distributor US, Inc. 60 State Street, Boston, MA 02109 Underwriter of Pioneer Mutual Funds, Member SIPC © 2024 Amundi Asset Management US, Inc. 25962-12-0924

				200G=i4s8h	07x95sz	
PIONEER INVESTMENTS	Donnelley Financial	VDI-W10-PF-0638 2024.8.103 LSW PF	RABGOTV 01-Oct-2024 1	18:56 EST	844673 FIN3 1	1*
<b>ANNUAL REPORT (FUNDS</b>		ICB		img0139c17b1	hte biu	0C
					Page 1 o	of 44

# **Pioneer Balanced ESG Fund**

## Annual Report | July 31, 2024

A: AOBLX C: PCBCX K: PCBKX

R: CBPRX Y: AYBLX



visit us: www.amundi.com/us

### Table of Contents

Schedule of Investments	2
Financial Statements	39
Notes to Financial Statements	48
Report of Independent Registered Public Accounting Firm	69
Additional Information (unaudited)	71

				200G=i4s8h	07x95sz	
PIONEER INVESTMENTS	Donnelley Financial	VDI-W10-PF-0638 2024.8.103 LSW PRABGOTV	01-Oct-2024 18:56 EST		844673 FIN3 1	1*
<b>ANNUAL REPORT (FUNDS</b>		ICB		img0139c17b1	hte biu	0C
					Page 2 o	f 44

Pioneer Balanced ESG Fund | Annual Report | 7/31/24

Table of Contents

## Schedule of Investments | 7/31/24

Principal Amount USD (\$)		Va	lue	
25,000	UNAFFILIATED ISSUERS — 102.0% SENIOR SECURED FLOATING RATE LOAN INTERESTS — 0.1% of Net Assets*(a) Building & Construction Products — 0.0%† MI Windows and Doors LLC, 2024 Incremental Term Loan, 8.844% (Term SOFR + 350 bps), 3/28/31	\$	2	5,109
	Total Building & Construction Products		\$	25,109
39,100	Chemicals-Diversified — 0.0%† LSF11 A5 Holdco LLC, 2024 Refinancing Term Loan, 8.958% (Term SOFR + 350 bps), 10/15/28 Total Chemicals-Diversified	\$	3 \$	9,222 <b>39,222</b>
110,000(b)	Computer Services — 0.0%† Amazon Holdco, Inc., Seven-Year Term Loan, 7/30/31 Total Computer Services	\$		0,413 <b>110,413</b>
35,000	Cruise Lines — 0.0%† LC Ahab US Bidco LLC, Initial Term Loan, 8.844% (Term SOFR + 350 bps), 5/1/31 Total Cruise Lines	\$	3 <b>\$</b>	5,175 <b>35,175</b>
164,063	Data Processing & Management — 0.1% Iron Mountain Information Management LLC, Incremental Term B Loan , 7.344% (LIBOR + 175 bps), 1/2/26	\$	-	3,994
	Total Data Processing & Management		\$	163,994
58,677	Electric-Generation — 0.0%† Generation Bridge Northeast LLC, Term Loan B, 8.844% (Term SOFR + 350 bps), 8/22/29	\$	5	9,214
	Total Electric-Generation		\$	59,214
71,118	<b>Finance-Leasing Company — 0.0%</b> † Avolon TLB Borrower 1 (US) LLC, Term B-4 Loan, 6.945% (Term SOFR + 150 bps), 2/12/27	\$	7	1,201
	Total Finance-Leasing Company		\$	71,201
55,683	Medical-Wholesale Drug Distribution — 0.0%† Owens & Minor, Inc., Term B-1 Loan, 9.194% (Term SOFR + 375 bps), 3/29/29	\$	5	5,736
	Total Medical-Wholesale Drug Distribution		\$	55,736
	TOTAL SENIOR SECURED FLOATING RATE LOAN INTERESTS (Cost \$556,734)		\$	560,064

The accompanying notes are an integral part of these financial statements.

2 Table of Contents

Pioneer Balanced ESG Fund | Annual Report | 7/31/24

		Total Automobiles	\$ 1,921,23
5	9,481	Honda Motor Co., Ltd. (A.D.R.)	\$ 1,921,236
		Automobiles — 0.4%	
		COMMON STOCKS — 63.6% of Net Assets	
es			Value

<b>IONEER INVESTMEN</b>	NTS Donnelley Financial VDI-W10-PF-0638 LSW PRABGOTV 01-Oct-2024 18:56 EST	844673 FIN3 1
NNUAL REPORT (FU		img0139c17b1 HTE BIU 0
		Page 3 of 44
19,155	PepsiCo., Inc.	\$ 3,307,494
	Total Beverages	\$ 3,307,494
	Biotechnology — 2.6%	
30,973	AbbVie, Inc.	\$ 5,739,917
10,513(c)	Vertex Pharmaceuticals, Inc.	5,211,504
	Total Biotechnology	\$ 10,951,421
	Building Products — 0.7%	
41,236	Johnson Controls International Plc	\$ 2,950,023
	Total Building Products	\$ 2,950,023
	Capital Markets — 2.8%	
58,811	Bank of New York Mellon Corp.	\$ 3,826,832
20,663	CME Group, Inc.	4,002,630
46,550	State Street Corp.	3,955,353
	Total Capital Markets	\$ 11,784,815
	Chemicals — 0.8%	
12,301	Air Products and Chemicals, Inc.	\$ 3,245,619
	Total Chemicals	\$ 3,245,619
	Communications Equipment — 2.9%	
124,848	Cisco Systems, Inc.	\$ 6,048,885
15,764	Motorola Solutions, Inc.	6,288,575
	Total Communications Equipment	\$ 12,337,460
	Construction Materials — 1.2%	
59,567	CRH Plc	\$ 5,104,892
	Total Construction Materials	\$ 5,104,892
	Electrical Equipment — 3.1%	
17,505	Eaton Corp. Plc	\$ 5,335,349
82,204	Prysmian S.p.A.	5,652,854
30,381	Vertiv Holdings Co., Class A	2,390,984
	Total Electrical Equipment	\$ 13,379,187

The accompanying notes are an integral part of these financial statements.

Pioneer Balanced ESG Fund | Annual Report | 7/31/24

3

Table of Contents

## Schedule of Investments | 7/31/24 (continued)

hares		Value
	Electronic Equipment, Instruments & Components —	
	1.4%	
24,456(c)	Keysight Technologies, Inc.	\$ 3,413,324
17,225	TE Connectivity, Ltd.	2,658,334
	Total Electronic Equipment, Instruments & Components	\$ 6,071,658
	Entertainment — 0.7%	
32,701	Walt Disney Co.	\$ 3,063,757
	Total Entertainment	\$ 3,063,757
	Financial Services — 2.4%	
42,809(c)	PayPal Holdings, Inc.	\$ 2,815,976
27,520	Visa, Inc., Class A	7,311,238
	Total Financial Services	\$ 10,127,214
	Food Products — 1.8%	
118,659	Glanbia Plc	\$ 2,374,462
79,092	Kraft Heinz Co.	2,784,829
39,585	Lamb Weston Holdings, Inc.	2,375,892
	Total Food Products	\$ 7,535,183
	Health Care Equipment & Supplies — 0.8%	

Health Care Equipment & Supplies - 0.8%

# 200G=1458b07x95sz

PIONEER INVESTMEN	<b>ITS</b> Donnelley Financial <sup>VDI-W10-PF-0638</sup> LSW PRABGOTV	01-Oct-2024 18:56 EST	844673 FIN3 1
NNUAL REPORT (FU			img0139c17b1 HTE BIU
			Page 4 of
8,075(c)	Intuitive Surgical, Inc.		\$ 3,590,226
	Total Health Care Equipment & Supplies		\$ 3,590,226
	Health Care Providers & Services — 2.7%		
62,955	Cardinal Health, Inc.		\$ 6,347,753
14,855	Cigna Group		5,179,493
	Total Health Care Providers & Services		\$ 11,527,246
	Insurance — 1.5%		
14,241	Chubb, Ltd.		\$ 3,925,674
49,393	Sun Life Financial, Inc.		2,450,387
	Total Insurance		\$ 6,376,061
	Interactive Media & Services — 5.9%		
145,852	Alphabet, Inc., Class A		\$ 25,019,452
	Total Interactive Media & Services		\$ 25,019,452
	Life Sciences Tools & Services — 0.5%		
9,063(c)	IQVIA Holdings, Inc.		\$ 2,231,582
	Total Life Sciences Tools & Services		\$ 2,231,582
	Machinery — 0.7%		
8,022	Deere & Co.		\$ 2,984,024
	Total Machinery		\$ 2,984,024

### The accompanying notes are an integral part of these financial statements.

### 4 Pioneer Balanced ESG Fund | Annual Report | 7/31/24

Shares		Value
	Metals & Mining — 1.8%	
9,458	Reliance, Inc.	\$ 2,880,528
102,274	Teck Resources, Ltd., Class B	5,012,449
	Total Metals & Mining	\$ 7,892,977
	Office REITs — 0.3%	
77,968	Piedmont Office Realty Trust, Inc., Class A	\$ 674,423
10,179	SL Green Realty Corp.	678,329
	Total Office REITs	\$ 1,352,752
	Oil, Gas & Consumable Fuels — 3.9%	
28,028	Phillips 66	\$ 4,077,513
57,291	Shell Plc (A.D.R.)	4,194,847
60,570	Targa Resources Corp.	8,193,910
	Total Oil, Gas & Consumable Fuels	\$ 16,466,270
	Personal Care Products — 0.5%	
112,006	Kenvue, Inc.	\$ 2,070,991
	Total Personal Care Products	\$ 2,070,991
	Pharmaceuticals — 3.2%	
12,544	Eli Lilly & Co.	\$ 10,088,763
19,479	Merck KGaA	3,495,254
	Total Pharmaceuticals	\$ 13,584,017
	Professional Services — 0.7%	
11,383	Automatic Data Processing, Inc.	\$ 2,989,403
	Total Professional Services	\$ 2,989,403
	Semiconductors & Semiconductor Equipment — 4.7%	
28,081(c)	Advanced Micro Devices, Inc.	\$ 4,057,143
12,083	Analog Devices, Inc.	2,795,765
109,505	Intel Corp.	3,366,184
4,130	Lam Research Corp.	3,804,721
23,708	Microchip Technology, Inc.	2,104,796
21,541	QUALCOMM, Inc.	3,897,844
	Total Semiconductors & Semiconductor Equipment	\$ 20,026,453
	Software — 6.3%	
10,420(c)	Adobe, Inc.	\$ 5,748,193
41,154	Microsoft Corp.	17,216,776

# 200G=i4s8h07x95sz

		2000-HadnorAddal
PIONEER INVESTMEN	NTS Donnelley Financial <sup>VDI-W10-PF-0638</sup> LSW PRABGOTV 01-Oct-2024 18:56 ES	ST 844673 FIN3 1 1
ANNUAL REPORT (FU	ICB	img0139c17b1 HTE BIU 0
		Page 5 of 44
29,762	Oracle Corp.	4,150,311
	Total Software	\$ 27,115,280
	Specialized REITs — 1.2%	
20,196	Crown Castle, Inc.	\$ 2,223,176
19,074	Digital Realty Trust, Inc.	2,851,372
	Total Specialized REITs	\$ 5,074,548

The accompanying notes are an integral part of these financial statements.

Pioneer Balanced ESG Fund | Annual Report | 7/31/24

5

Table of Contents

### Schedule of Investments | 7/31/24 (continued)

Shares		Value	
	Specialty Retail — 2.0%		
48,736	TJX Cos., Inc.	\$ 5,508,143	
8,019(c)	Ulta Beauty, Inc.	2,926,053	
	Total Specialty Retail	\$ 8,434,196	
	Technology Hardware, Storage & Peripherals — 2.2%		
100,356(c)	Pure Storage, Inc., Class A	\$ 6,014,335	
2,295	Samsung Electronics Co., Ltd. (G.D.R.) (144A)	3,532,005	
	Total Technology Hardware, Storage & Peripherals	\$ 9,546,340	
	Textiles, Apparel & Luxury Goods — 0.7%		
11,938(c)	Lululemon Athletica, Inc.	\$ 3,087,883	
	Total Textiles, Apparel & Luxury Goods	\$ 3,087,883	
	Trading Companies & Distributors — 2.4%		
54,840	AerCap Holdings NV	\$ 5,152,218	
23,955	Ferguson Plc	5,333,581	
	Total Trading Companies & Distributors	\$ 10,485,799	
	TOTAL COMMON STOCKS		
	(Cost \$162,232,742)	\$271,635,459	
Principal			
Amount USD (\$)			
	ASSET BACKED SECURITIES — 3.0% of Net		
	Assets		
53,268	Accelerated LLC, Series 2021-1H, Class C, 2.35%, 10/20/40 (144A)	\$ 49,399	
209,170	Affirm Asset Securitization Trust, Series 2024-X1, Class A, 6.27%, 5/15/29 (144A)	209,523	
100,000	American Credit Acceptance Receivables Trust, Series 2024-3, Class D, 6.04%, 7/12/30 (144A)	100,932	
000.000		007 101	

300,000	Amur Equipment Finance Receivables XI LLC, Series 2022-2A, Class D, 7.25%, 5/21/29 (144A)	307,481
100,000	Amur Equipment Finance Receivables XII LLC, Series 2023-1A, Class C, 6.36%, 12/20/29 (144A)	102,721
230,000	Amur Equipment Finance Receivables XIV LLC, Series 2024-2A, Class D, 5.97%, 10/20/31 (144A)	230,331
300,000(a)	Arbor Realty Commercial Real Estate Notes, Ltd., Series 2021-FL3, Class C, 7.293% (1 Month Term SOFR + 196 bps), 8/15/34 (144A)	297,027
250,000(a)	Arbor Realty Commercial Real Estate Notes, Ltd., Series 2022-FL1, Class C, 7.637% (SOFR30A + 230 bps), 1/15/37 (144A)	244,040
400,000(a)	Arbor Realty Commercial Real Estate Notes, Ltd., Series 2022-FL2, Class C, 8.779% (1 Month Term SOFR + 345 bps), 5/15/37 (144A)	395,296

able of Contents			
Principal			
Amount			
USD (\$)		Va	lue
	ASSET BACKED SECURITIES — (continued)		
100,000	Avis Budget Rental Car Funding AESOP LLC, Series 2024-1A, Class B, 5.85%, 6/20/30 (144A)	\$	101,497
120,000	Avis Budget Rental Car Funding AESOP LLC, Series 2024-1A, Class C, 6.48%, 6/20/30 (144A)		123,459
181,223	Blackbird Capital II Aircraft Lease, Ltd., Series 2021-1A, Class A, 2.443%, 7/15/46 (144A)		162,335
160,000(a)	BSPRT Issuer, Ltd., Series 2022-FL8, Class C, 7.637% (SOFR30A + 230 bps), 2/15/37 (144A)		155,002
90,723	BXG Receivables Note Trust, Series 2018-A, Class C, 4.44%, 2/2/34 (144A)		89,036

# 200G=i4s8h07x95sz

	h07x95sz				
<b>PIONEER INVESTMENTS</b>	Donnelley Financial	VDI-W10-PF-0638 2024.8.103 LSW PRABG0TV	01-Oct-2024 18:56 EST	844673 FIN3 1	1*
<b>ANNUAL REPORT (FUNDS</b>	5	ICB	img0139c17b1	hte biu	00
				Page 6 o	f 44
250,000(a) C	arlyle US CLO, Ltd., Serie	es 2019-4A, Class CR, 8.501%	(3 Month Term SOFR + 320 bps),	248,992	
4	15/35 (144A)				
118,835(d) C	ascade MH Asset Trust, S	Series 2019-MH1, Class A, 4.00	0%, 11/25/44 (144A)	111,508	
150,000 C	ascade MH Asset Trust, S	Series 2021-MH1, Class M1, 2.	992%, 2/25/46 (144A)	116,066	
130,000(d) C	FMT LLC, Series 2022-H	B9, Class M3, 3.25%, 9/25/37 (	(144A)	113,200	
166,575(d) C	FMT LLC, Series 2024-H	B13, Class A, 3.00%, 5/25/34 (	144A)	160,546	
100,000(d) C	FMT LLC, Series 2024-H	B13, Class M2, 3.00%, 5/25/34	(144A)	88,489	
200,000 C	ommercial Equipment Fir	nance LLC, Series 2021-A, Clas	ss C, 3.55%, 12/15/28 (144A)	195,408	
,	ontinental Finance Credit 44A)	Card ABS Master Trust, Series	s 2022-A, Class A, 6.19%, 10/15/30	401,165	
· ·	,	e Trust, Series 2020-3, Class A	a, 1.358%, 8/15/53 (144A)	74,926	
171,043 C	rossroads Asset Trust, Se	eries 2021-A, Class D, 2.52%, 4	1/20/26 (144A)	170,178	
100,000 D	ataBank Issuer, Series 20	021-1A, Class B, 2.65%, 2/27/5	1 (144A)	92,612	
350,000 D	ataBank Issuer, Series 20	024-1A, Class A2, 5.30%, 1/26/	54 (144A)	338,564	
100,000 D	ell Equipment Finance Tr	ust, Series 2024-1, Class D, 6.	12%, 9/23/30 (144A)	101,493	
400,000 E	xeter Automobile Receiva	ables Trust, Series 2023-5A, Cla	ass D, 7.13%, 2/15/30	415,978	
230,000 E	xeter Automobile Receiva	ables Trust, Series 2024-3A, Cla	ass D, 5.98%, 9/16/30	232,952	
780,000 E	xeter Automobile Receiva	ables Trust, Series 2024-4A, Cla	ass D, 5.81%, 12/16/30	784,812	
480,000(d) F	GRE Trust, Series 2024-	HE3, Class A, 5.937%, 7/25/54	(144A)	482,400	

The accompanying notes are an integral part of these financial statements.

Pioneer Balanced ESG Fund | Annual Report | 7/31/24

7

Table of Contents

### Schedule of Investments | 7/31/24 (continued)

Principal Amount				
USD (\$)			Va	lue
		ASSET BACKED SECURITIES — (continued)		
400,	,000(d)	Finance of America HECM Buyout, Series 2022-HB1, Class M3, 5.084%, 2/25/32 (144A)	\$	390,741
:	30,229	Foundation Finance Trust, Series 2021-1A, Class A, 1.27%, 5/15/41 (144A)		27,790
10	60,000	GLS Auto Receivables Issuer Trust, Series 2023-4A, Class D, 7.18%, 8/15/29 (144A)		166,655
10	60,000	GLS Auto Receivables Issuer Trust, Series 2024-2A, Class D, 6.19%, 2/15/30 (144A)		163,434
10	00,000	Hertz Vehicle Financing III LLC, Series 2024-1A, Class C, 6.70%, 1/25/29 (144A)		100,571
1	10,000	Hertz Vehicle Financing III LLC, Series 2024-2A, Class C, 6.70%, 1/27/31 (144A)		111,150
125,	,000(a)	HGI CRE CLO, Ltd., Series 2021-FL2, Class C, 7.242% (1 Month Term SOFR + 191 bps), 9/17/36 (144A)		122,244
1	94,500	HOA Funding LLC - HOA, Series 2021-1A, Class A2, 4.723%, 8/20/51 (144A)		150,411
1	14,327	Home Partners of America Trust, Series 2019-1, Class D, 3.406%, 9/17/39 (144A)		107,043
1	65,116	Home Partners of America Trust, Series 2019-2, Class E, 3.32%, 10/19/39 (144A)		154,477
1	00,000	HPEFS Equipment Trust, Series 2023-2A, Class D, 6.97%, 7/21/31 (144A)		102,395
40	60,000	HPEFS Equipment Trust, Series 2024-1A, Class D, 5.82%, 11/20/31 (144A)		465,010
10	00,000	HPEFS Equipment Trust, Series 2024-2A, Class D, 5.82%, 4/20/32 (144A)		101,269
24	40,000	Merchants Fleet Funding LLC, Series 2024-1A, Class C, 6.18%, 4/20/37 (144A)		243,269
1:	20,000	Merchants Fleet Funding LLC, Series 2024-1A, Class D, 6.85%, 4/20/37 (144A)		121,696
:	33,363	Mosaic Solar Loan Trust, Series 2019-2A, Class A, 2.88%, 9/20/40 (144A)		29,585
:	80,562	Mosaic Solar Loan Trust, Series 2020-1A, Class A, 2.10%, 4/20/46 (144A)		70,495
1	50,000	Nelnet Student Loan Trust, Series 2021-A, Class B1, 2.85%, 4/20/62 (144A)		128,419
;	85,378	NMEF Funding LLC, Series 2021-A, Class C, 2.58%, 12/15/27 (144A)		84,914
10	00,000	NMEF Funding LLC, Series 2022-B, Class C, 8.54%, 6/15/29 (144A)		100,050
:	52,864	Oportun Funding XIV LLC, Series 2021-A, Class C, 3.44%, 3/8/28 (144A)		51,369
214,	443(a)	ReadyCap Lending Small Business Loan Trust, Series 2023-3, Class A, 8.57% (PRIME + 7 bps), 4/25/48 (144A)		216,380

8	Pioneer Ba	lanced ESG Fund   Annual Report   7/31/24		
Table of Conter	<u>its</u>			
Principal Amount USD (\$)			Va	lue
		ASSET BACKED SECURITIES — (continued)		
	250,000	Republic Finance Issuance Trust, Series 2021-A, Class A, 2.30%, 12/22/31 (144A)	\$	242,715
	100,000	Republic Finance Issuance Trust, Series 2021-A, Class C, 3.53%, 12/22/31 (144A)		93,488
	250,000	Santander Bank Auto Credit-Linked Notes Series, Series 2024-A, Class E, 7.762%, 6/15/32 (144A)		251,950
	160,000	Santander Drive Auto Receivables Trust, Series 2024-2, Class D, 6.28%, 8/15/31		164,483

200G=i4s8h07x95sz					
PIONEER INVESTMENTS		LSW PRABGOTV	01-Oct-2024 18:56 EST		<b>44673 FIN3 1</b> 1 <sup>3</sup>
<b>ANNUAL REPORT (FUNDS</b>		ICB		img0139c17b1	HTE BIU OC
					Page 7 of 44
250,000 Se	CF Equipment Leasing LLC, S	Series 2021-1A, Class D, 1	.93%, 9/20/30 (144A)		238,543
100,000 S	CF Equipment Leasing LLC, S	Series 2024-1A, Class D, 6	.58%, 6/21/33 (144A)		102,401
55,138 Sj	oringCastle America Funding I	LLC, Series 2020-AA, Clas	s A, 1.97%, 9/25/37 (144A)		50,908
325,000(a) S <sup>-</sup>	WD, Ltd., Series 2022-FL3, 0	Class B, 7.287% (SOFR30	A + 195 bps), 11/15/38 (144A)		314,512
200,000 Sv	vitch ABS Issuer LLC, Series	2024-1A, Class A2, 6.28%	, 3/25/54 (144A)		203,238
100,000 Tr	color Auto Securitization Trus	st, Series 2024-2A, Class C	c, 6.93%, 4/17/28 (144A)		101,299
120,000 Tr	icon American Homes Trust, S	Series 2020-SFR2, Class E	E1, 2.73%, 11/17/39 (144A)		108,568
105,000 VI	ABS LLC, Series 2023-1A,	Class C, 9.26%, 12/24/29	(144A)		107,073
372,318(e) Vi	sta Point Securitization Trust,	Series 2024-CES1, Class	A1, 6.676%, 5/25/54 (144A)		376,507
88,607 W	elk Resorts LLC, Series 2019	-AA, Class C, 3.34%, 6/15	′38 (144A)		84,556
146,173 W	estgate Resorts LLC, Series 2	2022-1A, Class C, 2.488%	8/20/36 (144A)		140,747
280,000 W	estlake Automobile Receivabl	les Trust, Series 2024-2A,	Class D, 5.91%, 4/15/30 (144A	)	282,481
	DTAL ASSET BACKED SECU ost \$12,919,439)	URITIES		\$	12,770,204
C	OLLATERALIZED MORT	GAGE			
0	BLIGATIONS—2.5% of N	et Assets			
425,000(d) Bl	NOM Securitization Trust, Sei	ries 2022-RPL1, Class M2	3.00%, 2/25/61 (144A)	\$	326,415
100,000(d) Bi	inker Hill Loan Depositary Tru	ust, Series 2020-1, Class A	3, 3.253%, 2/25/55 (144A)		90,514
100,000(d) C	MT LLC, Series 2024-HB14,	Class M1, 3.00%, 6/25/34	(144A)		92,016
100,000(d) C	MT LLC, Series 2024-HB14,	Class M2, 3.00%, 6/25/34	(144A)		89,456

The accompanying notes are an integral part of these financial statements.

Pioneer Balanced ESG Fund | Annual Report | 7/31/24

9

Table of Contents

### Schedule of Investments | 7/31/24 (continued)

Principal Amount				
USD (\$)			Val	ue
		COLLATERALIZED MORTGAGE		
		OBLIGATIONS—(continued)		
500,0	00(d)	Citigroup Mortgage Loan Trust, Series 2018-RP3, Class M3, 3.25%, 3/25/61 (144A)	\$	426,449
649,8	20(d)	Citigroup Mortgage Loan Trust, Series 2021-INV2, Class B1W, 2.987%, 5/25/51 (144A)		532,152
150,0	00(a)	Connecticut Avenue Securities Trust, Series 2022-R02, Class 2M2, 8.347% (SOFR30A + 300 bps), 1/25/42 (144A)		154,401
100,0	00(a)	Connecticut Avenue Securities Trust, Series 2024-R03, Class 2M2, 7.298% (SOFR30A + 195 bps), 3/25/44 (144A)		100,802
100,0	00(a)	Connecticut Avenue Securities Trust, Series 2024-R05, Class 2M2, 7.036% (SOFR30A + 170 bps), 7/25/44 (144A)		100,125
210,0	00(a)	Eagle Re, Ltd., Series 2023-1, Class M1B, 9.297% (SOFR30A + 395 bps), 9/26/33 (144A)		217,786
92	2,368	Federal Home Loan Mortgage Corp. REMICs, Series 3816, Class HA, 3.50%, 11/15/25		91,198
11,5	45(a)	Federal Home Loan Mortgage Corp. REMICs, Series 3868, Class FA, 5.852% (SOFR30A + 51 bps), 5/15/41		11,383
95,067	7(a)(f)	Federal Home Loan Mortgage Corp. REMICs, Series 4091, Class SH, 1.098% (SOFR30A + 644 bps), 8/15/42		12,782
75,9	969(f)	Federal Home Loan Mortgage Corp. REMICs, Series 4999, Class QI, 4.00%, 5/25/50		15,402
99,6	568(f)	Federal Home Loan Mortgage Corp. REMICs, Series 5067, Class GI, 4.00%, 12/25/50		20,771
485,0	00(a)	Federal Home Loan Mortgage Corp. STACR REMIC Trust, Series 2021-HQA3, Class B1, 8.697% (SOFR30A + 335 bps), 9/25/41 (144A)		499,805
400,0	00(a)	Federal Home Loan Mortgage Corp. STACR REMIC Trust, Series 2021-HQA3, Class M2, 7.447% (SOFR30A + 210 bps), 9/25/41 (144A)		403,440
12,4	76(a)	Federal National Mortgage Association REMICs, Series 2006-104, Class GF, 5.782% (SOFR30A + 43 bps), 11/25/36	F	12,316
17,1	54(a)	Federal National Mortgage Association REMICs, Series 2006-23, Class FP, 5.762% (SOFR30A + 41 bps), 4/25/36		16,887
6,5	i07(a)	Federal National Mortgage Association REMICs, Series 2007-93, Class FD, 6.012% (SOFR30A + 66 bps), 9/25/37		6,439
41,3	22(a)	Federal National Mortgage Association REMICs, Series 2011-63, Class FG, 5.912% (SOFR30A + 56 bps), 7/25/41		40,808

PIONEER INVESTMENTS	Ede North Company and Company an	844673 F	
NNUAL REPORT (FUND	S ICB img0139c17b	п	TE BIU age 8 of 4
Principal Amount USD (\$)		Value	
	<b>OBLIGATIONS—(continued)</b> Federal National Mortgage Association REMICs, Series 2020-83, Class EI, 4.00%, 11/25/50	\$ 13,148	
. ()	Government National Mortgage Association, Series 2019-159, Class CI, 3.50%, 12/20/49	47,34	
236,077(a)(f)	Government National Mortgage Association, Series 2020-9, Class SA, 0.000% (1 Month Term SOFR + 324 bps), 1/20/50	4,848	
160,000(d)	GS Mortgage-Backed Securities Corp. Trust, Series 2022-PJ4, Class A33, 3.00%, 9/25/52 (144A)	114,176	6
284,442(d)	GS Mortgage-Backed Securities Trust, Series 2022-PJ1, Class A4, 2.50%, 5/28/52 (144A)	228,843	3
68,968(a)	Home Re, Ltd., Series 2019-1, Class M1, 7.112% (SOFR30A + 176 bps), 5/25/29 (144A)	69,000	C
100,000(d)	Homeward Opportunities Fund I Trust, Series 2020-2, Class A3, 3.196%, 5/25/65 (144A)	95,904	1
100,000(d)	Imperial Fund Mortgage Trust, Series 2021-NQM2, Class B1, 3.295%, 9/25/56 (144A)	71,311	1
100,000(d)	Imperial Fund Mortgage Trust, Series 2021-NQM2, Class M1, 2.489%, 9/25/56 (144A)	69,042	2
294,927	IMS Ecuadorian Mortgage Trust, Series 2021-1, Class GA, 3.40%, 8/18/43 (144A)	275,019	Э
122,256(d)	JP Morgan Mortgage Trust, Series 2021-13, Class B1, 3.14%, 4/25/52 (144A)	101,136	3
277,377(d)	JP Morgan Mortgage Trust, Series 2021-7, Class B2, 2.797%, 11/25/51 (144A)	219,758	3
119,887(d)	JP Morgan Mortgage Trust, Series 2021-INV1, Class B1, 2.978%, 10/25/51 (144A)	98,250	C
800,000(d)	JP Morgan Mortgage Trust, Series 2022-2, Class A5A, 2.50%, 8/25/52 (144A)	524,356	6
210,000(d)	JP Morgan Mortgage Trust, Series 2022-4, Class A5, 3.00%, 10/25/52 (144A)	149,359	9
657,316(d)	JP Morgan Mortgage Trust, Series 2022-8, Class B2, 4.683%, 1/25/53 (144A)	595,802	2
250,000(d)	JP Morgan Mortgage Trust, Series 2022-LTV1, Class M1, 3.521%, 7/25/52 (144A)	164,697	7
325,882(d)	Mello Mortgage Capital Acceptance, Series 2021-INV2, Class A15, 2.50%, 8/25/51 (144A)	262,166	6
	Mello Mortgage Capital Acceptance, Series 2021-INV2, Class A5, 2.50%, 8/25/51 (144A)	197,557	
	MFA Trust, Series 2020-NQM1, Class A3, 2.30%, 8/25/49 (144A)	34,663	
300,000(d)	Mill City Mortgage Loan Trust, Series 2019-GS2, Class M3, 3.25%, 8/25/59 (144A)	251,237	7

The accompanying notes are an integral part of these financial statements.

Pioneer Balanced ESG Fund | Annual Report | 7/31/24

Table of Contents

### Schedule of Investments | 7/31/24 (continued)

Principal Amount JSD (\$)		Value
ISD (\$)		value
41,931(a)	OBLIGATIONS—(continued) Oaktown Re V, Ltd., Series 2020-2A, Class M2, 10.712% (SOFR30A + 536 bps), 10/25/30 (144A) 3	\$ 42,474
		. ,
548,983(d)	PRMI Securitization Trust, Series 2021-1, Class B1, 2.478%, 4/25/51 (144A)	433,511
259,824(d)	Provident Funding Mortgage Trust, Series 2021-2, Class A9, 2.25%, 4/25/51 (144A)	209,517
150,000(a)	Radnor Re, Ltd., Series 2023-1, Class M1A, 8.047% (SOFR30A + 270 bps), 7/25/33 (144A)	151,870
296,691(d)	RCKT Mortgage Trust, Series 2021-3, Class A25, 2.50%, 7/25/51 (144A)	239,068
270,604(d)	RCKT Mortgage Trust, Series 2021-4, Class B1A, 3.007%, 9/25/51 (144A)	222,586
385,000(d)	RCKT Mortgage Trust, Series 2022-3, Class A17, 3.00%, 5/25/52 (144A)	272,084
33,609(d)	RMF Proprietary Issuance Trust, Series 2019-1, Class A, 2.75%, 10/25/63 (144A)	29,771
289,079(d)	RMF Proprietary Issuance Trust, Series 2021-2, Class A, 2.125%, 9/25/61 (144A)	252,749
150,000(d)	Sequoia Mortgage Trust, Series 2022-1, Class A7, 2.50%, 2/25/52 (144A)	98,761
140,000(a)	Towd Point Mortgage Trust, Series 2019-HY1, Class B2, 7.614% (1 Month Term SOFR + 226 bps), 10/25/48 (144A)	139,965
270,000(a)	Triangle Re, Ltd., Series 2023-1, Class M1A, 8.747% (SOFR30A + 340 bps), 11/25/33 (144A)	275,312
400,000(d)	UWM Mortgage Trust, Series 2021-INV1, Class A5, 2.50%, 8/25/51 (144A)	264,930
675,000(d)	UWM Mortgage Trust, Series 2021-INV2, Class A5, 2.50%, 9/25/51 (144A)	447,563
44,943(d)	Visio Trust, Series 2019-2, Class A1, 2.722%, 11/25/54 (144A)	43,252
359,324(d)	Wells Fargo Mortgage Backed Securities Trust, Series 2020-5, Class B2, 2.911%, 9/25/50 (144A)	302,838
100,000(d)	Wells Fargo Mortgage Backed Securities Trust, Series 2022-2, Class A5, 3.00%, 12/25/51 (144A)	71,184
335,000(d)	Wells Fargo Mortgage Backed Securities Trust, Series 2022-2, Class A6, 2.50%, 12/25/51 (144A)	219,646
	TOTAL COLLATERALIZED MORTGAGE OBLIGATIONS (Cost \$11,875,339)	\$ 10,566,041
	COMMERCIAL MORTGAGE-BACKED	
	SECURITIES—1.5% of Net Assets	
300,000	Benchmark Mortgage Trust, Series 2018-B8, Class A4, 3.963%, 1/15/52	\$ 288,396

### The accompanying notes are an integral part of these financial statements.

11

# 200G=:4s8h07x95sz

PIONEER INVESTMENTS	Donnelley Financial	VDI-W10-PF-0638 2024.8.103 LSWPRABGOTV	01-Oct-2024 18:56 EST		844673 FIN3 1	1*
ANNUAL REPORT (FUNDS		ICB		img0139c17b1	hte biu	0C
					Page 9 o	f 44

Principal . Amount

13

Amount USD (\$)			Val	ue
		COMMERCIAL MORTGAGE-BACKED		
		SECURITIES—(continued)		
200,0	00(d)	Benchmark Mortgage Trust, Series 2022-B34, Class AM, 3.83%, 4/15/55	\$	176,430
20	7,730	Citigroup Commercial Mortgage Trust, Series 2018-C5, Class A3, 3.963%, 6/10/51		200,271
350,0	00(a)	COMM Mortgage Trust, Series 2024-WCL1, Class A, 7.169% (1 Month Term SOFR + 184 bps), 6/15/41 (144A)		346,172
	377	Credit Suisse First Boston Mortgage Securities Corp., Series 2005-C2, Class AMFX, 4.877%, 4/15/37		374
250,0	00(d)	CSAIL Commercial Mortgage Trust, Series 2015-C4, Class AS, 4.174%, 11/15/48		242,257
12,0	58(a)	Federal Home Loan Mortgage Corp. Multifamily Structured Credit Risk, Series 2021-MN1, Class M1, 7.347% (SOFR30A + 200 bps), 1/25/51 (144A)		11,986
550,0	00(a)	Federal Home Loan Mortgage Corp. Multifamily Structured Credit Risk, Series 2021-MN3, Class M2, 9.347% (SOFR30A + 400 bps), 11/25/51 (144A)		556,252
21:	3,177	Freddie Mac Multifamily Structured Pass Through Certificates, Series K729, Class A2, 3.136%, 10/25/24		211,584
100,0	00(d)	FREMF Mortgage Trust, Series 2017-KW03, Class B, 4.074%, 7/25/27 (144A)		93,815
109,7	'45(a)	FREMF Mortgage Trust, Series 2019-KF64, Class B, 7.751% (SOFR30A + 241 bps), 6/25/26		106,483
		(144A)		
105,5	511(a)	FREMF Mortgage Trust, Series 2019-KF66, Class B, 7.851% (SOFR30A + 251 bps), 7/25/29 (144A)		98,278
250,0	00(d)	FREMF Trust, Series 2018-KW04, Class B, 3.925%, 9/25/28 (144A)		222,249
811,748	3(d)(f)	Government National Mortgage Association, Series 2017-21, Class IO, 0.632%, 10/16/58		29,364
400,0	00(a)	GS Mortgage Securities Corportation Trust, Series 2021-IP, Class D, 7.543% (1 Month Term SOFR + 221 bps), 10/15/36 (144A)		388,841
220,0	00(a)	HILT Commercial Mortgage Trust, Series 2024-ORL, Class A, 6.87% (1 Month Term SOFR + 154 bps), 5/15/37 (144A)		219,175
100,0	00(d)	HTL Commercial Mortgage Trust, Series 2024-T53, Class B, 6.555%, 5/10/39 (144A)		100,994
37	5,000	JP Morgan Chase Commercial Mortgage Securities Trust, Series 2018-WPT, Class AFX, 4.248%, 7/5/33 (144A)		343,315
250	0,000	JPMDB Commercial Mortgage Securities Trust, Series 2018-C8, Class A4, 4.211%, 6/15/51		239,299
2,450,000	0(d)(f)	JPMDB Commercial Mortgage Securities Trust, Series 2018-C8, Class XB, 0.119%, 6/15/51		11,360

The accompanying notes are an integral part of these financial statements.

Pioneer Balanced ESG Fund | Annual Report | 7/31/24

Table of Contents

## Schedule of Investments | 7/31/24 (continued)

incipal nount				
SD (\$)			Value	)
		COMMERCIAL MORTGAGE-BACKED		
		SECURITIES—(continued)		
	250,000	Key Commercial Mortgage Securities Trust, Series 2019-S2, Class A3, 3.469%, 6/15/52 (144A)	\$	232,962
25	0,000(a)	MF1 Multifamily Housing Mortgage Loan Trust, Series 2021-FL5, Class D, 7.949% (1 Month Term SOFR + 261 bps), 7/15/36 (144A)		245,441
30	0,000(d)	Morgan Stanley Capital I Trust, Series 2018-MP, Class A, 4.276%, 7/11/40 (144A)		267,449
15	0,000(a)	ORL Trust, Series 2023-GLKS, Class A, 7.679% (1 Month Term SOFR + 235 bps), 10/19/36 (144A)		150,187
	50,000	Palisades Center Trust, Series 2016-PLSD, Class A, 2.713%, 4/13/33 (144A)		31,000
50	0,000(a)	Ready Capital Mortgage Financing LLC, Series 2021-FL7, Class D, 8.414% (1 Month Term SOFR + 306 bps), 11/25/36 (144A)		487,953
12	5,000(d)	Soho Trust, Series 2021-SOHO, Class A, 2.697%, 8/10/38 (144A)		89,357
32	5,000(a)	Taubman Centers Commercial Mortgage Trust, Series 2022-DPM, Class B, 8.261% (1 Month Term SOFR + 293 bps), 5/15/37 (144A)		326,219
21	0,000(d)	THPT Mortgage Trust, Series 2023-THL, Class A, 6.994%, 12/10/34 (144A)		214,339
30	8,631(a)	TTAN, Series 2021-MHC, Class B, 6.543% (1 Month Term SOFR + 121 bps), 3/15/38 (144A)		305,544
980,8	845(d)(f)	Wells Fargo Commercial Mortgage Trust, Series 2015-NXS3, Class XA, 0.867%, 9/15/57		6,811
2,998,	538(d)(f)	Wells Fargo Commercial Mortgage Trust, Series 2016-LC24, Class XA, 1.60%, 10/15/49		78,151
		TOTAL COMMERCIAL MORTGAGE-BACKED SECURITIES (Cost \$6,770,476)	\$	6,322,308
		CONVERTIBLE CORPORATE BONDS — 0.7% of		
		Net Assets		
		REITs — 0.7%		
3,	,227,000	Redwood Trust, Inc., 7.75%, 6/15/27	\$3,	170,527
		Total REITs	\$	3,170,527

# 200G=i4s8h07x95sz

				2000=14801107.83	JJSZ	
PIONEER INVESTMENT	S Donnelley Financial	VDI-W10-PF-0638 2024.8.103 LSWPRABG0TV	01-Oct-2024 18:56 EST	8	844673 FIN3 1	1*
<b>ANNUAL REPORT (FUNI</b>	DS	ICB		img0139c17b1	HTE BIU	0C
					Page 10	of 44
	TOTAL CONVERTIBLE C	ORPORATE BONDS				
	(Cost \$2,999,652)			\$	3,170,527	
	CORPORATE BONDS	— 11.7% of Net Assets				
	Advertising — 0.1%					
375,000(g)	Omnicom Group, Inc., 5.30	0%, 11/1/34		\$	374,806	
	Total Advertising				\$ 374,806	

### The accompanying notes are an integral part of these financial statements.

14 Pioneer Balanced ESG Fund | Annual Report | 7/31/24

Table of Contents

D (\$)		Val	ue
	Airlines — 0.1%		
110,156	Air Canada 2017-1 Class AA Pass Through Trust, 3.30%, 1/15/30 (144A)	\$	102,090
60,000	Delta Air Lines, Inc./SkyMiles IP, Ltd., 4.75%, 10/20/28 (144A)		59,399
120,000(g)	United Airlines, Inc. Pass-Through Trust, 5.45%, 2/15/37		122,308
	Total Airlines		\$ 283,797
	Auto Manufacturers — 0.5%		
345,000	American Honda Finance Corp., 5.05%, 7/10/31	\$	349,351
85,000	Cummins, Inc., 5.15%, 2/20/34		87,113
150,000	Cummins, Inc., 5.45%, 2/20/54		150,833
165,000	General Motors Financial Co., Inc., 3.10%, 1/12/32		142,074
90,000	General Motors Financial Co., Inc., 5.75%, 2/8/31		92,093
440,000	General Motors Financial Co., Inc., 6.10%, 1/7/34		453,259
285,000	Hyundai Capital America, 5.80%, 4/1/30 (144A)		295,646
125,000	Hyundai Capital America, 6.20%, 9/21/30 (144A)		132,547
325,000	Mercedes-Benz Finance North America LLC, 4.85%, 1/11/29 (144A)		328,041
	Total Auto Manufacturers	\$	2,030,957
	Banks — 4.4%		
400,000(d)	ABN AMRO Bank NV, 3.324% (5 Year CMT Index + 190 bps), 3/13/37 (144A)	\$	336,361
200,000	ABN AMRO Bank NV, 4.80%, 4/18/26 (144A)		198,087
285,000(d)	Australia & New Zealand Banking Group, Ltd., 5.731% (5 Year CMT Index + 162 bps), 9/18/34 (144A)		289,485
200,000	Banco Bilbao Vizcaya Argentaria S.A., 5.381%, 3/13/29		204,423
200,000	Banco Santander Chile, 2.70%, 1/10/25 (144A)		197,508
600,000(d)	Banco Santander S.A., 3.225% (1 Year CMT Index + 160 bps), 11/22/32		509,968
200,000(d)(g)(h)	Banco Santander S.A., 8.00% (5 Year CMT Index + 391 bps)		202,067
335,000(d)	Bank of America Corp., 2.572% (SOFR + 121 bps), 10/20/32		284,619
55,000(d)	Bank of New York Mellon Corp., 5.606% (SOFR + 177 bps), 7/21/39		55,873
565,000(d)	Bank of Nova Scotia, 4.588% (5 Year CMT Index + 205 bps), 5/4/37		521,787
445,000(d)	Barclays Plc, 5.746% (1 Year CMT Index + 300 bps), 8/9/33		455,305
225,000(d)	BNP Paribas S.A., 2.159% (SOFR + 122 bps), 9/15/29 (144A)		200,571

The accompanying notes are an integral part of these financial statements.

Table of Contents

### Pioneer Balanced ESG Fund | Annual Report | 7/31/24

### 15

## Schedule of Investments | 7/31/24 (continued)

#### Principal Amount USD (\$)

D (\$)			Value	
		Banks — (continued)		
	260,000(d)	BNP Paribas S.A., 5.176% (SOFR + 152 bps), 1/9/30 (144A)	\$ 262,780	
	270,000(d)	CaixaBank S.A., 6.84% (SOFR + 277 bps), 9/13/34 (144A)	293,445	
	220,000(d)	Citigroup, Inc., 2.52% (SOFR + 118 bps), 11/3/32	185,359	
	205,000(d)	Citigroup, Inc., 4.91% (SOFR + 209 bps), 5/24/33	201,372	
	225,000(d)	Citizens Financial Group, Inc., 5.718% (SOFR + 191 bps), 7/23/32	227,771	
	135,000(d)	Citizens Financial Group, Inc., 5.841% (SOFR + 201 bps), 1/23/30	137,232	
	375,000(d)	Comerica Bank, 5.332% (SOFR + 261 bps), 8/25/33	343,486	
	275,000(d)	Danske Bank A/S, 5.427% (1 Year CMT Index + 95 bps), 3/1/28 (144A)	278,393	
	630,000	Federation des Caisses Desjardins du Quebec, 5.25%, 4/26/29 (144A)	639,601	

		200G=14s8h0/x95sz
PIONEER INVESTMEN	NTS Donnelley Financial VDI-W10-PF-0638 LSW PRABGOTV 01-Oct-2024 18:56 EST	844673 FIN3 1 1*
<b>ANNUAL REPORT (FU</b>	NDS ICB	img0139c17b1 HTE BIU OC
		Page 11 of 44
210,000(d)	Goldman Sachs Group, Inc., 2.65% (SOFR + 126 bps), 10/21/32	178,836
195,000(d)	Goldman Sachs Group, Inc., 3.272% (3 Month Term SOFR + 146 bps), 9/29/25	194,219
140,000(d)	Goldman Sachs Group, Inc., 4.223% (3 Month Term SOFR + 156 bps), 5/1/29	136,768
225,000(d)	Goldman Sachs Group, Inc., 5.33% (SOFR + 155 bps), 7/23/35	226,671
305,000(d)	HSBC Holdings Plc, 2.206% (SOFR + 129 bps), 8/17/29	273,840
335,000(d)	HSBC Holdings Plc, 2.871% (SOFR + 141 bps), 11/22/32	285,386
200,000(d)	HSBC Holdings Plc, 6.161% (SOFR + 197 bps), 3/9/29	207,681
200,000(d)	ING Groep NV, 4.252% (SOFR + 207 bps), 3/28/33	189,650
585,000(d)(h)	ING Groep NV, 4.25% (5 Year CMT Index + 286 bps)	463,793
250,000(d)	Intesa Sanpaolo S.p.A., 7.778% (1 Year CMT Index + 390 bps), 6/20/54 (144A)	268,549
380,000	Intesa Sanpaolo S.p.A., 7.80%, 11/28/53 (144A)	431,550
275,000(d)	JPMorgan Chase & Co., 2.545% (SOFR + 118 bps), 11/8/32	234,323
90,000(d)	JPMorgan Chase & Co., 4.586% (SOFR + 180 bps), 4/26/33	87,466
300,000(d)	JPMorgan Chase & Co., 5.04% (SOFR + 119 bps), 1/23/28	301,359
215,000(d)	JPMorgan Chase & Co., 5.766% (SOFR + 149 bps), 4/22/35	225,335
500,000	KeyBank N.A./Cleveland OH, 4.15%, 8/8/25	493,526
105,000(d)	KeyCorp, 6.401% (SOFR + 242 bps), 3/6/35	109,527
205,000(d)(h)	Lloyds Banking Group Plc, 8.00% (5 Year CMT Index + 391 bps)	212,856

### The accompanying notes are an integral part of these financial statements.

#### Pioneer Balanced ESG Fund | Annual Report | 7/31/24 16

ble of Contents			
Principal Amount JSD (\$)		Va	lue
	Banks — (continued)		
300,000(d)	Macquarie Group, Ltd., 2.691% (SOFR + 144 bps), 6/23/32 (144A)	\$	254,523
175,000(d)	Macquarie Group, Ltd., 2.871% (SOFR + 153 bps), 1/14/33 (144A)		147,951
200,000(d)	Mitsubishi UFJ Financial Group, Inc., 2.494% (1 Year CMT Index + 97 bps), 10/13/32		169,57 <sup>.</sup>
210,000(d)	Mitsubishi UFJ Financial Group, Inc., 5.426% (1 Year CMT Index + 100 bps), 4/17/35		214,76
175,000(d)	Morgan Stanley, 5.173% (SOFR + 145 bps), 1/16/30		177,068
290,000(d)	Morgan Stanley, 5.297% (SOFR + 262 bps), 4/20/37		284,512
150,000(d)	Morgan Stanley, 5.32% (SOFR + 156 bps), 7/19/35		151,230
70,000(d)	Morgan Stanley, 5.652% (SOFR + 101 bps), 4/13/28		71,32
180,000(d)	Morgan Stanley, 5.942% (5 Year CMT Index + 180 bps), 2/7/39		183,09
65,000(d)	Morgan Stanley, 5.948% (5 Year CMT Index + 243 bps), 1/19/38		66,40
210,000(d)	NatWest Group Plc, 6.475% (5 Year CMT Index + 220 bps), 6/1/34		217,72
355,000(a)	NatWest Markets Plc, 6.505% (SOFR + 114 bps), 5/17/29 (144A)		356,324
585,000(d)(h)	Nordea Bank Abp, 3.75% (5 Year CMT Index + 260 bps) (144A)		494,968
65,000(d)	PNC Financial Services Group, Inc., 5.30% (SOFR + 134 bps), 1/21/28		65,59
190,000(d)	PNC Financial Services Group, Inc., 6.875% (SOFR + 228 bps), 10/20/34		211,453
195,000(d)	Santander Holdings USA, Inc., 2.49% (SOFR + 125 bps), 1/6/28		181,739
65,000(d)	Santander Holdings USA, Inc., 6.124% (SOFR + 123 bps), 5/31/27		65,85
425,000(d)	Standard Chartered Plc, 6.296% (1 Year CMT Index + 258 bps), 7/6/34 (144A)		450,61
225,000(d)	Toronto-Dominion Bank, 7.25% (5 Year CMT Index + 298 bps), 7/31/84		226,08
60,000(d)	Truist Financial Corp., 5.435% (SOFR + 162 bps), 1/24/30		60,92
200,000(d)	Truist Financial Corp., 7.161% (SOFR + 245 bps), 10/30/29		215,428
385,000(d)	UBS Group AG, 2.746% (1 Year CMT Index + 110 bps), 2/11/33 (144A)		323,548
2,500,000(d)(h)	UBS Group AG, 4.875% (5 Year CMT Index + 340 bps) (144A)		2,354,439
200,000(d)	UBS Group AG, 4.988% (1 Year CMT Index + 240 bps), 8/5/33 (144A)		195,252

The accompanying notes are an integral part of these financial statements.

Pioneer Balanced ESG Fund | Annual Report | 7/31/24

### Table of Contents

## Schedule of Investments | 7/31/24 (continued)

Principal Amount USD (\$)

	Banks — (continued)	
350,000(d)	UniCredit S.p.A., 2.569% (1 Year CMT Index + 230 bps), 9/22/26 (144A)	\$ 338,507
230,000(d)	UniCredit S.p.A., 5.459% (5 Year CMT Index + 475 bps), 6/30/35 (144A)	220,795
200,000(d)	UniCredit S.p.A., 7.296% (5 Year USD Swap Rate + 491 bps), 4/2/34 (144A)	207,676

Value

		200G=i4s8h07x95sz
IONEER INVESTMEN	ITS Donnelley Financial VDI-W10-PF-0638 LSW PRABG0TV 01-Oct-2024 18:56 EST	844673 FIN3 1
NNUAL REPORT (FU	NDS ICB	img0139c17b1 HTE BIU
		Page 12 of
530,000(d)	US Bancorp, 2.491% (5 Year CMT Index + 95 bps), 11/3/36	427,310
80,000(d)	US Bancorp, 5.384% (SOFR + 156 bps), 1/23/30	81,570
	Total Banks	\$ 18,963,081
	Beverages — 0.1%	
215,000	Coca-Cola Co., 5.00%, 5/13/34	\$ 221,278
	Total Beverages	\$ 221,278
	Biotechnology — 0.1%	
165,000	Amgen, Inc., 5.25%, 3/2/33	\$ 167,688
115,000	Royalty Pharma Plc, 5.15%, 9/2/29	115,781
145,000	Royalty Pharma Plc, 5.40%, 9/2/34	144,883
	Total Biotechnology	\$ 428,352
	Building Materials — 0.0%†	
60,000	Miter Brands Acquisition Holdco, Inc./MIWD Borrower LLC, 6.75%, 4/1/32 (144A)	\$ 60,876
140,000	Owens Corning, 5.70%, 6/15/34	144,761
	Total Building Materials	\$ 205,637
	Commercial Services — 0.3%	
200,000	Ashtead Capital, Inc., 5.50%, 8/11/32 (144A)	\$ 199,884
200,000	Ashtead Capital, Inc., 5.95%, 10/15/33 (144A)	205,416
55,000	Element Fleet Management Corp., 5.643%, 3/13/27 (144A)	55,748
235,000	Element Fleet Management Corp., 6.319%, 12/4/28 (144A)	246,539
170,000	S&P Global, Inc., 5.25%, 9/15/33 (144A)	175,833
280,000	Verisk Analytics, Inc., 5.25%, 6/5/34	282,657
	Total Commercial Services	\$ 1,166,077
	Distribution/Wholesale — 0.0%†	
30,000	Velocity Vehicle Group LLC, 8.00%, 6/1/29 (144A)	\$ 30,900
	Total Distribution/Wholesale	\$ 30,900
	Diversified Financial Services — 1.0%	
850,000	AerCap Ireland Capital DAC/AerCap Global Aviation Trust, 3.30%, 1/30/32	\$ 748,257
120,000(d)	Ally Financial, Inc., 6.184% (SOFR + 229 bps), 7/26/35	120,548

### The accompanying notes are an integral part of these financial statements.

### 18

Table of Contents

Principal

nount SD (\$)		Va	lue
	Diversified Financial Services — (continued)		
245,000	Ameriprise Financial, Inc., 5.15%, 5/15/33	\$	248,753
30,000	Avolon Holdings Funding, Ltd., 5.75%, 11/15/29 (144A)		30,549
570,000	Avolon Holdings Funding, Ltd., 6.375%, 5/4/28 (144A)		589,381
100,000	BlackRock Funding, Inc., 5.35%, 1/8/55		100,243
290,000(d)	Capital One Financial Corp., 2.359% (SOFR + 134 bps), 7/29/32		230,695
40,000(d)	Capital One Financial Corp., 5.268% (SOFR + 237 bps), 5/10/33		39,444
165,000(d)	Capital One Financial Corp., 5.884% (SOFR + 199 bps), 7/26/35		167,390
220,000(d)	Charles Schwab Corp., 5.853% (SOFR + 250 bps), 5/19/34		228,198
185,000	Freedom Mortgage Holdings LLC, 9.125%, 5/15/31 (144A)		181,994
185,000	Freedom Mortgage Holdings LLC, 9.25%, 2/1/29 (144A)		186,325
120,000	LPL Holdings, Inc., 5.70%, 5/20/27		121,271
140,000(g)	Nationstar Mortgage Holdings, Inc., 6.50%, 8/1/29 (144A)		139,793
445,000	Nomura Holdings, Inc., 2.999%, 1/22/32		381,122
225,000	Nomura Holdings, Inc., 5.605%, 7/6/29		230,261
305,000	OneMain Finance Corp., 4.00%, 9/15/30		266,983
110,000(d)(g)	Synchrony Financial, 5.935% (SOFR + 213 bps), 8/2/30		110,678
163,000	United Wholesale Mortgage LLC, 5.50%, 4/15/29 (144A)		157,159
	Total Diversified Financial Services		\$ 4,279,044
	Electric — 0.5%		
115,000	AEP Texas, Inc., 5.45%, 5/15/29	\$	117,480
195,000(d)	Algonquin Power & Utilities Corp., 4.75% (5 Year CMT Index + 325 bps), 1/18/82		178,258
50,000(e)	Algonquin Power & Utilities Corp., 5.365%, 6/15/26		50,122
125,000	American Electric Power Co., Inc., 4.30%, 12/1/28		122,303
220,000	Consolidated Edison Co. of New York, Inc., 4.625%, 12/1/54		191,573
76,000(e)	Dominion Energy, Inc., 3.071%, 8/15/24		75,919
250,000	Duke Energy Carolinas LLC, 3.95%, 3/15/48		198,554
350,000	Entergy Louisiana LLC, 5.35%, 3/15/34		356,734
170,000	ITC Holdings Corp., 5.65%, 5/9/34 (144A)		174,324

# 200G=i4s8h07x95sz

19

				2000-14001	UTROOOL	
PIONEER INVESTMEN	TS Donnelley Financial	VDI-W10-PF-0638 2024.8.103 LSW PRABGOTV	01-Oct-2024 18:56 EST		844673 FIN3 1	1*
<b>ANNUAL REPORT (FU</b>	NDS	ICB		img0139c17b1	hte biu	0C
					Page 13	of 44
185,000	NextEra Energy Capital Ho	ldings, Inc., 6.051%, 3/1/25			185,763	
205,000	Puget Energy, Inc., 2.379%	o, 6/15/28			185,212	
133,000	Puget Energy, Inc., 4.10%,	6/15/30			125,614	

The accompanying notes are an integral part of these financial statements.

Pioneer Balanced ESG Fund | Annual Report | 7/31/24

Table of Contents

Schedule of Investments | 7/31/24 (continued)

ISD (\$)		Va	llue
	Electric — (continued)		
120,000	Puget Energy, Inc., 4.224%, 3/15/32	\$	110,088
85,000	Southern California Edison Co., 5.45%, 6/1/31		87,763
200,000	Virginia Electric and Power Co., 4.45%, 2/15/44		174,334
	Total Electric		\$ 2,334,041
	Energy-Alternate Sources — 0.0%†		
34,987	Alta Wind Holdings LLC, 7.00%, 6/30/35 (144A)	\$	35,054
	Total Energy-Alternate Sources		\$ 35,054
	Food — 0.1%		
215,000	Smithfield Foods, Inc., 2.625%, 9/13/31 (144A)	\$	175,688
155,000	Smithfield Foods, Inc., 3.00%, 10/15/30 (144A)		134,757
4,000	Smithfield Foods, Inc., 5.20%, 4/1/29 (144A)		3,954
	Total Food		\$ 314,399
	Gas — 0.3%		
515,000	Atmos Energy Corp., 5.90%, 11/15/33	\$	549,502
325,000	Boston Gas Co., 3.15%, 8/1/27 (144A)		307,645
60,000	CenterPoint Energy Resources Corp., 5.40%, 7/1/34		60,645
375,000	KeySpan Gas East Corp., 5.994%, 3/6/33 (144A)		385,475
	Total Gas		\$ 1,303,267
	Hand & Machine Tools — 0.0% $\dagger$		
125,000	Regal Rexnord Corp., 6.30%, 2/15/30	\$	130,372
	Total Hand & Machine Tools		\$ 130,372
	Healthcare-Products — 0.1%		
48,000	Edwards Lifesciences Corp., 4.30%, 6/15/28	\$	47,033
244,000	Smith & Nephew Plc, 2.032%, 10/14/30		207,068
95,000	Smith & Nephew Plc, 5.40%, 3/20/34		96,097
120,000	Sotera Health Holdings LLC, 7.375%, 6/1/31 (144A)		122,406
	Total Healthcare-Products		\$ 472,604
	Healthcare-Services — 0.2%		
100,000	Elevance Health, Inc., 5.15%, 6/15/29	\$	102,014
70,000	Elevance Health, Inc., 5.375%, 6/15/34		71,815
80,000	Health Care Service Corp. A Mutual Legal Reserve Co., 5.20%, 6/15/29 (144A)		81,108
135,000	Health Care Service Corp. A Mutual Legal Reserve Co., 5.45%, 6/15/34 (144A)		136,453
75,000	Humana, Inc., 5.375%, 4/15/31		76,165
125,000	UnitedHealth Group, Inc., 5.625%, 7/15/54		128,165
100,000	UnitedHealth Group, Inc., 5.75%, 7/15/64		102,705
	Total Healthcare-Services		\$ 698,425

O         Pioneer Balanced ESG Fund   Annual Report   7/31/24           able of Contents         Pioneer Balanced ESG Fund   Annual Report   7/31/24			
Principal Amount USD (\$)			Value
		Insurance — 0.7%	
	185,000	Brown & Brown, Inc., 4.20%, 3/17/32	\$ 172,131
	290,000	Brown & Brown, Inc., 5.65%, 6/11/34	293,600
	75,000	CNO Financial Group, Inc., 6.45%, 6/15/34	76,781
	435,000	CNO Global Funding, 2.65%, 1/6/29 (144A)	389,094

# 200G=i4s8h07x95sz

		0G=i4s8h07x9	5sz
<b>DNEER INVESTMEN</b>	NTS Donnelley Financial VDI-W10-PF-0638 LSW PRABGOTV 01-Oct-2024 18:56 EST	8	44673 FIN3 1
INUAL REPORT (FU	ICB img013	39c17b1	hte biu
			Page 14
250,000(d)	Farmers Exchange Capital III, 5.454% (3 Month USD LIBOR + 345 bps), 10/15/54 (144A)		210,399
385,000(d)	Farmers Insurance Exchange, 4.747% (3 Month USD LIBOR + 323 bps), 11/1/57 (144A)		290,109
508,000	Liberty Mutual Insurance Co., 7.697%, 10/15/97 (144A)		586,526
160,000	Metropolitan Life Global Funding I, 5.15%, 3/28/33 (144A)		161,811
270,000(d)	Nippon Life Insurance Co., 2.75% (5 Year CMT Index + 265 bps), 1/21/51 (144A)		227,759
200,000(d)	Nippon Life Insurance Co., 2.90% (5 Year CMT Index + 260 bps), 9/16/51 (144A)		168,495
79,000	Primerica, Inc., 2.80%, 11/19/31		67,701
305,000	Prudential Financial, Inc., 3.00%, 3/10/40		232,475
163,000	Prudential Financial, Inc., 3.878%, 3/27/28		158,772
20,000	Teachers Insurance & Annuity Association of America, 6.85%, 12/16/39 (144A)		22,951
40,000	Willis North America, Inc., 2.95%, 9/15/29		36,453
	Total Insurance	\$	3,095,057
	Iron & Steel — 0.0%†		
165,000	Steel Dynamics, Inc., 5.375%, 8/15/34	\$	167,256
	Total Iron & Steel		\$ 167,256
	Leisure Time — 0.0%†		
160,000(g)	Royal Caribbean Cruises, Ltd., 6.00%, 2/1/33 (144A)	\$	161,049
	Total Leisure Time		\$ 161,049
	Lodging — 0.2%		
55,000	Choice Hotels International, Inc., 5.85%, 8/1/34	\$	55,268
150,000	Hilton Grand Vacations Borrower Escrow LLC/Hilton Grand Vacations Borrower Esc, 6.625%, 1/15/32 (144A)		151,470
405,000	Marriott International, Inc., 4.90%, 4/15/29		407,514
120,000	Marriott International, Inc., 5.30%, 5/15/34		120,954
	Total Lodging		\$ 735,206
	Machinery-Diversified — 0.3%		
500,000	CNH Industrial Capital LLC, 1.875%, 1/15/26	\$	478,226
280,000	John Deere Capital Corp., 5.05%, 6/12/34		284,668

The accompanying notes are an integral part of these financial statements.

21

Table of Contents

## Schedule of Investments | 7/31/24 (continued)

Principal Amount USD (\$)

D (\$)		Value
	Machinery-Diversified — (continued)	
297,000	John Deere Capital Corp., 5.10%, 4/11/34	\$ 303,452
105,000	Nordson Corp., 5.80%, 9/15/33	110,620
	Total Machinery-Diversified	\$ 1,176,966
	Mining — 0.2%	
200,000	Anglo American Capital Plc, 5.75%, 4/5/34 (144A)	\$ 203,923
290,000	AngloGold Ashanti Holdings Plc, 3.75%, 10/1/30	258,963
250,000	Corp. Nacional del Cobre de Chile, 5.625%, 10/18/43 (144A)	235,288
270,000	First Quantum Minerals, Ltd., 8.625%, 6/1/31 (144A)	268,647
	Total Mining	\$ 966,821
	Multi-National — 0.1%	
370,000	Banque Ouest Africaine de Developpement, 4.70%, 10/22/31 (144A)	\$ 325,681
	Total Multi-National	\$ 325,681
	Oil & Gas — 0.3%	
600,000	Aker BP ASA, 3.10%, 7/15/31 (144A)	\$ 520,896
215,000	Hilcorp Energy I LP/Hilcorp Finance Co., 6.875%, 5/15/34 (144A)	213,893
400,000	Phillips 66 Co., 3.75%, 3/1/28	387,168
162,000	Valero Energy Corp., 6.625%, 6/15/37	177,431
	Total Oil & Gas	\$ 1,299,388
	Pharmaceuticals — 0.2%	
117,000	AbbVie, Inc., 4.05%, 11/21/39	\$ 104,514
335,000	Cencora, Inc., 5.125%, 2/15/34	337,714
40,000	CVS Health Corp., 5.25%, 1/30/31	40,421
250,000	CVS Health Corp., 5.25%, 2/21/33	249,452
	Total Pharmaceuticals	\$ 732,101

Pipelines — 0.4%

		2000=14501107	X338Z	
PIONEER INVESTMEN	NTS Donnelley Financial VDI-W10-PF-0638 LSW PRABG0TV 01-Oct-2024 18:56 EST		844673 FIN3 1	1*
<b>ANNUAL REPORT (FU</b>	ICB	img0139c17b1	hte biu	00
			Page 15	of 44
150,000	Enbridge, Inc., 5.625%, 4/5/34	\$	153,562	
120,000(d)	Enbridge, Inc., 7.20% (5 Year CMT Index + 297 bps), 6/27/54		122,123	
120,000(d)	Enbridge, Inc., 7.375% (5 Year CMT Index + 312 bps), 3/15/55		121,596	
165,000(d)	Enbridge, Inc., 8.50% (5 Year CMT Index + 443 bps), 1/15/84		180,455	
245,000	MPLX LP, 5.50%, 6/1/34		246,790	
180,000	NGPL PipeCo LLC, 3.25%, 7/15/31 (144A)		157,257	
20,000	Venture Global LNG, Inc., 8.125%, 6/1/28 (144A)		20,829	
120,000	Venture Global LNG, Inc., 8.375%, 6/1/31 (144A)		126,104	
45,000	Venture Global LNG, Inc., 9.50%, 2/1/29 (144A)		50,062	

### The accompanying notes are an integral part of these financial statements.

22 Pioneer Balanced ESG Fund   Annual	Report   7/31/24
---------------------------------------	------------------

Table of Contents

mount SD (\$)		Value
	Pipelines — (continued)	
45,000	Williams Cos., Inc., 5.15%, 3/15/34	\$ 44,878
205,000	Williams Cos., Inc., 5.75%, 6/24/44	204,445
242,000	Williams Cos., Inc., 7.75%, 6/15/31	271,532
	Total Pipelines	\$ 1,699,633
	REITs — 0.3%	
19,000	Highwoods Realty LP, 2.60%, 2/1/31	\$ 15,608
18,000	Highwoods Realty LP, 3.05%, 2/15/30	15,672
394,000	MPT Operating Partnership LP/MPT Finance Corp., 3.50%, 3/15/31	258,872
490,000	Simon Property Group LP , 5.50%, 3/8/33	505,195
205,000	UDR, Inc., 1.90%, 3/15/33	159,362
140,000	UDR, Inc., 4.40%, 1/26/29	137,341
	Total REITs	\$ 1,092,050
	Retail — 0.4%	
50,000	AutoNation, Inc., 1.95%, 8/1/28	\$ 44,283
50,000	AutoNation, Inc., 2.40%, 8/1/31	41,294
140,000	AutoNation, Inc., 3.85%, 3/1/32	127,013
250,000	AutoNation, Inc., 4.75%, 6/1/30	244,457
565,000	Best Buy Co., Inc., 1.95%, 10/1/30	481,587
330,000	Darden Restaurants, Inc., 6.30%, 10/10/33	348,739
335,000	Dollar Tree, Inc., 2.65%, 12/1/31	284,609
280,000	Lowe's Cos., Inc., 3.75%, 4/1/32	259,661
	Total Retail	\$ 1,831,643
	Savings & Loans — 0.1%	
355,000	Nationwide Building Society, 5.127%, 7/29/29 (144A)	\$ 358,995
	Total Savings & Loans	\$ 358,995
	Semiconductors — 0.3%	
391,000	Broadcom, Inc., 3.187%, 11/15/36 (144A)	\$ 318,909
125,000	Broadcom, Inc., 4.15%, 4/15/32 (144A)	117,932
60,000	Broadcom, Inc., 4.30%, 11/15/32	57,259
210,000	Broadcom, Inc., 5.05%, 7/12/29	212,586
200,000	Foundry JV Holdco LLC, 5.875%, 1/25/34 (144A)	204,126
292,000	SK Hynix, Inc., 5.50%, 1/16/29 (144A)	296,487
269,000	Skyworks Solutions, Inc., 3.00%, 6/1/31	235,075
	Total Semiconductors	\$ 1,442,374
	Software — 0.1%	
379,000	Autodesk, Inc., 2.40%, 12/15/31	\$ 322,149
175,000	Infor, Inc., 1.75%, 7/15/25 (144A)	168,526
	Total Software	\$ 490,675

The accompanying notes are an integral part of these financial statements.

Pioneer Balanced ESG Fund | Annual Report | 7/31/24

Schedule of Investments | 7/31/24 (continued)

23

<b>PIONEER II</b>	<b>NVESTMENTS</b>	Donnelley Financial 2024.8.103 LSW PRABGOTV 01-Oct-2024 18:56 EST	\$	2446	73 FIN3 1
	EPORT (FUNDS				HTE BIU
Principal Amount					Page 16
USD (\$)			Va	ue	
	Те	lecommunications — 0.2%			
	174,000 Mo	torola Solutions, Inc., 5.60%, 6/1/32	\$	179	9,228
	350,000 T-I	Mobile USA, Inc., 2.55%, 2/15/31		30	4,106
	170,000 T-I	Mobile USA, Inc., 5.05%, 7/15/33		17	0,255
	120,000 T-I	Nobile USA, Inc., 5.75%, 1/15/34		126	6,157
	То	tal Telecommunications		\$	779,746
	Tr	ucking & Leasing — 0.1%		-	
	98,000 Pe	nske Truck Leasing Co. LP/PTL Finance Corp., 4.40%, 7/1/27 (144A)	\$	96	6,581
	255,000 Pe	nske Truck Leasing Co. LP/PTL Finance Corp., 5.55%, 5/1/28 (144A)		26	60,523
	35,000 Pe	nske Truck Leasing Co. LP/PTL Finance Corp., 6.05%, 8/1/28 (144A)		36	6,425
	То	tal Trucking & Leasing		\$	393,529
		TAL CORPORATE BONDS ost \$51,210,070)	\$	50,0:	20,261
	M	JNICIPAL BONDS — 0.1% of Net Assets(i)			
		issachusetts — 0.0%†			
		assachusetts Development Finance Agency, Phillips Academy, Series B, 4.844%, 9/1/43	\$	9,	4,614
		tal Massachusetts		\$	94,614
	Mi	ssouri — 0.0%†			
	100,000 He	alth & Educational Facilities Authority of the State of Missouri, Washington University, Series A 885%, 2/15/47	, \$	8	1,748
	То	tal Missouri		\$	81,748
	Те	xas — 0.1%		-	
	100,000(j) Ce	ntral Texas Regional Mobility Authority, 1/1/25	\$	98	8,439
	То	tal Texas		\$	98,439
		TAL MUNICIPAL BONDS ost \$297,755)		\$	274,801
Shares					
	PF	REFERRED STOCK — 0.4% of Net Assets		-	
	Αι	tomobiles — 0.4%			
	22,881(k) Po	rsche AG (144A)	\$	1,727	7,464
	То	tal Automobiles	\$	1,7	727,464
	тс	TAL PREFERRED STOCK			
	(C	ost \$1,938,538)	\$	1.7	727,464

24	Pioneer Balanced ESG Fund   Annual Report   7/31/24	

rincipal mount SD (\$)		Val	ue
	INSURANCE-LINKED SECURITIES — 0.5% of Net		
	Assets#		
	Event Linked Bonds — 0.5%		
	Multiperil – U.S. — 0.3%		
250,000(a)	Four Lakes Re, 11.03%, (3 Month U.S. Treasury Bill + 575 bps), 1/7/27 (144A)	\$	247,950
250,000(a)	High Point Re, 11.032%, (3 Month U.S. Treasury Bill + 575 bps), 1/6/27 (144A)		250,550
250,000(a)	Mystic Re, 17.284%, (3 Month U.S. Treasury Bill + 1,200 bps), 1/8/27 (144A)		250,600
250,000(a)	Residential Re, 11.202%, (3 Month U.S. Treasury Bill + 592 bps), 12/6/27 (144A)		250,575
250,000(a)	Sanders Re, 11.03%, (3 Month U.S. Treasury Bill + 575 bps), 4/7/28 (144A)		254,500
			5 1,254,175
	Multiperil – U.S. & Canada — 0.1%		
250,000(a)	Galileo Re, 12.282%, (3 Month U.S. Treasury Bill + 700 bps), 1/7/28 (144A)	\$	252,075
	Windstorm – North Carolina — 0.1%		
250,000(a)	Blue Ridge Re, 10.53%, (3 Month U.S. Treasury Bill + 525 bps), 1/8/27 (144A)	\$	247,500
	Windstorm – U.S. — 0.0%†		
250,000(a)	Bonanza Re, 10.21%, (3 Month U.S. Treasury Bill + 493 bps), 12/23/24 (144A)	\$	243,113
	Total Event Linked Bonds	\$	1,996,863

		200G=i4s8h07x95sz
IONEER INVESTMEN	ITS Donnelley Financial VDI-W10-PF-0638 LSW PRABGOTV 01-Oct-2024 18:56 EST	844673 FIN3 1
NNUAL REPORT (FU	NDS ICB	img0139c17b1 HTE BIU
		Page 17 of
	TOTAL INSURANCE-LINKED SECURITIES	
	(Cost \$2,000,000)	\$ 1,996,863
	FOREIGN GOVERNMENT BONDS — 0.2% of Net	
	Assets	
	Philippines — 0.1%	
200,000	Philippine Government International Bond, 5.000%, 1/13/37	\$ 199,000
	Total Philippines	\$ 199,000
	United Arab Emirates — 0.1%	
575,000	UAE International Government Bond, 4.857%, 7/2/34 (144A)	\$ 580,644
	Total United Arab Emirates	\$ 580,644
	TOTAL FOREIGN GOVERNMENT BONDS (Cost \$835,250)	\$ 779,644
	U.S. GOVERNMENT AND AGENCY	
	OBLIGATIONS — 17.3% of Net Assets	
1,352,231	Federal Home Loan Mortgage Corp., 1.500%, 3/1/42	\$ 1,116,726

The accompanying notes are an integral part of these financial statements.

Pioneer Balanced ESG Fund | Annual Report | 7/31/24

25

Table of Contents

## Schedule of Investments | 7/31/24 (continued)

Principal Amount USD (\$)

D (\$)		Value
	U.S. GOVERNMENT AND AGENCY OBLIGATIONS —	
	(continued)	
87,984	Federal Home Loan Mortgage Corp., 2.000%, 3/1/52	\$ 70,905
676,606	Federal Home Loan Mortgage Corp., 2.500%, 5/1/51	575,614
174,088	Federal Home Loan Mortgage Corp., 2.500%, 4/1/52	147,165
87,175	Federal Home Loan Mortgage Corp., 3.000%, 12/1/46	78,175
7,473	Federal Home Loan Mortgage Corp., 3.000%, 11/1/47	6,720
44,778	Federal Home Loan Mortgage Corp., 3.000%, 8/1/50	40,005
246,607	Federal Home Loan Mortgage Corp., 3.000%, 9/1/51	215,239
91,854	Federal Home Loan Mortgage Corp., 3.000%, 11/1/51	81,592
488,108	Federal Home Loan Mortgage Corp., 3.000%, 6/1/52	425,946
346,410	Federal Home Loan Mortgage Corp., 3.000%, 6/1/52	302,293
54,485	Federal Home Loan Mortgage Corp., 3.000%, 8/1/52	48,454
99,557	Federal Home Loan Mortgage Corp., 3.000%, 9/1/52	88,278
78,477	Federal Home Loan Mortgage Corp., 3.500%, 12/1/46	72,840
81,031	Federal Home Loan Mortgage Corp., 3.500%, 3/1/48	75,043
76,057	Federal Home Loan Mortgage Corp., 3.500%, 4/1/52	69,532
226,845	Federal Home Loan Mortgage Corp., 3.500%, 4/1/52	208,190
200,596	Federal Home Loan Mortgage Corp., 3.500%, 7/1/52	182,264
409,338	Federal Home Loan Mortgage Corp., 4.000%, 10/1/42	395,252
11,521	Federal Home Loan Mortgage Corp., 4.000%, 4/1/47	10,992
12,996	Federal Home Loan Mortgage Corp., 4.500%, 3/1/47	12,843
8,261	Federal Home Loan Mortgage Corp., 5.000%, 5/1/40	8,368
18,528	Federal Home Loan Mortgage Corp., 5.000%, 3/1/44	18,768
6,383	Federal Home Loan Mortgage Corp., 5.500%, 1/1/39	6,501
165,311	Federal Home Loan Mortgage Corp., 5.500%, 7/1/49	168,083
89,091	Federal Home Loan Mortgage Corp., 5.500%, 7/1/53	89,888
3,284	Federal Home Loan Mortgage Corp., 6.000%, 1/1/38	3,398
6,798	Federal Home Loan Mortgage Corp., 6.000%, 10/1/38	7,034
98,512	Federal Home Loan Mortgage Corp., 6.000%, 4/1/53	100,594
213,583	Federal Home Loan Mortgage Corp., 6.000%, 2/1/54	216,572
99,319	Federal Home Loan Mortgage Corp., 6.000%, 2/1/54	102,832
3,202	Federal Home Loan Mortgage Corp., 6.500%, 10/1/33	3,346
24,199	Federal Home Loan Mortgage Corp., 6.500%, 1/1/53	25,050
162,403	Federal Home Loan Mortgage Corp., 6.500%, 2/1/53	170,789
90,421	Federal Home Loan Mortgage Corp., 6.500%, 8/1/53	93,684
291,978	Federal Home Loan Mortgage Corp., 6.500%, 8/1/53	305,011
2,933,779	Federal Home Loan Mortgage Corp., 6.500%, 5/1/54	3,007,986
105,000	Federal Home Loan Mortgage Corp., 6.500%, 7/1/54	108,122
100,000	Federal Home Loan Mortgage Corp., 6.500%, 7/1/54	103,042
159,000	Federal Home Loan Mortgage Corp., 6.500%, 7/1/54	163,497
135,000	Federal Home Loan Mortgage Corp., 6.500%, 7/1/54	138,905
100,000	Federal Home Loan Mortgage Corp., 6.500%, 7/1/54	103,353
70,000	Federal Home Loan Mortgage Corp., 6.500%, 8/1/54	72,453

				200G=i4s8h	07x95sz	
PIONEER INVESTMENTS	Donnelley Financial	VDI-W10-PF-0638 2024.8.103 LSWPRABGOTV	01-Oct-2024 18:56 EST		844673 FIN3 1	1*
<b>ANNUAL REPORT (FUNDS</b>		ICB		img0139c17b1	hte biu	0C
					Page 18	of 44

The accompanying notes are an integral part of these financial statements.

26 Pioneer Balanced ESG Fund   Annual	Report   7/31/24
---------------------------------------	------------------

nount 6D (\$)		Value
	U.S. GOVERNMENT AND AGENCY OBLIGATIONS — (continued)	
100,000(g)	Federal Home Loan Mortgage Corp., 6.500%, 8/1/54	\$ 102,787
30,000	Federal Home Loan Mortgage Corp., 7.000%, 8/1/54	31,131
1,608,967	Federal National Mortgage Association, 1.500%, 3/1/42	1,329,296
100,000	Federal National Mortgage Association, 2.000%, 9/1/39 (TBA)	89,809
173,203	Federal National Mortgage Association, 2.000%, 3/1/52	139,605
4,100,000	Federal National Mortgage Association, 2.000%, 8/1/54 (TBA)	3,297,776
100,000	Federal National Mortgage Association, 2.500%, 8/1/39 (TBA)	91,924
15,857	Federal National Mortgage Association, 2.500%, 3/1/43	13,776
11,801	Federal National Mortgage Association, 2.500%, 4/1/43	10,252
5,042	Federal National Mortgage Association, 2.500%, 8/1/43	4,380
11,907	Federal National Mortgage Association, 2.500%, 4/1/45	10,314
18,448	Federal National Mortgage Association, 2.500%, 4/1/45	15,979
9,460	Federal National Mortgage Association, 2.500%, 8/1/45	8,194
374,549	Federal National Mortgage Association, 2.500%, 8/1/50	322,292
748,403	Federal National Mortgage Association, 2.500%, 5/1/51	641,166
251,335	Federal National Mortgage Association, 2.500%, 5/1/51	215,446
504,404	Federal National Mortgage Association, 2.500%, 11/1/51	432,889
100,268	Federal National Mortgage Association, 2.500%, 12/1/51	85,443
837,703	Federal National Mortgage Association, 2.500%, 1/1/52	712,735
80,752	Federal National Mortgage Association, 2.500%, 2/1/52	68,989
751,630	Federal National Mortgage Association, 2.500%, 4/1/52	635,062
247,174	Federal National Mortgage Association, 2.500%, 4/1/52	211,452
1,270,881	Federal National Mortgage Association, 2.500%, 4/1/52	1,073,784

The accompanying notes are an integral part of these financial statements.

Table of Contents

Table of Contents

Pioneer Balanced ESG Fund | Annual Report | 7/31/24

### Schedule of Investments | 7/31/24 (continued)

Principal	
Amount	
USD (\$)	

		Value
	U.S. GOVERNMENT AND AGENCY OBLIGATIONS — (continued)	
1,800,000	Federal National Mortgage Association, 2.500%, 8/1/54 (TBA)	\$ 1,509,211
24,493	Federal National Mortgage Association, 3.000%, 10/1/30	23,566
2,530	Federal National Mortgage Association, 3.000%, 5/1/46	2,271
3,947	Federal National Mortgage Association, 3.000%, 10/1/46	3,543
2,177	Federal National Mortgage Association, 3.000%, 1/1/47	1,954
9,316	Federal National Mortgage Association, 3.000%, 2/1/47	8,454
73,881	Federal National Mortgage Association, 3.000%, 3/1/47	66,349
37,771	Federal National Mortgage Association, 3.000%, 4/1/47	33,917
181,813	Federal National Mortgage Association, 3.000%, 8/1/50	161,758
289,861	Federal National Mortgage Association, 3.000%, 2/1/51	257,623
52,477	Federal National Mortgage Association, 3.000%, 8/1/51	45,883
269,835	Federal National Mortgage Association, 3.000%, 11/1/51	238,809
259,323	Federal National Mortgage Association, 3.000%, 11/1/51	226,326
393,134	Federal National Mortgage Association, 3.000%, 1/1/52	348,350
174,782	Federal National Mortgage Association, 3.000%, 2/1/52	155,097
530,940	Federal National Mortgage Association, 3.000%, 3/1/52	471,643
157,553	Federal National Mortgage Association, 3.000%, 4/1/52	137,515
90,104	Federal National Mortgage Association, 3.000%, 5/1/52	79,846
383,523	Federal National Mortgage Association, 3.000%, 6/1/52	335,163
216,962	Federal National Mortgage Association, 3.000%, 6/1/52	189,370
100,000	Federal National Mortgage Association, 3.000%, 8/1/54 (TBA)	87,254
83,303	Federal National Mortgage Association, 3.000%, 2/1/57	72,349

				2000=1450110	11 XJJ82	
PIONEER INVESTMENTS	Donnelley Financial	VDI-W10-PF-0638 LSW PRABGOTV	01-Oct-2024 18:56 EST		844673 FIN3 1	1*
<b>ANNUAL REPORT (FUNDS</b>		ICB		img0139c17b1	hte biu	0C
					Page 19 (	of 44

28 Pioneer Balanced ESG Fund | Annual Report | 7/31/24

### Table of Contents Principal Amount USD (\$)

SD (\$)			Value
		U.S. GOVERNMENT AND AGENCY OBLIGATIONS — (continued)	
	5,476	Federal National Mortgage Association, 3.500%, 2/1/49	\$ 5,061
	198,873	Federal National Mortgage Association, 3.500%, 5/1/49	185,961
	134,648	Federal National Mortgage Association, 3.500%, 5/1/49	125,703
	18,064	Federal National Mortgage Association, 3.500%, 4/1/52	16,470
	73,344	Federal National Mortgage Association, 3.500%, 4/1/52	66,979
	152,046	Federal National Mortgage Association, 3.500%, 4/1/52	139,541
	156,045	Federal National Mortgage Association, 3.500%, 5/1/52	142,661
	2,200,000	Federal National Mortgage Association, 3.500%, 8/1/54 (TBA)	1,995,932
	65,332	Federal National Mortgage Association, 4.000%, 10/1/40	63,083
	286,191	Federal National Mortgage Association, 4.000%, 4/1/44	276,344
	139,547	Federal National Mortgage Association, 4.000%, 7/1/51	131,599
	31,472	Federal National Mortgage Association, 4.000%, 9/1/51	29,831
	200,001	Federal National Mortgage Association, 4.000%, 10/1/52	187,484
	500,000	Federal National Mortgage Association, 4.000%, 8/1/54 (TBA)	468,543
	89,602	Federal National Mortgage Association, 4.500%, 9/1/43	88,849
	162,688	Federal National Mortgage Association, 4.500%, 12/1/43	159,751
	57,259	Federal National Mortgage Association, 4.500%, 1/1/44	56,778
	600,000	Federal National Mortgage Association, 4.500%, 8/1/54 (TBA)	577,932
	37,294	Federal National Mortgage Association, 5.000%, 5/1/31	37,587
	266,241	Federal National Mortgage Association, 5.000%, 8/1/52	262,456
	93,878	Federal National Mortgage Association, 5.000%, 4/1/53	92,529
	300,000	Federal National Mortgage Association, 5.000%, 8/1/54 (TBA)	295,414

The accompanying notes are an integral part of these financial statements.

Pioneer Balanced ESG Fund | Annual Report | 7/31/24

Table of Contents

Schedule of Investments | 7/31/24 (continued)

Principal Amount USD (\$)

(\$)		Value
	U.S. GOVERNMENT AND AGENCY OBLIGATIONS — (continued)	
1,891	Federal National Mortgage Association, 5.500%, 3/1/34	\$ 1,913
3,812	Federal National Mortgage Association, 5.500%, 12/1/34	3,876
20,953	Federal National Mortgage Association, 5.500%, 10/1/35	21,240
7,914	Federal National Mortgage Association, 5.500%, 12/1/35	8,060
9,409	Federal National Mortgage Association, 5.500%, 12/1/35	9,583
5,279	Federal National Mortgage Association, 5.500%, 5/1/37	5,377
61,131	Federal National Mortgage Association, 5.500%, 5/1/38	62,266
300,000	Federal National Mortgage Association, 5.500%, 8/15/39 (TBA)	303,093
90,287	Federal National Mortgage Association, 5.500%, 4/1/50	91,765
171,342	Federal National Mortgage Association, 5.500%, 4/1/50	174,216
86,238	Federal National Mortgage Association, 5.500%, 4/1/53	86,552
91,663	Federal National Mortgage Association, 5.500%, 4/1/53	91,997
91,591	Federal National Mortgage Association, 5.500%, 7/1/53	92,635
165	Federal National Mortgage Association, 6.000%, 9/1/29	169
597	Federal National Mortgage Association, 6.000%, 8/1/32	616
4,841	Federal National Mortgage Association, 6.000%, 12/1/33	4,937
4,404	Federal National Mortgage Association, 6.000%, 10/1/37	4,552
3,102	Federal National Mortgage Association, 6.000%, 12/1/37	3,206
46,429	Federal National Mortgage Association, 6.000%, 1/1/53	47,851
18,595	Federal National Mortgage Association, 6.000%, 1/1/53	19,038
92,276	Federal National Mortgage Association, 6.000%, 4/1/53	93,835
94,209	Federal National Mortgage Association, 6.000%, 5/1/53	97,099

The accompanying notes are an integral part of these financial statements.

29

		200G
PIONEER INVESTME	NTS Donnelley Financial VDI.W10-PF-0638 LSW PRABGOTV 01-Oct-2024 18:56 EST	844673 FIN3 1 1*
<b>ANNUAL REPORT (FL</b>		img0139c17b1 HTE BIU OC
		Page 20 of 44
Principal Amount USD (\$)		Value
	U.S. GOVERNMENT AND AGENCY OBLIGATIONS — (continued)	
84,842	Federal National Mortgage Association, 6.000%, 5/1/53	\$ 86,813
83,742	Federal National Mortgage Association, 6.000%, 6/1/53	85,707
91,725	Federal National Mortgage Association, 6.000%, 7/1/53	93,848
86,662	Federal National Mortgage Association, 6.000%, 7/1/53	89,913
92,916	Federal National Mortgage Association, 6.000%, 7/1/53	96,725
191,884	Federal National Mortgage Association, 6.000%, 8/1/53	196,131
368,552	Federal National Mortgage Association, 6.000%, 9/1/53	373,999
75,855	Federal National Mortgage Association, 6.000%, 2/1/54	76,916
700,000	Federal National Mortgage Association, 6.000%, 8/1/54 (TBA)	709,926
3,362	Federal National Mortgage Association, 6.500%, 4/1/29	3,394
2,087	Federal National Mortgage Association, 6.500%, 7/1/29	2,148
5,624	Federal National Mortgage Association, 6.500%, 5/1/32	5,821
5,399	Federal National Mortgage Association, 6.500%, 9/1/32	5,535
2,712	Federal National Mortgage Association, 6.500%, 10/1/32	2,781
87,053	Federal National Mortgage Association, 6.500%, 3/1/53	90,289
92,805	Federal National Mortgage Association, 6.500%, 8/1/53	95,983
95,358	Federal National Mortgage Association, 6.500%, 8/1/53	98,798
39,780	Federal National Mortgage Association, 6.500%, 8/1/53	40,866
181,657	Federal National Mortgage Association, 6.500%, 9/1/53	188,058
88,539	Federal National Mortgage Association, 6.500%, 9/1/53	91,621
370,736	Federal National Mortgage Association, 6.500%, 5/1/54	380,114
1,183,580	Federal National Mortgage Association, 6.500%, 6/1/54	1,213,517

The accompanying notes are an integral part of these financial statements.

Pioneer Balanced ESG Fund | Annual Report | 7/31/24

31

Table of Contents

### Schedule of Investments | 7/31/24 (continued)

Principal			
Amount USD (\$)			Value
		U.S. GOVERNMENT AND AGENCY OBLIGATIONS — (continued)	
	134,000	Federal National Mortgage Association, 6.500%, 7/1/54	\$ 138,077
	140,000	Federal National Mortgage Association, 6.500%, 7/1/54	144,162
	126,000	Federal National Mortgage Association, 6.500%, 7/1/54	130,022
	7,951	Federal National Mortgage Association, 7.000%, 1/1/36	8,226
	200,000	Government National Mortgage Association, 2.000%, 8/20/54 (TBA)	165,742
	300,000	Government National Mortgage Association, 2.500%, 8/20/54 (TBA)	258,145
	200,000	Government National Mortgage Association, 3.000%, 8/20/54 (TBA)	178,476
	100,000	Government National Mortgage Association, 3.500%, 8/20/54 (TBA)	91,927
	100,000	Government National Mortgage Association, 5.000%, 8/20/54 (TBA)	98,882
	100,000	Government National Mortgage Association, 6.000%, 8/20/54 (TBA)	101,172
	100,000	Government National Mortgage Association, 6.500%, 8/20/54 (TBA)	101,867
	59,289	Government National Mortgage Association I, 3.500%, 11/15/41	55,999
	7,133	Government National Mortgage Association I, 3.500%, 10/15/42	6,712
	102,760	Government National Mortgage Association I, 4.000%, 9/15/41	98,685
	17,136	Government National Mortgage Association I, 4.000%, 4/15/45	16,445
	30,012	Government National Mortgage Association I, 4.000%, 6/15/45	28,925
	17,194	Government National Mortgage Association I, 4.500%, 5/15/39	17,054
	3,643	Government National Mortgage Association I, 5.500%, 8/15/33	3,715
	7,103	Government National Mortgage Association I, 5.500%, 9/15/33	7,304
	4,447	Government National Mortgage Association I, 6.000%, 10/15/33	4,619
	7,743	Government National Mortgage Association I, 6.000%, 9/15/34	7,965
	20,400	Government National Mortgage Association I, 6.000%, 9/15/38	21,191

The accompanying notes are an integral part of these financial statements.

32 Pioneer Balanced ESG Fund | Annual Report | 7/31/24

PIONEER INVESTMEN		200G=14s8h07x95sz 844673 FIN3 1 1*
ANNUAL REPORT (FUI		img0139c17b1 HTE BIU OC
Principal Amount USD (\$)		Page 21 of 4 Value
	U.S. GOVERNMENT AND AGENCY OBLIGATIONS —	
	(continued)	
918	Government National Mortgage Association I, 6.500%, 10/15/28	\$ 930
3,514	Government National Mortgage Association I, 6.500%, 5/15/31	3,561
4,761	Government National Mortgage Association I, 6.500%, 6/15/32	4,889
6,514	Government National Mortgage Association I, 6.500%, 12/15/32	6,717
10,136	Government National Mortgage Association I, 6.500%, 5/15/33	10,248
83	Government National Mortgage Association I, 7.000%, 8/15/28	84
1,751	Government National Mortgage Association I, 8.000%, 2/15/30	1,744
24,260	Government National Mortgage Association II, 4.500%, 9/20/44	24,002
11,610	Government National Mortgage Association II, 4.500%, 10/20/44	11,475
22,744	Government National Mortgage Association II, 4.500%, 11/20/44	22,478
105,120	Government National Mortgage Association II, 4.500%, 9/20/52	101,964
8,227	Government National Mortgage Association II, 5.500%, 2/20/34	8,513
90,209	Government National Mortgage Association II, 5.500%, 9/20/52	90,800
9,808	Government National Mortgage Association II, 6.500%, 11/20/28	9,996
630	Government National Mortgage Association II, 7.500%, 9/20/29	645
3,000,000(j)	U.S. Treasury Bills, 8/27/24	2,988,554
1,982,900	U.S. Treasury Bonds, 3.000%, 2/15/48	1,557,506
7,578,200	U.S. Treasury Bonds, 3.125%, 5/15/48	6,082,394
2,720,400	U.S. Treasury Bonds, 4.375%, 8/15/43	2,707,117
5,039,000	U.S. Treasury Notes, 1.125%, 2/15/31	4,230,201
2,500,000	U.S. Treasury Notes, 1.500%, 2/15/30	2,196,680
2,090,000	U.S. Treasury Notes, 2.875%, 5/15/32	1,932,923
353,000	U.S. Treasury Notes, 3.375%, 5/15/33	335,764
1,530,000	U.S. Treasury Notes, 3.500%, 2/15/33	1,471,071
1,800,000	U.S. Treasury Notes, 3.875%, 8/15/33	1,776,375
1,130,000	U.S. Treasury Notes, 4.250%, 2/28/29	1,144,787

The accompanying notes are an integral part of these financial statements.

Pioneer Balanced ESG Fund | Annual Report | 7/31/24

33

Table of Contents

### Schedule of Investments | 7/31/24 (continued)

Principal Amount							
USD (\$)							Value
		U.S. GOVERN	MENT AND A	GENCY OBLIGATION	S —		
		(continued)					
3,0	00,000	U.S. Treasury	Notes, 4.625%	%, 9/30/28			\$ 3,074,297
8,0	34,600	U.S. Treasury I	Notes, 4.625%	%, 9/30/30			8,321,460
		TOTAL U.S. G	OVERNMEN <sup>.</sup>	T AND AGENCY OBLIG	GATIONS		\$ 73,703,830
		(Cost \$75,722,	695)				
Shares							
		SHORT TER		IENTS — 0.4% of N	et		
		Assets					
		Open-End Fur	nd — 0.4%				
1,741	I,118(I)	Dreyfus Goveri	nment Cash M	Management,			
		Institutional Sha	ares, 5.21%				\$ 1,741,118
							\$ 1,741,118
		TOTAL SHOR	T TERM INVE	STMENTS			
		(Cost \$1,741,1	18)				\$ 1,741,118
		TOTAL INVES	TMENTS IN U	JNAFFILIATED ISSUE	RS — 102.0%		\$435,268,584
		(Cost \$331,099	9,808)				
				Change in			
		Ne		Unrealized	Capital		
			ealized	Appreciation	Gain	Dividend	
			ain (Loss)	(Depreciation)	Distributions	Income	
			r the year	for the year	for the year	for the year	
			ded	ended	ended	ended	
		7/3	31/24	7/31/24	7/31/24	7/31/24	Value

					00G=i4s8h07	x95sz	
PIONEER INVESTMENTS	Donnelley Financial	VDI-W10-PF-0638 2024.8.103 LSW PF	RABG0TV 01-Oct-202	4 18:56 EST		844673 FIN3 1	1*
ANNUAL REPORT (FUNDS		ICB		img01	139c17b1	hte biu	00
						Page 22	of 44
130,805(m) Pioneer ILS Interval Fund	\$—	\$63,964	\$—	\$126,210	\$	1,213,872	
TOTAL INVESTMEN	TS IN AFFILIATED IS	SUER — 0.3%			:	\$ 1,213,872	

(Cost \$1,292,999)

### The accompanying notes are an integral part of these financial statements.

34	Pioneer Ba	lanced ESG Fund   Annual Report   7/31/24	
Table of Cont	ents_		
Principal Amount USD (\$)			Value
		TBA SALES COMMITMENTS — (0.8)% of Net Assets	
		U.S. GOVERNMENT AND AGENCY OBLIGATIONS — (0.8)%	
	(3,100,000)	Federal National Mortgage Association, 6.500%, 8/1/54 (TBA)	\$ (3,178,991)
	(100,000)	Government National Mortgage Association, 4.500%, 8/20/54 (TBA)	(96,880)
		TOTAL TBA SALES COMMITMENTS (Proceeds \$3,258,737)	\$ (3,275,871)
		OTHER ASSETS AND LIABILITIES — (1.5)%	\$ (6,496,629)
		NET ASSETS — 100.0%	\$426,709,956
(A.D.R.)	Americar	Depositary Receipts.	
(G.D.R.)	Global D	epositary Receipts.	
(TBA)	"To Be Ar	nnounced" Securities.	
bps	Basis Po		
CMT		Maturity Treasury Index.	
FREMF		lac Multifamily Fixed-Rate Mortgage Loans.	
LIBOR		nterbank Offered Rate.	
PRIME		eral Funds Rate.	
REIT		ate Investment Trust.	
REMICs		ate Mortgage Investment Conduits.	
SOFR		Overnight Financing Rate.	
SOFR30A		Overnight Financing Rate 30 Day Average.	
(144A) (a)	normally	le of such security is exempt from registration under Rule 144A of the Securities Act of 19 to qualified institutional buyers. At July 31, 2024, the value of these securities amounted rate note. Coupon rate, reference index and spread shown at July 31, 2024.	-
(b)	0	ortion of this senior loan position has not settled. Rates do not take effect until settlement	t date. Rates shown, if any, are for the
(c)	Non-inco	me producing security.	
(d)	The inter	est rate is subject to change periodically. The interest rate and/or reference index and sp	read shown at July 31, 2024.
(e)	Debt obli 2024.	gation initially issued at one coupon which converts to a higher coupon at a specific date	. The rate shown is the rate at July 31,
(f)	Security	represents the interest-only portion payments on a pool of underlying mortgages or mort $\mathfrak{g}$	gage-backed securities.

The accompanying notes are an integral part of these financial statements.

Pioneer Balanced ESG Fund | Annual Report | 7/31/24

35

## Schedule of Investments | 7/31/24 (continued)

Table of Contents

- (g) Securities purchased on a when-issued basis. Rates do not take effect until settlement date.
- (h) Security is perpetual in nature and has no stated maturity date.
- (i) Consists of Revenue Bonds unless otherwise indicated.
- (j) Security issued with a zero coupon. Income is recognized through accretion of discount.
- (k) Issued as preference shares.
- (I) Rate periodically changes. Rate disclosed is the 7-day yield at July 31, 2024.
- (m) Pioneer ILS Interval Fund is an affiliated closed-end fund managed by the Adviser.

				200G=i4s8h	07x95sz	
PIONEER INVESTMENTS	Donnelley Financial	VDI-W10-PF-0638 LSW PRABGOTV	01-Oct-2024 18:56 EST		844673 FIN3 1	1*
ANNUAL REPORT (FUNDS		ICB		img0139c17b1	HTE BIU	0C

Page 23 of 44

Senior secured floating rate loan interests in which the Fund invests generally pay interest at rates that are periodically re-determined by reference to a base lending rate plus a premium. These base lending rates are generally (i) the lending rate offered by one or more major European banks, such as LIBOR or SOFR, (ii) the prime rate offered by one or more major United States banks, (iii) the rate of a certificate of deposit or (iv) other base lending rates used by commercial lenders. The interest rate shown is the rate accruing at July 31, 2024.

Amount rounds to less than 0.1%.

# Securities are restricted as to resale	э.		
Restricted Securities	Acquisition date	Cost	Value
Blue Ridge Re	11/14/2023	\$250,000	\$ 247,500
Bonanza Re	12/15/2020	250,000	243,113
Four Lakes Re	12/8/2023	250,000	247,950
Galileo Re	12/4/2023	250,000	252,075
High Point Re	12/1/2023	250,000	250,550
Mystic Re	12/12/2023	250,000	250,600
Residential Re	11/7/2023	250,000	250,575
Sanders Re	1/16/2024	250,000	254,500
Total Restricted Securities			\$1,996,863
% of Net assets			0.5%

### FUTURES CONTRACTS

## FIXED INCOME INDEX FUTURES CONTRACTS

Contracts		Expiration	Notional	Market	Unrealized
Long	Description	Date	Amount	Value	Appreciation
46	U.S. 2 Year Note (CBT)	9/30/24	\$ 9,373,455	\$ 9,446,891	\$ 73,436
272	U.S. 5 Year Note (CBT)	9/30/24	28,822,667	29,346,251	523,584

The accompanying notes are an integral part of these financial statements.

### 36 Pioneer Balanced ESG Fund | Annual Report | 7/31/24

### Table of Contents

Number of Contracts		Expiration	Notional	Market	Unrealized
Long	Description	Date	Amount	Value	Appreciation
56	U.S. 10 Year Note (CBT)	9/19/24	\$ 6,093,441	\$ 6,261,500	\$168,059
5	U.S. Ultra Bond (CBT)	9/19/24	634,795	639,844	5,049
			\$44,924,358	\$45,694,486	\$770,128
Number of Contracts		Expiration	Notional	Market	Unrealized
Short	Description	Date	Amount	Value	(Depreciation)
24	U.S. 10 Year Ultra Bond (CBT)	9/19/24	\$ (2,741,138)	\$ (2,773,875)	\$(32,737)
4	U.S. Long Bond (CBT)	9/19/24	(467,782)	(483,125)	(15,343)
			\$(3,208,920)	\$(3,257,000)	\$(48,080)
TOTAL FUTUR	RES CONTRACTS		\$41,715,438	\$42,437,486	\$722,048

CBT Chicago Board of Trade.

Principal amounts are denominated in U.S. dollars ("USD") unless otherwise noted.

Purchases and sales of securities (excluding short-term investments, TBA sale commitments and all derivative contracts except for options purchased) for the year ended July 31, 2024 were as follows:

	Purchases	Sales
Long-Term U.S. Government Securities	\$ 18,980,628	\$ 10,123,609
Other Long-Term Securities	\$111,531,511	\$129,650,494

At July 31, 2024, the net unrealized appreciation on investments based on cost for federal tax purposes of \$332,833,936 was as follows:

Aggregate gross unrealized appreciation for all investments in which there is an<br/>excess of value over tax cost\$117,532,398Aggregate gross unrealized depreciation for all investments in which there is an<br/>excess of tax cost over value(13,901,961)Net unrealized appreciation\$103,630,437

				200G=i4s8h	07x95sz	
PIONEER INVESTMENTS	Donnelley Financial	VDI-W10-PF-0638 2024.8.103 LSWPRABGOTV	01-Oct-2024 18:56 EST		844673 FIN3 1	1*
<b>ANNUAL REPORT (FUNDS</b>		ICB		img0139c17b1	hte biu	0C
					Page 24	of 44

The accompanying notes are an integral part of these financial statements.

Pioneer Balanced ESG Fund | Annual Report | 7/31/24

37

Table of Contents

### Schedule of Investments | 7/31/24 (continued)

Various inputs are used in determining the value of the Fund's investments. These inputs are summarized in the three broad levels below. Level – unadjusted quoted prices in active markets for identical securities.

1

Level – other significant observable inputs (including quoted prices for similar securities, interest rates, prepayment speeds, credit

2 risks, etc.). See Notes to Financial Statements — Note 1A.

Level – significant unobservable inputs (including the Adviser's own assumptions in determining fair value of investments). See Notes to Financial Statements — Note 1A.

The following is a summary of the inputs used as of July 31, 2024 in valuing the Fund's investments:

	Level 1	Level 2	Level 3	Total	
Senior Secured Floating Rate Loan Interests	\$ —	\$ 560,064	\$—	\$ 560,064	
Common Stocks	271,635,459	_	_	271,635,459	
Asset Backed Securities	_	12,770,204	_	12,770,204	
Collateralized Mortgage Obligations	_	10,566,041	_	10,566,041	
Commercial Mortgage-Backed Securities	_	6,322,308	_	6,322,308	
Convertible Corporate Bonds	_	3,170,527	_	3,170,527	
Corporate Bonds	_	50,020,261	_	50,020,261	
Municipal Bonds	_	274,801	_	274,801	
Preferred Stock	1,727,464	_	_	1,727,464	
Insurance-Linked Securities					
Event Linked Bonds	_	1,996,863	_	1,996,863	
Foreign Government Bonds	_	779,644	_	779,644	
U.S. Government and Agency Obligations	_	73,703,830	_	73,703,830	
Open-End Fund	1,741,118	_	_	1,741,118	
Affiliated Closed-End Fund	1,213,872	—	—	1,213,872	
Total Investments in Securities	\$276,317,913	\$160,164,543	\$—	\$436,482,456	
Liabilities					
TBA Sales Commitments	\$ —	\$ (3,275,871)	\$—	\$ (3,275,871)	
Total Liabilities	\$ —	\$ (3,275,871)	\$—	\$ (3,275,871)	
Other Financial Instruments					
Net unrealized appreciation on futures contracts	\$ 722,048	\$ —	\$—	\$ 722,048	
Total Other Financial Instruments	\$ 722,048	\$ —	\$—	\$ 722,048	

During the year ended July 31, 2024, there were no transfers in or out of Level 3.

The accompanying notes are an integral part of these financial statements.

38

Pioneer Balanced ESG Fund | Annual Report | 7/31/24

Table of Contents

## Statement of Assets and Liabilities | 7/31/24 ASSETS:

Total assets	\$443,897,073
Other assets	19,244
Due from the Adviser	295
Interest	1,280,714
Dividends	267,990
Fund shares sold	160,145
Investment securities sold	3,708,409
Receivables —	
Variation margin for futures contracts	48,611
Futures collateral	1,928,239
Cash	970
Investments in affiliated issuers, at value (cost \$1,292,999)	1,213,872
Investments in unaffiliated issuers, at value (cost \$331,099,808)	\$435,268,584

PIONEER INVESTMENTS	Donnelley Financial	VDI-W10-PF-0638 2024.8.103 LSW PRABGOTV	01-Oct-2024 18:56 EST	844	673 FII	<b>N3 1</b> 1
ANNUAL REPORT (FUNDS	L.	ICB		img0139c17b1		E BIU O
					Pag	ge 25 of 4
LIABILITIES:						
Overdraft due to custodian					\$	219
Due to broker for futures						48,611
Payables —						
Investment securities purchase	b				13	,423,002
Fund shares repurchased						201,396
Trustees' fees						1,755
TBA sales commitments at value	net proceeds received	\$3,258,737)			3	,275,871
Management fees						28,499
Administrative expenses						7,879
Distribution fees						14,441
Accrued expenses						185,444
Total liabilities					\$17	,187,117
NET ASSETS:						
Paid-in capital					\$327	,985,785
Distributable earnings					98	,724,171
Net assets					\$426	,709,956
NET ASSET VALUE PER SHARE:						
No par value (unlimited number of s	hares authorized)					
Class A (based on \$281,324,539/2	25,559,275 shares)				\$	11.01
Class C (based on \$33,542,774/3	,084,394 shares)				\$	10.87
Class K (based on \$40,010,021/3	,645,783 shares)				\$	10.97
Class R (based on \$5,431,709/49	3,385 shares)				\$	11.01
Class Y (based on \$66,400,913/5	986,495 shares)				\$	11.09
MAXIMUM OFFERING PRICE PER	SHARE:					
Class A (based on \$11.01 net ass	et value per share/1009	%-4.50% maximum sales cha	rge)		\$	11.53

The accompanying notes are an integral part of these financial statements.

	Pioneer Balanced ESG Fund   Annual Report   7/31/24			
Table of Contents				
Statement of Operations FOR THE YEAR ENDED 7/31	/24			
INVESTMENT INCOME:				
Interest from unaffiliated issuers (net of foreign taxes withheld \$1,927)	\$ 7,441,386			
Dividends from unaffiliated issuers (net of foreign taxes withheld \$75,087)	4,574,411			
Dividends from affiliated issuers	126,210			
Total Investment Income	\$	512,142,007		
EXPENSES:				
Management fees	\$ 2,062,971			
Administrative expenses	152,027			
Transfer agent fees				
Class A	124,659			
Class C	16,014			
Class K	270			
Class R	6,819			
Class Y	75,251			
Distribution fees				
Class A	681,686			
Class C	335,389			
Class R	22,860			
Shareholder communications expense	50,387			
Custodian fees	5,995			
Registration fees	100,399			
Professional fees	59,089			
Printing expense	44,694			
Officers' and Trustees' fees	20,994			
Insurance expense	6,651			
Miscellaneous	114,866			
Total expenses	\$	3,881,021		
Less fees waived and expenses reimbursed by the Adviser		(34,017)		
Net expenses	\$	3,847,004		

PIONEER INVESTMENTS	Donnelley Financial	VDI-W10-PF-0638 2024.8.103 LSWPRABG0TV	01-Oct-2024 18:56 EST	844673 FIN3 1
ANNUAL REPORT (FUNDS		ICB		img0139c17b1 HTE BIU
				Page 26 of
Net investment income				\$ 8,295,00
REALIZED AND UNREALIZED GAI	N (LOSS) ON INVEST	MENTS:		
Net realized gain (loss) on:				
Reimbursement by the Adviser			\$	824
Investments in unaffiliated issuer	ſS		4,318	3,938
TBA sales commitments			1	1,035
Futures contracts			(1,528,	,966)
Other assets and liabilities denor	minated in foreign curre	encies	15	5,400 \$ 2,807,23
Change in net unrealized apprecia	tion (depreciation) on:			
Investments in unaffiliated issuer	ſS		\$37,282	2,422
Investments in affiliated issuers			63	3,964
TBA sales commitments			(17,	,134)
Futures contracts			1,256	3,156
Other assets and liabilities denor	minated in foreign curre	encies		91 \$38,585,49
Net realized and unrealized gain (lo	oss) on investments			\$41,392,73
Net increase in net assets resulting	from operations			\$49,687,73

The accompanying notes are an integral part of these financial statements.

40 Pioneer Balanced ESG Fund | Annual Report | 7/31/24

Table of Contents

### **Statements of Changes in Net Assets**

	Year Ended 7/31/24	Year Ended 7/31/23
FROM OPERATIONS:		
Net investment income (loss)	\$ 8,295,003	\$ 7,970,004
Net realized gain (loss) on investments	2,807,231	(9,048,624)
Change in net unrealized appreciation (depreciation) on investments	38,585,499	25,700,270
Net increase in net assets resulting from operations	\$ 49,687,733	\$ 24,621,650
DISTRIBUTIONS TO SHAREHOLDERS:		
Class A (\$0.21 and \$0.31 per share, respectively)	\$ (5,433,199)	\$ (8,818,454)
Class C (\$0.14 and \$0.25 per share, respectively)	(450,617)	(1,055,140)
Class K (\$0.24 and \$0.34 per share, respectively)	(850,617)	(619,119)
Class R (\$0.19 and \$0.28 per share, respectively)	(82,560)	(100,787)
Class Y (\$0.24 and \$0.33 per share, respectively)	(1,512,672)	(2,421,250)
Total distributions to shareholders	\$ (8,329,665)	\$(13,014,750)
FROM FUND SHARE TRANSACTIONS:		
Net proceeds from sales of shares	\$ 53,345,220	\$ 79,317,089
Reinvestment of distributions	8,204,257	12,781,779
Cost of shares repurchased	(91,765,773)	(96,329,928)
Net decrease in net assets resulting from Fund share transactions	\$(30,216,296)	\$ (4,231,060)
Net increase in net assets	\$ 11,141,772	\$ 7,375,840
NET ASSETS:		
Beginning of year	\$415,568,184	\$408,192,344
End of year	\$426,709,956	\$415,568,184

				200G=i4s8h	77x95sz	
PIONEER INVESTMENTS	Donnelley Financial	VDI-W10-PF-0638 2024.8.103 LSW PRABG0TV	01-Oct-2024 18:56 EST		844673 FIN3 1	1*
<b>ANNUAL REPORT (FUNDS</b>		ICB		img0139c17b1	hte biu	0C
					Page 27	of 44

Pioneer Balanced ESG Fund | Annual Report | 7/31/24

Table of Contents

## **Statements of Changes in Net Assets**

(continued)

	Year Ended 7/31/24 Shares	Year Ended 7/31/24 Amount	Year Ended 7/31/23 Shares	Year Ended 7/31/23 Amount
Class A				
Shares sold	1,792,550	\$ 18,486,137	2,865,557	\$ 26,869,048
Reinvestment of distributions	509,442	5,323,776	934,805	8,615,109
Less shares repurchased	(3,964,687)	(40,939,136)	(5,555,638)	(51,920,689)
Net decrease	(1,662,695)	\$(17,129,223)	(1,755,276)	\$(16,436,532)
Class C				
Shares sold	329,756	\$ 3,408,134	302,886	\$ 2,798,958
Reinvestment of distributions	43,859	450,617	115,665	1,054,662
Less shares repurchased	(941,006)	(9,474,429)	(1,339,715)	(12,410,536)
Net decrease	(567,391)	\$ (5,615,678)	(921,164)	\$ (8,556,916)
Class K				
Shares sold	890,679	\$ 9,324,166	3,547,274	\$ 33,238,329
Reinvestment of distributions	81,711	850,617	66,599	619,119
Less shares repurchased	(1,191,760)	(12,093,143)	(550,872)	(5,126,715)
Net increase (decrease)	(219,370)	\$ (1,918,360)	3,063,001	\$ 28,730,733
Class R	(210,070)	φ (1,010,000)	0,000,001	\$ 20,100,100
Shares sold	168,724	\$ 1,763,693	136,795	\$ 1,266,678
Reinvestment of distributions	7,866	82,560	10,923	100,787
Less shares repurchased	(79,282)	(820,605)	(49,484)	(463,625)
Net increase	97,308	\$ 1,025,648	98,234	\$ 903,840
Class Y				
Shares sold	1,937,045	\$ 20,363,090	1,603,646	\$ 15,144,076
Reinvestment of distributions	142,100	1,496,687	257,110	2,392,102
Less shares repurchased	(2,720,557)	(28,438,460)	(2,809,314)	(26,408,363)
Net decrease	(641,412)	\$ (6,578,683)	(948,558)	\$ (8,872,185)

The accompanying notes are an integral part of these financial statements.

Pioneer Balanced ESG Fund | Annual Report | 7/31/24 42

Table of Contents

### **Financial Highlights**

	Er	ear nded 31/24	Er	ear nded 31/23	Er	ar Ided 31/22	Er	ear nded 31/21	Er	ar nded 31/20
Class A										
Net asset value, beginning of period	\$	9.95	\$	9.66	\$	11.31	\$	9.72	\$	9.57
Increase (decrease) from investment operations:										
Net investment income (loss) (a)	\$	0.21	\$	0.19	\$	0.11	\$	0.12	\$	0.15
Net realized and unrealized gain (loss) on investments		1.06		0.41		(0.85)		1.84		0.54
Net increase (decrease) from investment operations	\$	1.27	\$	0.60	\$	(0.74)	\$	1.96	\$	0.69
Distributions to shareholders:										
Net investment income	\$	(0.21)	\$	(0.18)	\$	(0.13)	\$	(0.11)	\$	(0.15)
Net realized gain		—		(0.13)		(0.78)		(0.26)		(0.39)
Total distributions	\$	(0.21)	\$	(0.31)	\$	(0.91)	\$	(0.37)	\$	(0.54)
Net increase (decrease) in net asset value	\$	1.06	\$	0.29	\$	(1.65)	\$	1.59	\$	0.15
Net asset value, end of period	\$	11.01	\$	9.95	\$	9.66	\$	11.31	\$	9.72
Total return (b)		12.85%(c)		6.51%		(7.23)%		20.60%		7.55%

## 200<u>G=i4s8h07x95s</u>z

				2006=14580	0/X3382	
PIONEER INVESTMENTS Donnelley Financial	VDI-W10-PF-0638 2024.8.103 LSW	PRABGOTV 01-0	ct-2024 18:56 EST		844673 FIN3 1	1*
ANNUAL REPORT (FUNDS	ICB			img0139c17b1	hte biu	00
					Page 28	of 44
Ratio of net expenses to average net assets	0.93%	0.94%	0.95%	0.99%	0.99%	
Ratio of net investment income (loss) to average net						
assets	2.01%	2.02%	1.07%	1.12%	1.65%	
Portfolio turnover rate	33%	44%	40%	54%	65%	
Net assets, end of period (in thousands)	\$281,325	\$270,804	\$279,982	\$301,068	\$233,421	
Ratios with no waiver of fees and assumption of expense by the Adviser and no reduction for fees paid indirectly						
Total expenses to average net assets	0.93%	0.96%	0.95%	1.00%	1.04%	
Net investment income (loss) to average net assets	2.01%	2.00%	1.07%	1.11%	1.60%	

(a) The per-share data presented above is based on the average shares outstanding for the period presented.

(b) Assumes initial investment at net asset value at the beginning of each period, reinvestment of all distributions, the complete redemption of the investment at net asset value at the end of each period and no sales charges. Total return would be reduced if sales charges were taken into account.

(c) For the year ended July 31, 2024, the Fund's total return includes a voluntary reimbursement by the Adviser (see Notes to the Financial Statements — Note 1B). The impact on Class A's total return was less than 0.005%.

The accompanying notes are an integral part of these financial statements.

Pioneer Balanced ESG Fund | Annual Report | 7/31/24

Table of Contents

### Financial Highlights (continued)

	Year Ended	Year Ended	Year Ended	Year Ended	Year Ended
	7/31/24	7/31/23	7/31/22	7/31/21	7/31/20
Class C					
Net asset value, beginning of period	\$ 9.84	\$ 9.57	\$ 11.21	\$ 9.65	\$ 9.50
Increase (decrease) from investment operations:					
Net investment income (loss) (a)	\$ 0.13	\$ 0.12	\$ 0.03	\$ 0.04	\$ 0.09
Net realized and unrealized gain (loss) on investments	1.04	0.40	(0.84)	1.82	0.54
Net increase (decrease) from investment operations	\$ 1.17	\$ 0.52	\$ (0.81)	\$ 1.86	\$ 0.63
Distributions to shareholders:					
Net investment income	\$ (0.14)	\$ (0.12)	\$ (0.05)	\$ (0.04)	\$ (0.09)
Net realized gain	—	(0.13)	(0.78)	(0.26)	(0.39)
Total distributions	\$ (0.14)	\$ (0.25)	\$ (0.83)	\$ (0.30)	\$ (0.48)
Net increase (decrease) in net asset value	\$ 1.03	\$ 0.27	\$ (1.64)	\$ 1.56	\$ 0.15
Net asset value, end of period	\$ 10.87	\$ 9.84	\$ 9.57	\$ 11.21	\$ 9.65
Total return (b)	11.95%(c)	5.69%	(7.92)%	19.63%	6.82%
Ratio of net expenses to average net assets	1.68%	1.69%	1.68%	1.72%	1.72%
Ratio of net investment income (loss) to average net assets	1.27%	1.28%	0.33%	0.41%	0.92%
Portfolio turnover rate	33%	44%	40%	54%	65%
Net assets, end of period (in thousands)	\$33,543	\$35,936	\$43,776	\$55,342	\$56,387
Ratios with no waiver of fees and assumption of expenses by the Adviser and no reduction for fees paid indirectly:	ne				
Total expenses to average net assets	1.68%	1.70%	1.69%	1.73%	1.76%
Net investment income (loss) to average net assets	1.27%	1.27%	0.32%	0.40%	0.88%

43

(a) The per-share data presented above is based on the average shares outstanding for the period presented.

(b) Assumes initial investment at net asset value at the beginning of each period, reinvestment of all distributions, the complete redemption of the investment at net

asset value at the end of each period and no sales charges. Total return would be reduced if sales charges were taken into account.

(c) For the year ended July 31, 2024, the Fund's total return includes a voluntary reimbursement by the Adviser (see Notes to the Financial Statements — Note 1B). The impact on Class C's total return was less than 0.005%.

				200G=i4s8h	07x95sz	
PIONEER INVESTMENTS	Donnelley Financial	VDI-W10-PF-0638 2024.8.103 LSW PRABGOTV	01-Oct-2024 18:56 EST		844673 FIN3 1	1*
<b>ANNUAL REPORT (FUNDS</b>		ICB		img0139c17b1	hte biu	0C
					Page 29	of 44

The accompanying notes are an integral part of these financial statements.

### 44 Pioneer Balanced ESG Fund | Annual Report | 7/31/24

### Table of Contents

	Year Ended 7/31/24	Year Ended 7/31/23	Year Ended 7/31/22	Year Ended 7/31/21	Year Ended 7/31/20
Class K					
Net asset value, beginning of period	\$ 9.92	\$ 9.64	\$11.29	\$ 9.71	\$ 9.56
Increase (decrease) from investment operations:					
Net investment income (loss) (a)	\$ 0.24	\$ 0.22	\$ 0.15	\$ 0.15	\$ 0.18
Net realized and unrealized gain (loss) on investments	1.05	0.40	(0.85)	1.84	0.54
Net increase (decrease) from investment operations	\$ 1.29	\$ 0.62	\$ (0.70)	\$ 1.99	\$ 0.72
Distributions to shareholders:					
Net investment income	\$ (0.24)	\$ (0.21)	\$(0.17)	\$(0.15)	\$(0.18)
Net realized gain	—	(0.13)	(0.78)	(0.26)	(0.39)
Total distributions	\$ (0.24)	\$ (0.34)	\$ (0.95)	\$(0.41)	\$(0.57)
Net increase (decrease) in net asset value	\$ 1.05	\$ 0.28	\$(1.65)	\$ 1.58	\$ 0.15
Net asset value, end of period	\$ 10.97	\$ 9.92	\$ 9.64	\$11.29	\$ 9.71
Total return (b)	13.19%(c)	6.72%	(6.90)%	20.96%	7.93%
Ratio of net expenses to average net assets	0.62%	0.65%	0.65%	0.65%	0.65%
Ratio of net investment income (loss) to average net assets	2.32%	2.35%	1.44%	1.43%	1.95%
Portfolio turnover rate	33%	44%	40%	54%	65%
Net assets, end of period (in thousands)	\$40,010	\$38,360	\$7,732	\$2,575	\$ 606
Ratios with no waiver of fees and assumption of expenses by the					
Adviser and no reduction for fees paid indirectly:					
Total expenses to average net assets	0.63%	0.66%	0.65%	0.70%	0.71%
Net investment income (loss) to average net assets	2.31%	2.34%	1.44%	1.38%	1.89%

(a) The per-share data presented above is based on the average shares outstanding for the period presented.

(b) Assumes initial investment at net asset value at the beginning of each period, reinvestment of all distributions and the complete redemption of the investment at net asset value at the end of each period.

(c) For the year ended July 31, 2024, the Fund's total return includes a voluntary reimbursement by the Adviser (see Notes to the Financial Statements — Note 1B). The impact on Class K's total return was less than 0.005%.

The accompanying notes are an integral part of these financial statements.

				200G=i4s8h	77x95sz	
PIONEER INVESTMENTS	Donnelley Financial	VDI-W10-PF-0638 2024.8.103 LSW PRABG0TV	01-Oct-2024 18:56 EST		844673 FIN3 1	1*
<b>ANNUAL REPORT (FUNDS</b>		ICB		img0139c17b1	hte biu	0C
					Page 30	of 44

Table of Contents

### Financial Highlights (continued)

······································					
	Year Ended 7/31/24	Year Ended 7/31/23	Year Ended 7/31/22	Year Ended 7/31/21	Year Ended 7/31/20
Class R					
Net asset value, beginning of period	\$ 9.97	\$ 9.68	\$11.33	\$ 9.75	\$ 9.59
Increase (decrease) from investment operations:					
Net investment income (loss) (a)	\$ 0.17	\$ 0.16	\$ 0.09	\$ 0.09	\$ 0.12
Net realized and unrealized gain (loss) on investments	1.06	0.41	(0.86)	1.83	0.56
Net increase (decrease) from investment operations	\$ 1.23	\$ 0.57	\$(0.77)	\$ 1.92	\$ 0.68
Distributions to shareholders:					
Net investment income	\$ (0.19)	\$ (0.15)	\$(0.10)	\$(0.08)	\$(0.13)
Net realized gain	_	(0.13)	(0.78)	(0.26)	(0.39)
Total distributions	\$(0.19)	\$(0.28)	\$ (0.88)	\$(0.34)	\$ (0.52)
Net increase (decrease) in net asset value	\$ 1.04	\$ 0.29	\$(1.65)	\$ 1.58	\$ 0.16
Net asset value, end of period	\$11.01	\$ 9.97	\$ 9.68	\$11.33	\$ 9.75
Total return (b)	12.43%(c)	6.19%	(7.45)%	20.12%	7.32%
Ratio of net expenses to average net assets	1.28%	1.25%	1.20%	1.30%	1.30%
Ratio of net investment income (loss) to average net assets	1.65%	1.73%	0.84%	0.81%	1.32%
Portfolio turnover rate	33%	44%	40%	54%	65%
Net assets, end of period (in thousands)	\$5,432	\$3,948	\$2,884	\$2,383	\$2,047
Ratios with no waiver of fees and assumption of expenses by the Adviser and no reduction for fees paid indirectly:					
Total expenses to average net assets	1.29%	1.26%	1.20%	1.45%	1.59%
Net investment income (loss) to average net assets	1.64%	1.72%	0.84%	0.66%	1.03%

(a) The per-share data presented above is based on the average shares outstanding for the period presented.

(b) Assumes initial investment at net asset value at the beginning of each period, reinvestment of all distributions and the complete redemption of the investment at net asset value at the end of each period.

(c) For the year ended July 31, 2024, the Fund's total return includes a voluntary reimbursement by the Adviser (see Notes to the Financial Statements — Note 1B). The impact on Class R's total return was less than 0.005%.

The accompanying notes are an integral part of these financial statements.

### 46 Pioneer Balanced ESG Fund | Annual Report | 7/31/24

Table of Contents

	Year Ended 7/31/24	Year Ended 7/31/23	Year Ended 7/31/22	Year Ended 7/31/21	Year Ended 7/31/20
Class Y					
Net asset value, beginning of period	\$ 10.04	\$ 9.74	\$ 11.39	\$ 9.79	\$ 9.64
Increase (decrease) from investment operations:					
Net investment income (loss) (a)	\$ 0.23	\$ 0.22	\$ 0.14	\$ 0.15	\$ 0.19
Net realized and unrealized gain (loss) on investments	1.06	0.41	(0.85)	1.86	0.54
Net increase (decrease) from investment operations	\$ 1.29	\$ 0.63	\$ (0.71)	\$ 2.01	\$ 0.73
Distributions to shareholders:					
Net investment income	\$ (0.24)	\$ (0.20)	\$ (0.16)	\$ (0.15)	\$ (0.19)
Net realized gain	—	(0.13)	(0.78)	(0.26)	(0.39)
Total distributions	\$ (0.24)	\$ (0.33)	\$ (0.94)	\$ (0.41)	\$ (0.58)
Net increase (decrease) in net asset value	\$ 1.05	\$ 0.30	\$ (1.65)	\$ 1.60	\$ 0.15

## 200G=i4sBh07x95sz

0C

PIONEER INVESTMENTS Donnelley Financial	VDI-W10-PF-0638 2024.8.103 LSW PRABO	GOTV 01-Oct-2	024 18:56 EST		844673 FIN3 1
ANNUAL REPORT (FUNDS	ICB			img0139c17b1	hte biu
					Page 31
Net asset value, end of period	\$ 11.09	\$ 10.04	\$ 9.74	\$ 11.39	\$ 9.79
Total return (b)	13.03%(c)	6.85%	(6.95)%	20.99%	7.95%
Ratio of net expenses to average net assets	0.72%	0.65%	0.65%	0.65%	0.65%
Ratio of net investment income (loss) to average net assets	2.23%	2.32%	1.37%	1.46%	1.99%
Portfolio turnover rate	33%	44%	40%	54%	65%
Net assets, end of period (in thousands)	\$66,401	\$66,521	\$73,819	\$71,290	\$53,142
Ratios with no waiver of fees and assumption of expenses the Adviser and no reduction for fees paid indirectly:	ру				
Total expenses to average net assets	0.74%	0.75%	0.75%	0.77%	0.82%
Net investment income (loss) to average net assets	2.21%	2.22%	1.27%	1.34%	1.82%

(a) The per-share data presented above is based on the average shares outstanding for the period presented.

(b) Assumes initial investment at net asset value at the beginning of each period, reinvestment of all distributions and the complete redemption of the investment at net asset value at the end of each period.

(c) For the year ended July 31, 2024, the Fund's total return includes a voluntary reimbursement by the Adviser (see Notes to the Financial Statements — Note 1B). The impact on Class Y's total return was less than 0.005%.

The accompanying notes are an integral part of these financial statements.

Pioneer Balanced ESG Fund | Annual Report | 7/31/24

Table of Contents

### Notes to Financial Statements | 7/31/24

### 1. Organization and Significant Accounting Policies

Pioneer Balanced ESG Fund (the "Fund") is one of four portfolios comprising Pioneer Series Trust IV (the "Trust"), a Delaware statutory trust. The Fund is registered under the Investment Company Act of 1940, as amended (the "1940 Act"), as a diversified, open-end management investment company. The Fund's investment objective is to seek capital growth and current income through a diversified portfolio of equity securities and bonds.

47

The Fund offers five classes of shares designated as Class A, Class C, Class K, Class R and Class Y shares. Each class of shares represents an interest in the same portfolio of investments of the Fund and has identical rights (based on relative net asset values) to assets and liquidation proceeds. Share classes can bear different rates of class-specific fees and expenses, such as transfer agent and distribution fees. Differences in class-specific fees and expenses will result in differences in net investment income and, therefore, the payment of different dividends from net investment income earned by each class. The Amended and Restated Declaration of Trust of the Fund gives the Board of Trustees the flexibility to specify either per-share voting or dollar-weighted voting when submitting matters for shareholder approval. Under per-share voting, each share of a class of the Fund is entitled to one vote. Under dollar-weighted voting, a shareholder's voting power is determined not by the number of shares owned, but by the dollar value of the shares on the record date. Each share class has exclusive voting rights with respect to matters affecting only that class, including with respect to the distribution plan for that class. There is no distribution plan for Class K or Class Y shares.

Amundi Asset Management US, Inc., an indirect, wholly owned subsidiary of Amundi and Amundi's wholly owned subsidiary, Amundi USA, Inc., serves as the Fund's investment adviser (the "Adviser"). Amundi Distributor US, Inc., an affiliate of the Adviser, serves as the Fund's distributor (the "Distributor").

The Fund is required to comply with Rule 18f-4 under the 1940 Act, which governs the use of derivatives by registered investment companies. Rule 18f-4 permits funds to enter into derivatives transactions (as defined in Rule 18f-4) and certain other transactions notwithstanding the restrictions on the issuance of "senior securities" under Section 18 of the 1940 Act. In accordance with Rule 18f-4, the fund has established and maintains a comprehensive derivatives risk management program, has

#### 48 Pioneer Balanced ESG Fund | Annual Report | 7/31/24

Table of Contents

				200G=i4s8h	07x95sz	
PIONEER INVESTMENTS	Donnelley Financial	VDI-W10-PF-0638 LSW PRABGOTV	01-Oct-2024 18:56 EST		844673 FIN3 1	1*
<b>ANNUAL REPORT (FUNDS</b>		ICB		img0139c17b1	hte biu	0C
					Page 32	of 44

#### ("VaR").

The Fund is an investment company and follows investment company accounting and reporting guidance under U.S. Generally Accepted Accounting Principles ("U.S. GAAP"). U.S. GAAP requires the management of the Fund to make estimates and assumptions that affect the reported amounts of assets and liabilities, the disclosure of contingent assets and liabilities at the date of the financial statements, and the reported amounts of income, expenses and gain or loss on investments during the reporting period. Actual results could differ from those estimates.

The following is a summary of significant accounting policies followed by the Fund in the preparation of its financial statements:

#### A. Security Valuation

The net asset value of the Fund is computed once daily, on each day the New York Stock Exchange ("NYSE") is open, as of the close of regular trading on the NYSE.

Equity securities that have traded on an exchange are valued by using the last sale price on the principal exchange where they are traded. Equity securities that have not traded on the date of valuation, or securities for which sale prices are not available, generally are valued using the mean between the last bid and asked prices or, if both last bid and asked prices are not available, at the last quoted bid price. Last sale and bid and asked prices are provided by independent third party pricing services. In the case of equity securities not traded on an exchange, prices are typically determined by independent third party pricing services using a variety of techniques and methods.

The value of foreign securities is translated into U.S. dollars based on foreign currency exchange rate quotations supplied by a third party pricing source. Trading in non-U.S. equity securities is substantially completed each day at various times prior to the close of the NYSE. The values of such securities used in computing the net asset value of the Fund's shares are determined as of such times. The Adviser may use a fair value model developed by an independent pricing service to value non-U.S. equity securities.

Fixed income securities are valued by using prices supplied by independent pricing services, which consider such factors as market prices, market events, quotations from one or more brokers, Treasury spreads, yields, maturities and ratings, or may use a pricing matrix or

#### Pioneer Balanced ESG Fund | Annual Report | 7/31/24

49

#### Table of Contents

other fair value methods or techniques to provide an estimated value of the security or instrument. A pricing matrix is a means of valuing a debt security on the basis of current market prices for other debt securities, historical trading patterns in the market for fixed income securities and/or other factors. Non-U.S. debt securities that are listed on an exchange will be valued at the bid price obtained from an independent third party pricing service. When independent third party pricing services are unable to supply prices, or when prices or market quotations are considered to be unreliable, the value of that security may be determined using quotations from one or more broker-dealers.

Loan interests are valued at the mean between the last available bid and asked prices from one or more brokers or dealers as obtained from Loan Pricing Corporation, an independent third party pricing service. If price information is not available from Loan Pricing Corporation, or if the price information is deemed to be unreliable, price information will be obtained from an alternative loan interest pricing service. If no reliable price quotes are available from either the primary or alternative pricing service, broker quotes will be solicited.

Event-linked bonds are valued at the bid price obtained from an independent third party pricing service. Other insurance-linked securities (including reinsurance sidecars, collateralized reinsurance and industry loss warranties) may be valued at the bid price obtained from an independent pricing service, or through a third party using a pricing matrix, insurance valuation models, or other fair value methods or techniques to provide an estimated value of the instrument.

Futures contracts are generally valued at the closing settlement price established by the exchange on which they are traded.

Shares of open-end registered investment companies (including money market mutual funds) are valued at such funds' net asset value.

Shares of closed-end interval funds that offer their shares at net asset value are valued at such funds' net asset value.

Repurchase agreements are valued at par. Cash may include overnight time deposits at approved financial institutions.

Securities or loan interests for which independent pricing services or broker-dealers are unable to supply prices or for which market prices and/or quotations are not readily available or are considered to be unreliable are valued by a fair valuation team comprised of certain personnel of the Adviser. The Adviser is designated as the valuation designee for the Fund pursuant to Rule 2a-5 under the 1940 Act. The

50

				200G=i4s8h	07x95sz	
PIONEER INVESTMENTS	Donnelley Financial	VDI-W10-PF-0638 LSW PRABGOTV	01-Oct-2024 18:56 EST		844673 FIN3 1	1*
<b>ANNUAL REPORT (FUNDS</b>		ICB		img0139c17b1	hte biu	00
					Page 33	of 44

Adviser's fair valuation team is responsible for monitoring developments that may impact fair valued securities.

Inputs used when applying fair value methods to value a security may include credit ratings, the financial condition of the company, current market conditions and comparable securities. The Adviser may use fair value methods if it is determined that a significant event has occurred after the close of the exchange or market on which the security trades and prior to the determination of the Fund's net asset value. Examples of a significant event might include political or economic news, corporate restructurings, natural disasters, terrorist activity or trading halts. Thus, the valuation of the Fund's securities may differ significantly from exchange prices, and such differences could be material.

#### B. Investment Income and Transactions

Dividend income is recorded on the ex-dividend date, except that certain dividends from foreign securities where the ex-dividend date may have passed are recorded as soon as the Fund becomes aware of the ex-dividend data in the exercise of reasonable diligence.

Interest income, including interest on income-bearing cash accounts, is recorded on the accrual basis. Dividend and interest income are reported net of unrecoverable foreign taxes withheld at the applicable country rates and net of income accrued on defaulted securities.

Interest and dividend income payable by delivery of additional shares is reclassified as PIK (payment-in-kind) income upon receipt and is included in interest and dividend income, respectively.

Principal amounts of mortgage-backed securities are adjusted for monthly paydowns. Premiums and discounts related to certain mortgage-backed securities are amortized or accreted in proportion to the monthly paydowns. All discounts/premiums on purchase prices of debt securities are accreted/amortized for financial reporting purposes over the life of the respective securities, and such accretion/amortization is included in interest income.

Security transactions are recorded as of trade date. Gains and losses on sales of investments are calculated on the identified cost method for both financial reporting and federal income tax purposes.

During the year ended July 31, 2024, the Fund realized a loss of \$824 due to an operational error. The Adviser voluntarily reimbursed the Fund for this loss, which is reflected on the Statement of Operations as Reimbursement by the Adviser.

51

#### Table of Contents

#### C. Foreign Currency Translation

The books and records of the Fund are maintained in U.S. dollars. Amounts denominated in foreign currencies are translated into U.S. dollars using current exchange rates.

Net realized gains and losses on foreign currency transactions, if any, represent, among other things, the net realized gains and losses on foreign currency exchange contracts, disposition of foreign currencies and the difference between the amount of income accrued and the U.S. dollars actually received. Further, the effects of changes in foreign currency exchange rates on investments are not segregated on the Statement of Operations from the effects of changes in the market prices of those securities, but are included with the net realized and unrealized gain or loss on investments.

#### D. Federal Income Taxes

It is the Fund's policy to comply with the requirements of the Internal Revenue Code applicable to regulated investment companies and to distribute all of its net taxable income and net realized capital gains, if any, to its shareholders. Therefore, no provision for federal income taxes is required. As of July 31, 2024, the Fund did not accrue any interest or penalties with respect to uncertain tax positions, which, if applicable, would be recorded as an income tax expense on the Statement of Operations. Tax returns filed within the prior three years remain subject to examination by federal and state tax authorities.

The amount and character of income and capital gain distributions to shareholders are determined in accordance with federal income tax rules, which may differ from U.S. GAAP. Distributions in excess of net investment income or net realized gains are temporary over distributions for financial statement purposes resulting from differences in the recognition or classification of income or distributions for financial statement and tax purposes. Capital accounts within the financial statements are adjusted for permanent book/tax differences to reflect tax character, but are not adjusted for temporary differences.

A portion of the dividend income recorded by the Fund is from distributions by publicly traded real estate investment trusts ("REITs"), and such distributions for tax purposes may also consist of capital gains and return of capital. The actual return of capital and capital gains portions of such distributions will be determined by formal notifications from the REITs subsequent to the calendar year-end. Distributions received from the REITs that are determined to be a return of capital are recorded by the Fund as a reduction of the cost basis of the securities

52 Pioneer

Pioneer Balanced ESG Fund | Annual Report | 7/31/24

#### LSW PRABGOTV **PIONEER INVESTMENTS** 01-Oct-2024 18:56 EST **Donnelley Financial** 844673 ma0139c17b1 **ANNUAL REPORT (FUNDS** ICB HTE BIU OC

held and those determined to be capital gain are reflected as such on the Statement of Operations.

At July 31, 2024, the Fund reclassified \$25,424 to increase distributable earnings and \$25,424 to decrease paid-in capital to reflect permanent book/tax differences. These adjustments have no impact on net assets or the results of operations.

At July 31, 2024, the Fund was permitted to carry forward indefinitely \$5,186,923 of short-term losses and \$107,640 of long-term losses.

The tax character of distributions paid during the years ended July 31, 2024 and July 31, 2023, was as follows:

	2024	2023
Distributions paid from:		
Ordinary income	\$8,329,665	\$ 7,519,615
Long-term capital gains	—	5,495,135
Total	\$8,329,665	\$13,014,750

The following shows the components of distributable earnings (losses) on a federal income tax basis at July 31, 2024:

Distributable earnings/(losses):	
Undistributed ordinary income	\$ 388,297
Capital loss carryforward	(5,294,563)
Net unrealized appreciation	103,630,437
Total	\$ 98,724,171

The difference between book-basis and tax-basis net unrealized appreciation is attributable to the tax deferral of losses on wash sales, the tax treatment of premium and amortization, the mark to market of futures contracts, adjustments related to insurance-linked securities and adjustments related to perpetual bonds.

During the year ended July 31, 2024, the Fund utilized \$4,503,502 of its capital loss carryover from the prior year.

#### E. **Fund Shares**

The Fund records sales and repurchases of its shares as of trade date. The Distributor earned \$18,267 in underwriting commissions on the sale of Class A shares during the year ended July 31, 2024.

#### Pioneer Balanced ESG Fund | Annual Report | 7/31/24

#### 53

Page 34 of 44

2024

#### Table of Contents

#### F. **Class Allocations**

Income, common expenses and realized and unrealized gains and losses are calculated at the Fund level and allocated daily to each class of shares based on its respective percentage of adjusted net assets at the beginning of the day.

Distribution fees are calculated based on the average daily net asset value attributable to Class A, Class C and Class R shares of the Fund, respectively (see Note 5). Class K and Class Y shares do not pay distribution fees. All expenses and fees paid to the Fund's transfer agent for its services are allocated among the classes of shares based on the number of accounts in each class and the ratable allocation of related out-of-pocket expenses (see Note 4).

Distributions to shareholders are recorded as of the ex-dividend date. Distributions paid by the Fund with respect to each class of shares are calculated in the same manner and at the same time, except that net investment income dividends to Class A, Class C, Class K, Class R and Class Y shares can reflect different transfer agent and distribution expense rates.

#### G. Risks

The value of securities held by the Fund may go up or down, sometimes rapidly or unpredictably, due to general market conditions, such as real or perceived adverse economic, political or regulatory conditions, recessions, the spread of infectious illness or other public health issues, inflation, changes in interest rates, armed conflict such as between Russia and Ukraine or in the Middle East, sanctions against Russia, other nations or individuals or companies and possible countermeasures, lack of liquidity in the bond markets or adverse investor sentiment. In the past several years, financial markets have experienced increased volatility, depressed valuations, decreased liquidity and heightened uncertainty. These conditions may continue, recur, worsen or spread. Inflation and interest rates have increased and may rise further. These circumstances could adversely affect the value and liquidity of the Fund's investments and negatively impact the Fund's performance.

The long-term impact of the COVID-19 pandemic and its subsequent variants on economies, markets, industries and individual issuers, are not known. Some sectors of the economy and individual issuers have experienced or may experience particularly large losses. Periods of extreme volatility in the financial markets, reduced liquidity of many instruments, increased government debt, inflation, and disruptions to supply chains, consumer demand and employee availability, may

				200G=i4s8h	07x95sz	
PIONEER INVESTMENTS	Donnelley Financial	VDI-W10-PF-0638 LSW PRABGOTV	01-Oct-2024 18:56 EST		844673 FIN3 1	1*
<b>ANNUAL REPORT (FUNDS</b>		ICB		img0139c17b1	hte biu	0C
					Page 35	of 44

#### Table of Contents

continue for some time. Following Russia's invasion of Ukraine, Russian securities lost all, or nearly all, their market value. Other securities or markets could be similarly affected by past or future political, geopolitical or other events or conditions.

Governments and central banks, including the U.S. Federal Reserve, have taken extraordinary and unprecedented actions to support local and global economies and the financial markets. These actions have resulted in significant expansion of public debt, including in the U.S. The consequences of high public debt, including its future impact on the economy and securities markets, may not be known for some time.

The U.S. and other countries are periodically involved in disputes over trade and other matters, which may result in tariffs, investment restrictions and adverse impacts on affected companies and securities. For example, the U.S. has imposed tariffs and other trade barriers on Chinese exports, has restricted sales of certain categories of goods to China, and has established barriers to investments in China. Trade disputes may adversely affect the economies of the U.S. and its trading partners, as well as companies directly or indirectly affected and financial markets generally. If the political climate between the U.S. and China does not improve or continues to deteriorate, if China were to attempt unification of Taiwan by force, or if other geopolitical conflicts develop or get worse, economies, markets and individual securities may be severely affected both regionally and globally, and the value of the Fund's assets may go down.

At times, the Fund's investments may represent industries or industry sectors that are interrelated or have common risks, making the Fund more susceptible to any economic, political, or regulatory developments or other risks affecting those industries and sectors.

The Adviser allocates the Fund's assets between equity and debt securities based on its assessment of current business, economic and market conditions. Normally, equity and debt securities each represent 35% to 65% of the Fund's net assets. The Fund's investments in foreign markets and countries with limited developing markets may subject the Fund to a greater degree of risk than investments in a developed market. These risks include disruptive political or economic conditions, military conflicts and sanctions, terrorism, sustained economic downturns, financial instability, less liquid trading markets, extreme price volatility, currency risks, reduction of government or central bank support, inadequate accounting standards, tariffs, tax disputes or other tax burdens, nationalization or expropriation of assets and the imposition of adverse governmental laws, arbitrary application of laws and regulations

#### Pioneer Balanced ESG Fund | Annual Report | 7/31/24

55

#### Table of Contents

or lack of rule of law and investment and repatriation restrictions. Lack of information and less market regulation also may affect the value of these securities. Withholding and other non-U.S. taxes may decrease the Fund's return. Non-U.S. issuers may be located in parts of the world that have historically been prone to natural disasters. Investing in depositary receipts is subject to many of the same risks as investing directly in non-U.S. issuers. Depositary receipts may involve higher expenses and may trade at a discount (or premium) to the underlying security.

Russia launched a large-scale invasion of Ukraine on February 24, 2022. In response to the military action by Russia, various countries, including the U.S., the United Kingdom, and European Union issued broad-ranging economic sanctions against Russia and Belarus and certain companies and individuals. Since then, Russian securities lost all, or nearly all, their market value, and many other issuers, securities and markets have been adversely affected. The United States and other countries may impose sanctions on other countries, companies and individuals in light of Russia's military invasion. The extent and duration of the military action or future escalation of such hostilities, the extent and impact of existing and future sanctions, market disruptions and volatility, and the result of any diplomatic negotiations cannot be predicted. These and any related events could have a significant impact on the value and liquidity of certain Fund investments, on Fund performance and the value of an investment in the Fund, particularly with respect to securities and commodities, such as oil, natural gas and food commodities, as well as other sectors with exposure to Russian issuers or issuers in other countries affected by the invasion, and are likely to have collateral impacts on market sectors globally.

The Fund may invest in REIT securities, the value of which can fall for a variety of reasons, such as declines in rental income, fluctuating interest rates, poor property management, environmental liabilities, uninsured damage, increased competition, or changes in real estate tax laws.

The Fund invests in below-investment-grade (high-yield) debt securities and preferred stocks. Some of these high-yield securities may be convertible into equity securities of the issuer. Debt securities rated below-investment-grade are commonly referred to as "junk bonds" and are considered speculative with respect to the issuer's capacity to pay interest and repay principal. These securities involve greater risk of loss, are subject to greater price volatility, and may be less liquid and more difficult to value, especially during periods of economic uncertainty or change, than higher rated debt securities.

56

				200G=i4s8h	07x95sz	
PIONEER INVESTMENTS	Donnelley Financial	VDI-W10-PF-0638 2024.8.103 LSW PRABGOTV	01-Oct-2024 18:56 EST		844673 FIN3 1	1*
<b>ANNUAL REPORT (FUNDS</b>		ICB		img0139c17b1	hte biu	0C
					Page 36	of 44

The Fund's ESG criteria exclude securities of issuers in certain industries, and the Adviser considers ESG factors in making investment decisions. Excluding specific issuers limits the universe of investments available to the Fund as compared with other funds that do not consider ESG criteria or ESG factors, which may mean forgoing some investment opportunities available to funds that do not consider ESG criteria or ESG factors. Accordingly, the Fund may underperform other funds that do not utilize an investment strategy that considers ESG criteria or ESG factors. However, the strategy of seeking to identify companies with sustainable business models is believed to provide potential return and risk benefits, including the selection of issuers with fewer ESG-related risks. In considering ESG factors, the Adviser may use third party ESG ratings information that it believes to be reliable, but such information may not be accurate or complete, or may be biased.

The Fund's investments, payment obligations and financing terms may be based on floating rates, such as LIBOR (London Interbank Offered Rate) or SOFR (Secured Overnight Financing Rate). ICE Benchmark Administration, the administrator of LIBOR, has ceased publication of most LIBOR settings on a representative basis. Actions by regulators have resulted in the establishment of alternative reference rates to LIBOR in most major currencies. In the U.S., a common benchmark replacement is based on the SOFR published by the Federal Reserve Bank of New York, including certain spread adjustments and benchmark replacement conforming changes, although other benchmark replacements (without or without spread adjustments) may be used in certain transactions. The impact of the transition from LIBOR on the Fund's transactions and financial markets generally cannot yet be determined. The transition away from LIBOR may lead to increased volatility and illiquidity in markets for instruments that have relied on LIBOR and may adversely affect the Fund's performance.

With the increased use of technologies such as the Internet to conduct business, the Fund is susceptible to operational, information security and related risks. While the Fund's Adviser has established business continuity plans in the event of, and risk management systems to prevent, limit or mitigate, such cyber-attacks, there are inherent limitations in such plans and systems, including the possibility that certain risks have not been identified. Furthermore, the Fund cannot control the cybersecurity plans and systems put in place by service providers to the Fund such as the Fund's custodian and accounting agent, and the Fund's transfer agent. In addition, many beneficial owners of Fund shares hold them through accounts at broker-dealers, retirement platforms and other financial market participants over which

#### Pioneer Balanced ESG Fund | Annual Report | 7/31/24

57

#### Table of Contents

neither the Fund nor the Adviser exercises control. Each of these may in turn rely on service providers to them, which are also subject to the risk of cyber-attacks. Cybersecurity failures or breaches at the Adviser or the Fund's service providers or intermediaries have the ability to cause disruptions and impact business operations, potentially resulting in financial losses, interference with the Fund's ability to calculate its net asset value, impediments to trading, the inability of Fund shareholders to effect share purchases, redemptions or exchanges or receive distributions, loss of or unauthorized access to private shareholder information and violations of applicable privacy and other laws, regulatory fines, penalties, reputational damage, or additional compliance costs. Such costs and losses may not be covered under any insurance. In addition, maintaining vigilance against cyber-attacks may involve substantial costs over time, and system enhancements may themselves be subject to cyber-attacks.

The Fund's prospectus contains unaudited information regarding the Fund's principal risks. Please refer to that document when considering the Fund's principal risks.

#### H. TBA Purchases and Sales Commitments

The Fund may enter into to-be-announced (TBA) purchases or sales commitments (collectively, TBA transactions), pursuant to which it agrees to purchase or sell, respectively, mortgage-backed securities for a fixed unit price, with payment and delivery at a scheduled future date beyond the customary settlement period for such securities. With TBA transactions, the particular securities to be received or delivered by the Fund are not identified at the trade date; however, the securities must meet specified terms, including issuer, rate, and mortgage term, and be within industry-accepted "good delivery" standards. The Fund may enter into TBA transactions with the intention of taking possession of or relinquishing the underlying securities, may elect to extend the settlement by "rolling" the transaction, and/or may use TBA transactions to gain or reduce interim exposure to underlying securities. Until settlement, the Fund maintains liquid assets sufficient to settle its commitment to purchase a TBA or, in the case of a sale commitment, the Fund maintains an entitlement to the security to be sold.

To mitigate counterparty risk, the Fund has entered into agreements with TBA counterparties that provide for collateral and the right to offset amounts due to or from those counterparties under specified conditions. Subject to minimum transfer amounts, collateral requirements are determined and transfers made based on the net aggregate unrealized gain or loss on all TBA commitments with a

58 Pioneer Balanced ESG Fund | Annual Report | 7/31/24

#### Table of Contents

particular counterparty. At any time, the Fund's risk of loss from a particular counterparty related to its TBA commitments is the aggregate unrealized gain on appreciated TBAs in excess of unrealized loss on depreciated TBAs and collateral received, if any, from such counterparty. As of July 31, 2024, no collateral was pledged by the Fund. Collateral received from counterparties totaled \$0 for TBAs.

				200G=14s8h0/x95sz			
PIONEER INVESTMENTS	Donnelley Financial	VDI-W10-PF-0638 LSW PRABGOTV	01-Oct-2024 18:56 EST		844673 FIN3 1	1*	
<b>ANNUAL REPORT (FUNDS</b>		ICB		img0139c17b1	hte biu	0C	
					Page 37	of 44	

#### I. Restricted Securities

Restricted Securities are subject to legal or contractual restrictions on resale. Restricted securities generally are resold in transactions exempt from registration under the Securities Act of 1933. Private placement securities are generally considered to be restricted except for those securities traded between qualified institutional investors under the provisions of Rule 144A of the Securities Act of 1933.

Disposal of restricted investments may involve negotiations and expenses, and prompt sale at an acceptable price may be difficult to achieve. Restricted investments held by the Fund at July 31, 2024 are listed in the Schedule of Investments.

#### J. Insurance-Linked Securities ("ILS")

The Fund invests in ILS. The Fund could lose a portion or all of the principal it has invested in an ILS, and the right to additional interest or dividend payments with respect to the security, upon the occurrence of one or more trigger events, as defined within the terms of an insurance-linked security. Trigger events, generally, are hurricanes, earthquakes, or other natural events of a specific size or magnitude that occur in a designated geographic region during a specified time period, and/or that involve losses or other metrics that exceed a specific amount. There is no way to accurately predict whether a trigger event will occur, and accordingly, ILS carry significant risk. The Fund is entitled to receive principal, and interest and/or dividend payments so long as no trigger event occurs of the description and magnitude specified by the instrument. In addition to the specified trigger events, ILS may expose the Fund to other risks, including but not limited to issuer (credit) default, adverse regulatory or jurisdictional interpretations and adverse tax consequences.

The Fund's investments in ILS may include event-linked bonds. ILS also may include special purpose vehicles ("SPVs") or similar instruments structured to comprise a portion of a reinsurer's catastrophe-oriented business, known as quota share instruments (sometimes referred to as reinsurance sidecars), or to provide reinsurance relating to specific risks to insurance or reinsurance companies through a collateralized

#### Pioneer Balanced ESG Fund | Annual Report | 7/31/24

59

#### Table of Contents

instrument, known as collateralized reinsurance. Structured reinsurance investments also may include industry loss warranties ("ILWs"). A traditional ILW takes the form of a bilateral reinsurance contract, but there are also products that take the form of derivatives, collateralized structures, or exchange-traded instruments.

Where the ILS are based on the performance of underlying reinsurance contracts, the Fund has limited transparency into the individual underlying contracts, and therefore must rely upon the risk assessment and sound underwriting practices of the issuer. Accordingly, it may be more difficult for the Adviser to fully evaluate the underlying risk profile of the Fund's structured reinsurance investments, and therefore the Fund's assets are placed at greater risk of loss than if the Adviser had more complete information. Structured reinsurance instruments generally will be considered illiquid securities by the Fund. These securities may be difficult to purchase, sell or unwind. Illiquid securities also may be difficult to value. If the Fund is forced to sell an illiquid asset, the Fund may be forced to sell at a loss.

Additionally, the Fund may gain exposure to ILS by investing in a closed-end interval fund, Pioneer ILS Interval Fund, an affiliate of the Adviser. The Fund's investment in Pioneer ILS Interval Fund at July 31, 2024 is listed in the Schedule of Investments.

#### K. Repurchase Agreements

Repurchase agreements are arrangements under which the Fund purchases securities from a broker-dealer or a bank, called the counterparty, upon the agreement of the counterparty to repurchase the securities from the Fund at a later date, and at a specific price, which is typically higher than the purchase price paid by the Fund. The securities purchased serve as the Fund's collateral for the obligation of the counterparty to repurchase the securities. The value of the collateral, including accrued interest, is required to be equal to or in excess of the repurchase price. The collateral for all repurchase agreements is held in safekeeping in the customeronly account of the Fund's custodian or a sub-custodian of the Fund. The Adviser is responsible for determining that the value of the collateral remains at least equal to the repurchase price. In the event of a default by the counterparty, the Fund is entitled to sell the securities, but the Fund may not be able to sell them for the price at which they were purchased, thus causing a loss to the Fund. Additionally, if the counterparty becomes insolvent, there is some risk that the Fund will not have a right to the securities, or the immediate right to sell the securities.

#### 60 Pioneer Balanced ESG Fund | Annual Report | 7/31/24

#### Table of Contents

As of and for the year ended July 31, 2024, the Fund had no open repurchase agreements.

				200G=i4s8h07x95sz			
PIONEER INVESTMENTS	Donnelley Financial	VDI-W10-PF-0638 2024.8.103 LSW PRABGOTV	01-Oct-2024 18:56 EST		844673 FIN3 1	1*	
<b>ANNUAL REPORT (FUNDS</b>		ICB		img0139c17b1	hte biu	0C	
					Page 38	of 44	

#### L. Futures Contracts

The Fund may enter into futures transactions in order to attempt to hedge against changes in interest rates, securities prices and currency exchange rates or to seek to increase total return. Futures contracts are types of derivatives.

All futures contracts entered into by the Fund are traded on a futures exchange. Upon entering into a futures contract, the Fund is required to deposit with a broker an amount of cash or securities equal to the minimum "initial margin" requirements of the associated futures exchange. The amount of cash deposited with the broker as collateral at July 31, 2024 is recorded as "Futures collateral" on the Statement of Assets and Liabilities.

Subsequent payments for futures contracts ("variation margin") are paid or received by the Fund, depending on the daily fluctuation in the value of the contracts, and are recorded by the Fund as unrealized appreciation or depreciation. Cash received from or paid to the broker related to previous margin movement is held in a segregated account at the broker and is recorded as either "Due from broker for futures" or "Due to broker for futures" on the Statement of Assets and Liabilities. When the contract is closed, the Fund realizes a gain or loss equal to the difference between the opening and closing value of the contract as well as any fluctuation in foreign currency exchange rates where applicable. Futures contracts are subject to market risk, interest rate risk and currency exchange rate risk. Changes in value of the contracts may not directly correlate to the changes in value of the underlying securities. With futures, there is reduced counterparty credit risk to the Fund since futures are exchange-traded and the exchange's clearinghouse, as counterparty to all exchange-traded futures, guarantees the futures against default.

The average notional values of long position and short position futures contracts during the year ended July 31, 2024 were \$44,532,387 and \$1,354,263, respectively. Open futures contracts outstanding at July 31, 2024 are listed in the Schedule of Investments.

#### 2. Management Agreement

The Adviser manages the Fund's portfolio. Management fees payable under the Fund's Investment Management Agreement with the Adviser are calculated daily and paid monthly at the annual rate of 0.50% of the

#### Pioneer Balanced ESG Fund | Annual Report | 7/31/24 61

#### Table of Contents

Fund's average daily net assets up to \$1 billion and 0.45% of the Fund's average daily net assets over \$1 billion. For the year ended July 31, 2024, the effective management fee (excluding waivers and/or assumption of expenses) was equivalent to 0.50% of the Fund's average daily net assets.

The Adviser has agreed to waive its management fee with respect to any portion of the Fund's assets invested in Pioneer ILS Interval Fund, an affiliated fund managed by the Adviser. For the year ended July 31, 2024, the Adviser waived \$19,668 in management fees with respect to the Fund, which is reflected on the Statement of Operations as a fee waiver.

Effective December 1, 2023, the Adviser has contractually agreed to waive and/or reimburse ordinary operating expenses (ordinary operating expenses means all fund expenses other than taxes, brokerage, acquired fund fees and expenses and extraordinary expenses, such as litigation) of the Fund to the extent required to reduce Fund expenses to 0.99%, 0.75%, 1.30% and 0.75% of the average daily net assets attributable to Class A, Class K, Class R and Class Y shares, respectively. These expense limitations are in effect through December 1, 2024. There can be no assurance that the Adviser will extend the expense limitation agreement for a class of shares beyond the date referred to above. Prior to December 1, 2023, the Adviser has contractually agreed to waive and/or reimburse ordinary operating expenses to 0.99%, 0.65%, 1.30% and 0.65% of the average daily net assets attributable to Class A, Class R and Class Y shares, respectively. Fees waived and expenses reimbursed during the year ended July 31, 2024 are reflected on the Statement of Operations.

In addition, under the management and administration agreements, certain other services and costs, including accounting, regulatory reporting and insurance premiums, are paid by the Fund as administrative reimbursements. Reflected on the Statement of Assets and Liabilities is \$28,499 in management fees payable to the Adviser at July 31, 2024.

#### 3. Compensation of Officers and Trustees

The Fund pays an annual fee to its Trustees. The Adviser reimburses the Fund for fees paid to the Interested Trustees. Except for the chief compliance officer, the Fund does not pay any salary or other compensation to its officers. The Fund pays a portion of the chief compliance officer's compensation for his services as the Fund's chief compliance officer. Amundi US pays the remaining portion of the chief compliance officer's compensation. For the year ended July 31, 2024, the Fund paid \$20,994 in Officers' and Trustees' compensation, which is reflected on the Statement of Operations as Officers' and Trustees' fees. At July 31, 2024, on its Statement of Assets and Liabilities, the Fund had a payable for Trustees'

#### 62 Pioneer Balanced ESG Fund | Annual Report | 7/31/24

#### Table of Contents

fees of \$1,755 and a payable for administrative expenses of \$7,879, which includes the payable for Officers' compensation.

#### 4. Transfer Agent

BNY Mellon Investment Servicing (US) Inc. serves as the transfer agent to the Fund at negotiated rates. Transfer agent fees and payables shown on the Statement of Operations and the Statement of Assets and Liabilities, respectively, include sub-transfer agent expenses incurred through the Fund's omnibus relationship contracts.

In addition, the Fund reimbursed the transfer agent for out-of-pocket expenses incurred by the transfer agent related to shareholder communications activities such as proxy and statement mailings, and outgoing phone calls. For the year ended July 31, 2024, such out-of-pocket expenses by class of shares were as follows:

			E000-Hoomov X000E				
IONEER INVESTMENTS	Donnelley Financial	VDI-W10-PF-0638 2024.8.103 LSW PRABGOTV	01-Oct-2024 18:56 EST		844673 FIN3 1	1*	
NNUAL REPORT (FUNDS		ICB		img0139c17b1	hte biu	0C	
					Page 39	of 44	
Shareholder Communications:							
Class A					\$40	,372	
Class C					4	,038	
Class K					1	,268	
Class R						817	
Class Y					3	8,892	
Total					\$50	,387	

#### 5. Distribution and Service Plans

The Fund has adopted a distribution plan (the "Plan") pursuant to Rule 12b-1 under the 1940 Act with respect to its Class A, Class C and Class R shares. Pursuant to the Plan, the Fund pays the Distributor 0.25% of the Fund's average daily net assets attributable to Class A shares as compensation for personal services and/or account maintenance services or distribution services with regard to Class A shares. Pursuant to the Plan, the Fund also pays the Distributor 1.00% of the average daily net assets attributable to Class C shares. The fee for Class C shares consists of a 0.25% service fee and a 0.75% distribution fee paid as compensation for personal services and/or account maintenance services or distribution services and/or account maintenance services or distribution services and/or account of 0.50% of the average daily net assets attributable to Class R shares for distribution services. Reflected on the Statement of Assets and Liabilities is \$14,441 in distribution fees payable to the Distributor at July 31, 2024.

The Fund also has adopted a separate service plan for Class R shares (the "Service Plan"). The Service Plan authorizes the Fund to pay securities dealers, plan administrators or other service organizations that agree to provide certain services to retirement plans or plan participants holding

#### Pioneer Balanced ESG Fund | Annual Report | 7/31/24

63

#### Table of Contents

shares of the Fund a service fee of up to 0.25% of the Fund's average daily net assets attributable to Class R shares held by such plans.

In addition, redemptions of Class A and Class C shares may be subject to a contingent deferred sales charge ("CDSC"). A CDSC of 1.00% may be imposed on redemptions of certain net asset value purchases of Class A shares within 12 months of purchase. Redemptions of Class C shares within 12 months of purchase are subject to a CDSC of 1.00% based on the lower of cost or market value of shares being redeemed. Shares purchased as part of an exchange remain subject to any CDSC that applied to the original purchase of those shares. There is no CDSC for Class K, Class R or Class Y shares. Proceeds from the CDSCs are paid to the Distributor. For the year ended July 31, 2024, CDSCs in the amount of \$3,799 were paid to the Distributor.

#### 6. Line of Credit Facility

The Fund, along with certain other funds in the Pioneer Family of Funds, participates in a committed, unsecured revolving line of credit ("credit facility"). Borrowings are used solely for temporary or emergency purposes. The Fund may borrow up to the lesser of the amount available under the credit facility or the limits set for borrowing by the Fund's prospectus and the 1940 Act. Until January 31, 2024, the Fund participated in a credit facility in the amount of \$380 million. Under such credit facility, depending on the type of loan, interest on borrowings was payable at the Secured Overnight Financing Rate ("SOFR") plus a credit spread. The Fund also paid both an upfront fee and an annual commitment fee to participate in the credit facility. The upfront fee in the amount of 0.15% of the total credit facility and the commitment fee in the amount of 0.30% of the daily unused portion of each lender's commitment were allocated among participating funds based on an allocation schedule set forth in the credit facility. Effective January 31, 2024, the Fund participates in a credit facility in the amount of \$250 million, the upfront fee with respect to the credit facility is 0.05% of the total credit facility, and the commitment fee with respect to the credit facility is 0.20% of the daily unused portion of each lender's commitment. For the year ended July 31, 2024, the Fund had no borrowings under the credit facility.

64

Pioneer Balanced ESG Fund | Annual Report | 7/31/24

#### Table of Contents

#### 7. Transactions in Underlying Funds

An affiliated issuer is a company in which the Fund has a direct or indirect ownership of, control of, or voting power of 5 percent or more of the outstanding voting shares, or a company which is under common ownership or control. At July 31, 2024, the value of the Fund's investments in affiliated issuers was \$1,213,872, which represents 0.3% of the Fund's net assets.

Transactions in affiliated issuers by the Fund for the year ended July 31, 2024 were as follows:

	Change in				Shares			
			Net		Dividends		held at	
	Value at		Unrealized	Net	Received		July	Value at
Name of the	July 31,	Purchases	Appreciation/	Realized	and	Sales	31,	July 31,
Affiliated Issuer	2023	Costs	(Depreciation)	Gain/(Loss)	Reinvested	Proceeds	2024	2024
Pioneer ILS								
Interval Fund	\$1,023,698	\$—	\$63,964	\$—	\$126,210	\$—	130,805	\$1,213,872

PIONEER INVESTMENTS	Donnelley Financial	VDI-W10-PF-0638 2024.8.103 LSW PRABGOT	V 01-Oct-2024 18:56 EST		844673 FIN3 1	1*	
<b>ANNUAL REPORT (FUNDS</b>		ICB		img0139c17b1	hte biu	0C	
					Page 40	of 44	
Total	\$1,023,698 \$	- \$63,964	\$	\$- 130,8	305 \$1,213,872		

Annual and semi-annual reports for the Pioneer ILS Interval Fund are available on the funds' web page(s) at www.amundi.com/us.

Pioneer Balanced ESG Fund | Annual Report | 7/31/24 65

Table of Contents

#### 8. Additional Disclosures about Derivative Instruments and Hedging Activities

The Fund's use of derivatives may enhance or mitigate the Fund's exposure to the following risks:

Interest rate risk relates to the fluctuations in the value of interest-bearing securities due to changes in the prevailing levels of market interest rates.

Credit risk relates to the ability of the issuer of a financial instrument to make further principal or interest payments on an obligation or commitment that it has to the Fund.

Foreign exchange rate risk relates to fluctuations in the value of an asset or liability due to changes in currency exchange rates.

Equity risk relates to the fluctuations in the value of financial instruments as a result of changes in market prices (other than those arising from interest rate risk or foreign exchange rate risk), whether caused by factors specific to an individual investment, its issuer, or all factors affecting all instruments traded in a market or market segment.

Commodity risk relates to the risk that the value of a commodity or commodity index will fluctuate based on increases or decreases in the commodities market and factors specific to a particular industry or commodity.

The fair value of open derivative instruments (not considered to be hedging instruments for accounting disclosure purposes) by risk exposure at July 31, 2024, was as follows:

Total Value	\$722,048	\$—	\$—	\$—	\$—
Net unrealized appreciation on futures contracts*	\$722,048	\$—	\$—	\$—	\$—
Assets					
Statement of Assets and Liabilities	Interest Rate Risk	Credit Risk	Foreign Exchange Rate Risk	Equity Risk	Commodity Risk

\* Includes cumulative unrealized appreciation (depreciation) of futures contracts as reported in the Schedule of Investments. Only net variation margin is reported within the assets and/or liabilities on the Statement of Assets and Liabilities.

				200G=i4s8h	07x95sz	
PIONEER INVESTMENTS	Donnelley Financial	VDI-W10-PF-0638 2024.8.103 LSW PRABGOTV	01-Oct-2024 18:56 EST		844673 FIN3 1	1*
<b>ANNUAL REPORT (FUNDS</b>		ICB		img0139c17b1	hte biu	0C
					Page 41	of 44

#### Table of Contents

The effect of derivative instruments (not considered to be hedging instruments for accounting disclosure purposes) on the Statement of Operations by risk exposure at July 31, 2024 was as follows:

Statement of Operations	Interest Rate Risk	Credit Risk	Foreign Exchange Rate Risk	Equity Risk	Commodity Risk
Net Realized Gain (Loss) on					
Futures contracts	\$(1,528,966)	\$—	\$—	\$—	\$—
Total Value	\$(1,528,966)	\$—	\$—	\$—	\$—
Change in Net Unrealized Appreciation (Depreciation) on					
Futures contracts	\$ 1,256,156	\$—	\$—	\$—	\$—
Total Value	\$ 1,256,156	\$—	\$—	\$—	\$—

#### 9. Unfunded Loan Commitments

The Fund may enter into unfunded loan commitments. Unfunded loan commitments may be partially or wholly unfunded. During the contractual period, the Fund is obliged to provide funding to the borrower upon demand. A fee is earned by the Fund on the unfunded loan commitment and is recorded as interest income on the Statement of Operations. Unfunded loan commitments are fair valued in accordance with the valuation policy described in Note 1A and unrealized appreciation or depreciation, if any, is recorded on the Statement of Assets and Liabilities.

As of July 31, 2024, the Fund had no unfunded loan commitments outstanding.

#### **10. Definitive Agreement**

The Fund's Adviser is currently an indirect, wholly-owned subsidiary of Amundi. On July 9, 2024, Amundi announced that it had entered into a definitive agreement with Victory Capital Holdings, Inc. ("Victory Capital") to combine the Adviser with Victory Capital, and for Amundi to become a strategic shareholder of Victory Capital (the "Transaction"). Victory Capital is headquartered in San Antonio, Texas. The closing of the Transaction is subject to certain regulatory approvals and other conditions. There is no assurance that the Transaction will close.

The closing of the Transaction would cause the Fund's current investment advisory agreement with the Adviser to terminate. Under the terms of the Transaction, the Fund's Board of Trustees will be asked to approve a reorganization of the Fund into a corresponding, newly established Victory Fund advised by Victory Capital Management Inc., an affiliate of Victory Capital. The proposed reorganization of the Fund would be sought in connection with the closing of the Transaction. If approved by the Board, the proposal to reorganize the Fund will be submitted to the shareholders of

Pioneer Balanced ESG Fund | Annual Report | 7/31/24

67

#### Table of Contents

the Fund for their approval. There is no assurance that the Board or the shareholders of the Fund will approve the proposal to reorganize the Fund.

				200G=i4s8h	07x95sz	
PIONEER INVESTMENTS	Donnelley Financial	VDI-W10-PF-0638 LSW PRABGOTV	01-Oct-2024 18:56 EST		844673 FIN3 1	1*
<b>ANNUAL REPORT (FUNDS</b>		ICB		img0139c17b1	hte biu	0C
					Page 42	of 44

68 Pioneer Balanced ESG Fund | Annual Report | 7/31/24

Table of Contents

### **Report of Independent Registered Public Accounting Firm**

#### To the Board of Trustees of Pioneer Series Trust IV and the Shareholders of Pioneer Balanced ESG Fund:

#### **Opinion on the Financial Statements and Financial Highlights**

We have audited the accompanying statement of assets and liabilities of Pioneer Balanced ESG Fund (the "Fund") (one of the funds constituting Pioneer Series Trust IV), including the schedule of investments, as of July 31, 2024, the related statements of operations, changes in net assets, and the financial highlights for the year then ended and the related notes. The statements of changes in net assets for the year ended July 31, 2023 and the financial highlights for the years ended July 31, 2023, 2022, 2021, and 2020 were audited by other auditors. Those auditors expressed an unqualified opinion on those financial statements and financial highlights in their report dated September 29, 2023. In our opinion, the financial statements and financial highlights present fairly, in all material respects, the financial position of the Fund as of July 31, 2024 and the results of its operations, the changes in its net assets, and the financial highlights for the year then ended, in conformity with accounting principles generally accepted in the United States of America.

#### **Basis for Opinion**

These financial statements and financial highlights are the responsibility of the Fund's management. Our responsibility is to express an opinion on the Fund's financial statements and financial highlights based on our audits. We are a public accounting firm registered with the Public Company Accounting Oversight Board (United States) (PCAOB) and are required to be independent with respect to the Fund in accordance with the U.S. federal securities laws and the applicable rules and regulations of the Securities and Exchange Commission and the PCAOB.

We conducted our audits in accordance with the standards of the PCAOB. Those standards require that we plan and perform the audit to obtain reasonable assurance about whether the financial statements and financial highlights are free of material misstatement, whether due to error or fraud. The Fund is not required to have, nor were we engaged to perform, an audit of its internal control over financial reporting. As part of our audits we are required to obtain an understanding of internal control over financial reporting but not for the purpose of expressing an opinion on the effectiveness of the Fund's internal control over financial reporting. Accordingly, we express no such opinion.

#### Pioneer Balanced ESG Fund | Annual Report | 7/31/24

69

#### Table of Contents

Our audits included performing procedures to assess the risks of material misstatement of the financial statements and financial highlights, whether due to error or fraud, and performing procedures that respond to those risks. Such procedures included examining, on a test basis, evidence regarding the amounts and disclosures in the financial statements and financial highlights. Our audits also included evaluating the accounting principles used and significant estimates made by management, as well as evaluating the overall presentation of the financial statements and financial highlights. Our procedures included confirmation of securities owned as of July 31, 2024, by correspondence with the custodian and brokers; when replies were not received from brokers, we performed other auditing procedures. We believe that our audits provide a reasonable basis for our opinion.

DELOITTE & TOUCHE LLP Boston, Massachusetts September 27, 2024

We have served as the auditor of one or more of the Pioneer investment companies since 2024.

				200G=i4s8h0	7x95sz	
PIONEER INVESTMENTS	Donnelley Financial	VDI-W10-PF-0638 2024.8.103 LSWPRABGOTV	01-Oct-2024 18:56 EST		844673 FIN3 1	1*
<b>ANNUAL REPORT (FUNDS</b>		ICB		img0139c17b1	hte biu	0C
					Page 43 o	of 44

70 Pioneer Balanced ESG Fund | Annual Report | 7/31/24

Table of Contents

### Additional Information (unaudited)

On March 25, 2024, Ernst & Young LLP (the "Prior Auditor") resigned as the independent registered public accounting firm of the Fund due to the independence considerations resulting from a change of the independent registered public accounting firm of a related party. The Prior Auditor's reports on the financial statements of the Fund for the past two fiscal years, the years ended July 31, 2023 and July 31, 2022, did not contain an adverse opinion or disclaimer of opinion, and were not qualified or modified as to uncertainty, audit scope or accounting principles.

During the last two fiscal year-ends and the subsequent interim period through March 25, 2024, there were no (1) disagreements with the Prior Auditor on any matter of accounting principles or practices, financial statement disclosure, or auditing scope or procedure, which disagreements, if not resolved to the Prior Auditor's satisfaction, would have caused it to make reference to that matter in connection with its reports on the Fund's financial statements for such periods; or (2) "reportable events" related to the Fund, as that term is defined in Item 304 (a)(1)(v) of Regulation S-K under the Securities Exchange Act of 1934.

On March 25, 2024, the Audit Committee of the Board approved, and on March 25, 2024, the Board approved, Deloitte & Touche LLP as the independent registered accounting firm of the Fund for fiscal periods ending after March 25, 2024.

For the year ended July 31, 2024, certain dividends paid by the Fund may be subject to a maximum tax rate of 20%. The Fund intends to designate up to the maximum amount of such dividends allowable, as taxed at a maximum rate of 20%. Complete information will be computed and reported in conjunction with our 2024 Form 1099-DIV.

The qualifying percentage of the Fund's ordinary income dividends for the purpose of the corporate dividends received deduction was 35.44%.

Qualified interest income is exempt from nonresident alien (NRA) tax withholding. The percentage of the Fund's ordinary income distributions derived from qualified interest income was 95.31%.

Pioneer Balanced ESG Fund | Annual Report | 7/31/24

71

Table of Contents

### How to Contact Amundi

We are pleased to offer a variety of convenient ways for you to contact us for assistance or information.

Call us for:

Account Information, including existing accounts, new accounts, prospectuses, applications and service forms 1-800-225-6292

FactFone<sup>SM</sup> for automated fund yields, prices, account information and transactions 1-800-225-4321

#### **Retirement plans information**

1-800-622-0176

Write to us:

Amundi P.O. Box 534427 Pittsburgh, PA 15253-4427

PIONEER INVESTMENTS	Donnelley Financial	VDI-W10-PF-0638 LSW PRABGOTV	01-Oct-2024 18:56 EST		844673 FIN3 1	1*
<b>ANNUAL REPORT (FUNDS</b>		ICB		img0139c17b1	hte biu	0C
					Page 44	of 44

Our toll-free fax

Our internet e-mail address

us.askamundi@amundi.com (for general questions about Amundi only)

1-800-225-4240

Visit our web site: www.amundi.com/us

This report must be preceded or accompanied by a prospectus.

The Fund files a complete schedule of portfolio holdings with the Securities and Exchange Commission for the first and third quarters of each fiscal year as an exhibit to its reports on Form N-PORT. Shareholders may view the filed Form N-PORT by visiting the Commission's web site at https://www.sec.gov.

Table of Contents



Amundi Asset Management US, Inc. 60 State Street Boston, MA 02109 www.amundi.com/us

Securities offered through Amundi Distributor US, Inc. 60 State Street, Boston, MA 02109 Underwriter of Pioneer Mutual Funds, Member SIPC © 2024 Amundi Asset Management US, Inc. 19418-18-0924

				200G=i4s8h	07!\$Gsd	
PIONEER INVESTMENTS	Donnelley Financial	VDI-W10-PF-0638 2024.8.103 LSW PRABGOTV	01-Oct-2024 18:56 EST		844673 FIN4 1	1*
<b>ANNUAL REPORT (FUNDS</b>		ICB		img17be191a1	HTE BIU	0C
					Page 1 o	f 26

# **Amundi Climate Transition Core Bond Fund**

Annual Report | July 31, 2024

A: CTBAX C: ACTCX K: ACTKX

Y: CTCYX



visit us: www.amundi.com/us

### **Table of Contents**

Schedule of Investments	2
Financial Statements	14
Notes to Financial Statements	22
Report of Independent Registered Public Accounting Firm	38
Additional Information (unaudited)	40

				200G=i4s8h	07!\$Gsd	
PIONEER INVESTMENTS	Donnelley Financial	VDI-W10-PF-0638 2024.8.103 LSWPRABG0TV	01-Oct-2024 18:56 EST		844673 FIN4 1	1*
<b>ANNUAL REPORT (FUNDS</b>		ICB		img17be191a1	hte biu	0C
					Page 2 o	of 26

Amundi Climate Transition Core Bond Fund | Annual Report | 7/31/24

1

Table of Contents

## Schedule of Investments | 7/31/24

nount D (\$)		Va	lue	
	UNAFFILIATED ISSUERS — 99.1%			
	SENIOR SECURED FLOATING RATE LOAN			
	INTERESTS — 0.1% of Net Assets(a)*			
	Building & Construction Products — 0.0%†			
5,000	MI Windows and Doors LLC, 2024 Incremental Term Loan, 8.844% ( Term SOFR $+$ 350 bps ), 3/28/31	\$	5,	022
	Total Building & Construction Products		\$	5,022
	Computer Services — 0.1%			
15,000(b)	Amazon Holdco, Inc., Seven-Year Term Loan, 7/30/31	\$	15,	056
	Total Computer Services		\$	15,056
	Cruise Lines — 0.0%†			
5,000	LC Ahab US Bidco LLC, Initial Term Loan, 8.844% ( Term SOFR + 350 bps ), 5/1/31	\$	5,	025
	Total Cruise Lines		\$	5,025
	TOTAL SENIOR SECURED FLOATING RATE LOAN INTERESTS (Cost \$24,914)		\$	25,103
	ASSET BACKED SECURITIES — 6.5% of Net Assets			
100,000	Amur Equipment Finance Receivables XII LLC, Series 2023-1A, Class C, 6.36%, 12/20/29 (144A)	\$	102,	721
100,000	Avis Budget Rental Car Funding AESOP LLC, Series 2022-5A, Class C, 6.24%, 4/20/27 (144A)		100,	061
100,000(c)	B2R Mortgage Trust, Series 2015-2, Class E, 5.779%, 11/15/48 (144A)		98	,663
62,083	BOF VII AL Funding Trust I, Series 2023-CAR3, Class A2, 6.291%, 7/26/32 (144A)		62	,692
100,000	Dell Equipment Finance Trust, Series 2024-1, Class D, 6.12%, 9/23/30 (144A)		101,	493
100,000	Exeter Automobile Receivables Trust, Series 2023-5A, Class D, 7.13%, 2/15/30		103,	994
30,000	Exeter Automobile Receivables Trust, Series 2024-3A, Class D, 5.98%, 9/16/30		30	,385
110,000	Exeter Automobile Receivables Trust, Series 2024-4A, Class D, 5.81%, 12/16/30		110,	679
21,000	GLS Auto Receivables Issuer Trust, Series 2023-4A, Class D, 7.18%, 8/15/29 (144A)		21	,873
100,000	HPEFS Equipment Trust, Series 2024-1A, Class D, 5.82%, 11/20/31 (144A)		101,	
99,629	Progress Residential Trust, Series 2021-SFR7, Class A, 1.692%, 8/17/40 (144A)		88	,711
85,777(a)	ReadyCap Lending Small Business Loan Trust, Series 2023-3, Class A, 8.57% (PRIME + 7 bps), 4/25/48 (144A)		86	,552

The accompanying notes are an integral part of these financial statements.

2

Table of Contents

Amundi Climate Transition Core Bond Fund | Annual Report | 7/31/24

cipal ount ) (\$)		Ve	lue
ν (Φ)		Vd	liue
145 400(-)	ASSET BACKED SECURITIES — (continued)	¢	444.004
145,492(a)	STAR Trust, Series 2021-SFR1, Class A, 6.043% (1 Month Term SOFR + 71 bps), 4/17/38 (144A)	\$	144,234
100,000	Switch ABS Issuer LLC, Series 2024-1A, Class A2, 6.28%, 3/25/54 (144A)		101,619
95,466(d)	Vista Point Securitization Trust, Series 2024-CES1, Class A1, 6.676%, 5/25/54 (144A)		96,540
	TOTAL ASSET BACKED SECURITIES	\$	1,351,306
	(Cost \$1,323,707)		
	COLLATERALIZED MORTGAGE OBLIGATIONS-2.1%		
	of Net Assets		
25,768(a)	Connecticut Avenue Securities Trust, Series 2021-R03, Class 1M1, 6.197% (SOFR30A + 85 bps),	\$	25,736
	12/25/41 (144A)		
50,000(a)	Connecticut Avenue Securities Trust, Series 2024-R03, Class 2M2, 7.298% (SOFR30A + 195 bps),		50,401
	3/25/44 (144A)		

<b>IONEER INVEST</b>	MENTS	Donnelley Financial	VDI-W10-PF-0638 2024.8.103 LSW PRABG0TV	01-Oct-2024 18:56 EST	844673	<b>FIN4 1</b>	1
NNUAL REPORT	(FUNDS	· · · · ·	ICB	img17be191a1		HTE BIU	0
	-					Page 3 o	of 2
65,979(c)		ome Loan Mortgage Co 25/55 (144A)	orp. Seasoned Credit Risk Tran	sfer Trust, Series 2016-1, Class M2,	60,	,689	
97,821(c)	Federal H 10/25/58	ome Loan Mortgage Co	orp. Seasoned Credit Risk Tran	sfer Trust, Series 2019-3, Class M, 4.759	%, 94,	,089	
100,000(a)		ome Loan Mortgage Co A + 180 bps), 11/25/41 (		es 2021-DNA7, Class M2, 7.147%	100,9	932	
44,165(c)	JP Morgar	n Mortgage Trust, Serie	s 2016-3, Class 2AM, 2.968%,	10/25/46 (144A)	41,	,037	
87,214(c)	Towd Poin	it Mortgage Trust, Serie	s 2021-R1, Class A1, 2.918%,	11/30/60 (144A)	72,7	736	
	TOTAL CO (Cost \$429		RTGAGE OBLIGATIONS		\$ 44	45,620	
	COMME	RCIAL MORTGAGE	-BACKED				_
	SECURI	TIES—6.3% of Net A	Assets				
100,000(a)		lty Commercial Real Es 96 bps), 8/15/34 (144A		FL3, Class C, 7.293% (1 Month Term	\$ 99,0	009	
100,000	BX Trust,	Series 2019-OC11, Cla	ss A, 3.202%, 12/9/41 (144A)		90,	,707	
476,000	Freddie M	ac Multifamily Structure	ed Pass Through Certificates, S	Series KG04, Class A2, 1.487%, 11/25/30	402,5	515	
500,000	Freddie M	ac Multifamily Structure	ed Pass Through Certificates, S	Series KG06, Class A2, 1.777%, 10/25/31	422,4	438	

The accompanying notes are an integral part of these financial statements.

Amundi Climate Transition Core Bond Fund | Annual Report | 7/31/24

3

Table of Contents

## Schedule of Investments | 7/31/24 (continued)

iount D (\$)		Va	alue
	COMMERCIAL MORTGAGE-BACKED		
	SECURITIES—(continued)		
100,000(a)	HILT Commercial Mortgage Trust, Series 2024-ORL, Class A, 6.87% (1 Month Term SOFR + 154 bps),	\$	99,625
050.000	5/15/37 (144A)		
250,000	SLG Office Trust, Series 2021-OVA, Class A, 2.585%, 7/15/41 (144A)		208,983
	TOTAL COMMERCIAL MORTGAGE-BACKED SECURITIES (Cost \$1,354,940)	\$	1,323,277
	CORPORATE BONDS — 45.0% of Net Assets		
	Advertising — 0.3%		
55,000(e)	Omnicom Group, Inc., 5.30%, 11/1/34	\$	54,972
	Total Advertising		\$ 54,97
	Aerospace & Defense — 0.6%		
100,000	Boeing Co., 5.805%, 5/1/50	\$	93,186
20,000	Boeing Co., 6.858%, 5/1/54 (144A)		21,173
15,000	Boeing Co., 7.008%, 5/1/64 (144A)		15,899
	Total Aerospace & Defense		\$ 130,258
	Airlines — 0.1%		
20,000(e)	United Airlines, Inc. Pass-Through Trust, 5.45%, 2/15/37	\$	20,385
	Total Airlines		\$ 20,38
	Auto Manufacturers — 5.0%		
15,000	American Honda Finance Corp., 5.05%, 7/10/31	\$	15,189
50,000	American Honda Finance Corp., 5.65%, 11/15/28		52,023
20,000	Cummins, Inc., 5.15%, 2/20/34		20,497
30,000	Cummins, Inc., 5.45%, 2/20/54		30,167
150,000	Daimler Truck Finance North America LLC, 5.125%, 1/19/28 (144A)		151,517
105,000	Ford Motor Co., 6.10%, 8/19/32		106,261
105,000	General Motors Co., 5.60%, 10/15/32		107,101
45,000	General Motors Financial Co., Inc., 6.10%, 1/7/34		46,356
40,000	Hyundai Capital America, 5.80%, 6/26/25 (144A)		40,177
120,000	Hyundai Capital America, 6.375%, 4/8/30 (144A)		127,654
150,000	Mercedes-Benz Finance North America LLC, 4.85%, 1/11/29 (144A)		151,403
200,000	Volkswagen Group of America Finance LLC, 5.90%, 9/12/33 (144A)		207,954
	Total Auto Manufacturers	\$	1,056,299
	Banks — 18.6%		
200,000	Banco Bilbao Vizcaya Argentaria S.A., 5.381%, 3/13/29	\$	204,423
300,000(c)	Bank of America Corp., 1.658% (SOFR + 91 bps), 3/11/27		284,222
120,000(c)	Bank of America Corp., 2.687% (SOFR + 132 bps), 4/22/32		103,760

The accompanying notes are an integral part of these financial statements.

Amundi Climate Transition Core Bond Fund | Annual Report | 7/31/24

# Table of Contents Principal

4

ount D (\$)		Value
,	Banks — (continued)	
300,000(c)	Bank of New York Mellon Corp., 4.543% (SOFR + 117 bps), 2/1/29	\$ 298,448
150,000	Bank of Nova Scotia, 4.75%, 2/2/26	149,671
200,000(c)	Barclays Plc, 6.224% (SOFR + 298 bps), 5/9/34	210,474
200,000(c)	BNP Paribas S.A., 5.125% (1 Year CMT Index + 145 bps), 1/13/29 (144A)	201,604
100,000	Citigroup, Inc., 4.45%, 9/29/27	98,726
30,000(c)	Citizens Financial Group, Inc., 5.718% (SOFR + 191 bps), 7/23/32	30,369
26,000(c)	Citizens Financial Group, Inc., 5.841% (SOFR + 201 bps), 1/23/30	26,430
200,000	Federation des Caisses Desjardins du Quebec, 5.25%, 4/26/29 (144A)	203,048
100,000(c)	Goldman Sachs Group, Inc., 4.223% (3 Month Term SOFR + 156 bps), 5/1/29	97,691
30,000(c)	Goldman Sachs Group, Inc., 5.33% (SOFR + 155 bps), 7/23/35	30,223
200,000	Intesa Sanpaolo S.p.A., 7.80%, 11/28/53 (144A)	227,132
100,000(c)	JPMorgan Chase & Co., 5.336% (SOFR + 162 bps), 1/23/35	101,583
15,000(c)	JPMorgan Chase & Co., 5.766% (SOFR + 149 bps), 4/22/35	15,721
250,000	KeyBank N.A./Cleveland OH, 5.00%, 1/26/33	236,687
130,000(c)	Morgan Stanley, 2.484% (SOFR + 136 bps), 9/16/36	105,419
10,000(c)	Morgan Stanley, 5.652% (SOFR + 101 bps), 4/13/28	10,189
30,000(c)	Morgan Stanley, 5.948% (5 Year CMT Index + 243 bps), 1/19/38	30,646
200,000(c)	NatWest Group Plc, 5.847% (1 Year CMT Index + 135 bps), 3/2/27	202,014
15,000(c)	Santander Holdings USA, Inc., 6.124% (SOFR + 123 bps), 5/31/27	15,197
200,000(c)	Standard Chartered Plc, 6.097% (1 Year CMT Index + 210 bps), 1/11/35 (144A)	208,719
200,000	Sumitomo Mitsui Financial Group, Inc., 5.52%, 1/13/28	204,704
20,000(c)	Truist Financial Corp., 5.435% (SOFR + 162 bps), 1/24/30	20,308
200,000(c)	UBS Group AG, 5.711% (1 Year CMT Index + 155 bps), 1/12/27 (144A)	201,294
300,000(c)	US Bancorp, 4.653% (SOFR + 123 bps), 2/1/29	297,669
100,000(c)	Wells Fargo & Co., 3.526% (SOFR + 151 bps), 3/24/28	96,508
	Total Banks	\$ 3,912,879
	Beverages — 0.7%	
30,000	Coca-Cola Co., 5.00%, 5/13/34	\$ 30,876

The accompanying notes are an integral part of these financial statements.

Amundi Climate Transition Core Bond Fund | Annual Report | 7/31/24

5

#### Table of Contents

Schedule of Investments | 7/31/24 (continued)

SD (\$)		v	alue	
	Beverages — (continued)			
25,000	Coca-Cola Consolidated, Inc., 5.25%, 6/1/29	\$	25	5,568
80,000	PepsiCo, Inc., 4.80%, 7/17/34		80	),725
	Total Beverages	_	\$ <sup>-</sup>	137,169
	Biotechnology — 0.3%			
35,000	Amgen, Inc., 5.25%, 3/2/33	\$	35	5,570
15,000	Royalty Pharma Plc, 5.15%, 9/2/29		1	5,102
20,000	Royalty Pharma Plc, 5.40%, 9/2/34		19	9,984
	Total Biotechnology	_	\$	70,656
	Building Materials — 0.2%			
10,000	Miter Brands Acquisition Holdco, Inc./MIWD Borrower LLC, 6.75%, 4/1/32 (144A)	\$	10	),146
20,000	Owens Corning, 5.70%, 6/15/34		20	),680
	Total Building Materials		\$	30,826
	Commercial Services — 1.3%			
40,000	Block, Inc., 6.50%, 5/15/32 (144A)	\$	40	),648
5,000	Brink's Co., 6.50%, 6/15/29 (144A)			5,095

		200G=i4s8h07!\$	Gsd	
PIONEER INVEST		-	844673 F	<b>IN4 1</b> 1 <sup>4</sup>
ANNUAL REPOR	r (FUNDS	img17be191a1		<u>te biu oc</u>
			P	age 5 of 26
40,000	Element Fleet Management Corp., 5.643%, 3/13/27 (144A)		40,54	14
130,000	S&P Global, Inc., 5.25%, 9/15/33 (144A)		134,46	0
40,000	Verisk Analytics, Inc., 5.25%, 6/5/34		40,38	0
	Total Commercial Services	_	\$ 261,	127
	Distribution/Wholesale — 0.0%†			
5,000	Velocity Vehicle Group LLC, 8.00%, 6/1/29 (144A)	\$	5,15	0
	Total Distribution/Wholesale	_	\$	5,150
	Diversified Financial Services — 3.9%			
150,000	AerCap Ireland Capital DAC/AerCap Global Aviation Trust, 2.45%, 10/29/26	\$	141,70	3
155,000	AerCap Ireland Capital DAC/AerCap Global Aviation Trust, 3.30%, 1/30/32		136,44	7
20,000(c)	Ally Financial, Inc., 6.184% (SOFR + 229 bps), 7/26/35		20,09	91
100,000(c)	Ally Financial, Inc., 6.848% (SOFR + 282 bps), 1/3/30		104,54	0
50,000	Ameriprise Financial, Inc., 5.15%, 5/15/33		50,76	66
150,000	Avolon Holdings Funding, Ltd., 6.375%, 5/4/28 (144A)		155,10	0
15,000	BlackRock Funding, Inc., 5.35%, 1/8/55		15,03	36
25,000(c)	Capital One Financial Corp., 5.884% (SOFR + 199 bps), 7/26/35		25,36	62
30,000(c)	Charles Schwab Corp., 5.853% (SOFR + 250 bps), 5/19/34		31,11	8
30,000	Freedom Mortgage Holdings LLC, 9.125%, 5/15/31 (144A)		29,51	13
25,000	Freedom Mortgage Holdings LLC, 9.25%, 2/1/29 (144A)		25,17	79
35,000	Jefferies Financial Group, Inc., 6.20%, 4/14/34		36,32	23
15,000	LPL Holdings, Inc., 5.70%, 5/20/27		15,15	59

#### The accompanying notes are an integral part of these financial statements.

e of Contents			
rincipal mount			
SD (\$)		Value	
	Diversified Financial Services — (continued)		
20,000(e)	Nationstar Mortgage Holdings, Inc., 6.50%, 8/1/29 (144A)	\$ 1	9,971
15,000(c)(e)	Synchrony Financial, 5.935% (SOFR + 213 bps), 8/2/30	1	5,092
	Total Diversified Financial Services	\$	821,400
	Electric — 1.6%		
100,000	Ameren Corp., 5.70%, 12/1/26	\$ 10	1,717
100,000	Duke Energy Progress LLC, 5.10%, 3/15/34	10	1,531
100,000	Eversource Energy, 5.45%, 3/1/28	10	1,729
25,000	ITC Holdings Corp., 5.65%, 5/9/34 (144A)	2	25,636
10,000	Southern California Edison Co., 5.45%, 6/1/31	1	0,325
	Total Electric	\$	340,938
	Gas — 0.4%		
75,000	Atmos Energy Corp., 5.90%, 11/15/33	\$8	0,025
10,000	CenterPoint Energy Resources Corp., 5.40%, 7/1/34	1	0,107
	Total Gas	\$	90,13
	Hand & Machine Tools — 0.4%		
85,000	Regal Rexnord Corp., 6.30%, 2/15/30	\$ 8	8,653
	Total Hand & Machine Tools	\$	88,65
	Healthcare-Products — 0.4%		
45,000	Medtronic Global Holdings SCA, 4.50%, 3/30/33		4,250
20,000	Smith & Nephew Plc, 5.40%, 3/20/34		20,231
15,000	Sotera Health Holdings LLC, 7.375%, 6/1/31 (144A)	1	5,301
	Total Healthcare-Products	\$	79,78
	Healthcare-Services — 0.5%		
15,000	Elevance Health, Inc., 5.15%, 6/15/29		5,302
10,000	Elevance Health, Inc., 5.375%, 6/15/34		10,259
10,000	Health Care Service Corp. A Mutual Legal Reserve Co., 5.20%, 6/15/29 (144A)		10,139
20,000	Health Care Service Corp. A Mutual Legal Reserve Co., 5.45%, 6/15/34 (144A)		20,215
10,000	Humana, Inc., 5.375%, 4/15/31		10,155
20,000	UnitedHealth Group, Inc., 5.625%, 7/15/54		20,506
15,000	UnitedHealth Group, Inc., 5.75%, 7/15/64		5,406
	Total Healthcare-Services	\$	101,982
<u></u>	Insurance — 1.5%	<b>^</b>	0 745
60,000	Brown & Brown, Inc., 5.65%, 6/11/34		0,745
45,000	CNO Financial Group, Inc., 6.45%, 6/15/34	2	46,069

# 200G=i4s8h07!5Gsd

7

PIONEER INVESTMENTS	Donnelley Financial	VDI-W10-PF-0638 2024.8.103 LSWPRABGOTV	01-Oct-2024 18:56 EST		844673 FIN4 1	1*
<b>ANNUAL REPORT (FUNDS</b>		ICB		img17be191a1	hte biu	0C
					Page 6 of	f 26

The accompanying notes are an integral part of these financial statements.

Amundi Climate Transition Core Bond Fund | Annual Report | 7/31/24

Table of Contents

## Schedule of Investments | 7/31/24 (continued)

SD (\$)		Va	alue	
	Insurance — (continued)			
80,000	New York Life Global Funding, 4.55%, 1/28/33 (144A)	\$	7	8,248
100,000	New York Life Global Funding, 4.85%, 1/9/28 (144A)		10	0,547
	Total Insurance		\$	319,273
	Leisure Time — 0.1%			
25,000(e)	Royal Caribbean Cruises, Ltd., 6.00%, 2/1/33 (144A)	\$	2	5,164
	Total Leisure Time		\$	25,164
	Lodging — 0.2%			
10,000	Choice Hotels International, Inc., 5.85%, 8/1/34	\$	1	0,049
30,000	Hilton Grand Vacations Borrower Escrow LLC/Hilton Grand Vacations Borrower Esc, 6.625%, 1/15/32 (144A)		3	30,294
5,000	Las Vegas Sands Corp., 6.00%, 8/15/29		!	5,093
	Total Lodging		\$	45,436
	Machinery-Diversified — 0.8%			
40,000	CNH Industrial Capital LLC, 4.55%, 4/10/28	\$	3	9,635
45,000	CNH Industrial Capital LLC, 5.50%, 1/12/29		4	6,185
40,000	John Deere Capital Corp., 5.05%, 6/12/34		4	10,667
43,000	John Deere Capital Corp., 5.10%, 4/11/34		4	3,934
	Total Machinery-Diversified		\$	170,421
	Oil & Gas — 1.0%			
175,000	Aker BP ASA, 6.00%, 6/13/33 (144A)	\$	18	0,722
30,000	Hilcorp Energy I LP/Hilcorp Finance Co., 6.875%, 5/15/34 (144A)		29	9,846
	Total Oil & Gas		\$	210,568
	Packaging & Containers — 0.1%			
15,000	Sealed Air Corp., 6.50%, 7/15/32 (144A)	\$	1	5,204
	Total Packaging & Containers		\$	15,204
	Pharmaceuticals — 2.2%			
100,000	Cencora, Inc., 5.125%, 2/15/34	\$		0,810
300,000	Cigna Group, 4.375%, 10/15/28			5,836
5,000	CVS Health Corp., 5.25%, 1/30/31			5,053
55,000	CVS Health Corp., 5.25%, 2/21/33	_	5	4,879
	Total Pharmaceuticals		\$	456,578
	Pipelines — 1.1%			
25,000(c)	Enbridge, Inc., 7.20% (5 Year CMT Index + 297 bps), 6/27/54	\$	-	5,442

### The accompanying notes are an integral part of these financial statements.

8

Amundi Climate Transition Core Bond Fund | Annual Report | 7/31/24

e of Contents		
rincipal		
mount		
SD (\$)		Value
	Pipelines — (continued)	
70,000	Energy Transfer LP, 5.60%, 9/1/34	\$ 71,026
100,000	EnLink Midstream LLC, 6.50%, 9/1/30 (144A)	104,207
	Total Pipelines	\$ 226,007
	REITs — 2.1%	
10,000	Essex Portfolio LP, 5.50%, 4/1/34	\$ 10,170
41,000	MPT Operating Partnership LP/MPT Finance Corp., 3.50%, 3/15/31	26,938
100,000	Simon Property Group LP , 5.50%, 3/8/33	103,101
170,000	Sun Communities Operating LP, 5.50%, 1/15/29	172,560

IEER INVEST	MENTS Donnelley Financial VDI-W10-PF-0638 LSW PRABGOTV 01-Oct-2024 18:56 EST	844673 FIN4 1
UAL REPOR		HTE BIU
		Page 7 o
35,000	Sun Communities Operating LP , 5.70%, 1/15/33	35,239
100,000	Weyerhaeuser Co., 4.75%, 5/15/26	99,783
	Total REITs	\$ 447,791
	Retail — 0.7%	
100,000	AutoZone, Inc., 4.50%, 2/1/28	\$ 99,205
50,000	O'Reilly Automotive, Inc., 5.75%, 11/20/26	50,983
	Total Retail	\$ 150,188
	Semiconductors — 0.6%	
120,000	Broadcom, Inc., 3.469%, 4/15/34 (144A)	\$ 104,799
15,000	Broadcom, Inc., 5.05%, 7/12/29	15,185
	Total Semiconductors	\$ 119,984
	Telecommunications — 0.3%	
60,000	Verizon Communications, Inc., 5.05%, 5/9/33	\$ 60,449
	Total Telecommunications	\$ 60,449
	TOTAL CORPORATE BONDS	
	(Cost \$9,260,701)	\$ 9,449,671
	INSURANCE-LINKED SECURITIES — 3.5% of Net	
	Assets#	
	Event Linked Bonds — 3.5%	
	Multiperil – U.S. — 2.3%	
250,000(a)	Merna Re II, 13.78%, (3 Month U.S. Treasury Bill + 850 bps), 7/7/27 (144A)	\$ 248,125
250,000(a)	Sanders Re III, 8.69%, (3 Month U.S. Treasury Bill + 341 bps), 4/7/26 (144A)	241,400
		\$ 489,525

The accompanying notes are an integral part of these financial statements.

Amundi Climate Transition Core Bond Fund | Annual Report | 7/31/24

9

Table of Contents

## Schedule of Investments | 7/31/24 (continued)

ount D (\$)		Value
	Windstorm – U.S. Multistate — 1.2%	
250,000(a)	Gateway Re, 15.282%, (1 Month U.S. Treasury Bill + 1,000 bps), 7/8/26 (144A)	\$ 246,225
	Total Event Linked Bonds	\$ 735,750
	TOTAL INSURANCE-LINKED SECURITIES (Cost \$740,798)	\$ 735,750
	FOREIGN GOVERNMENT BOND — 3.9% of Net	
	Assets	
	Supranational — 3.9%	
850,000	European Investment Bank, 2.125%, 4/13/26	\$ 818,479
	Total Supranational	\$ 818,479
	TOTAL FOREIGN GOVERNMENT BOND (Cost \$826,394)	\$ 818,479
	U.S. GOVERNMENT AND AGENCY OBLIGATIONS — 31.7% of Net Assets	
739,540	Federal Home Loan Mortgage Corp., 1.500%, 3/1/37	\$ 646,208
242,441	Federal Home Loan Mortgage Corp., 2.500%, 8/1/51	205,556
787,094	Federal Home Loan Mortgage Corp., 2.500%, 3/1/52	665,498
752,876	Federal Home Loan Mortgage Corp., 3.000%, 4/1/42	676,749
750,579	Federal Home Loan Mortgage Corp., 3.500%, 6/1/52	681,916
670,614	Federal Home Loan Mortgage Corp., 5.000%, 2/1/53	661,021
703,660	Federal Home Loan Mortgage Corp., 5.500%, 2/1/53	706,588
835,175	Federal National Mortgage Association, 2.000%, 2/1/52	673,260
485,937	Federal National Mortgage Association, 2.500%, 7/1/37	446,677
718,427	Federal National Mortgage Association, 2.500%, 4/1/52	607,922
250,000	Federal National Mortgage Association, 3.010%, 8/1/34	218,327

# 200G=i4sBh07!\$Gsd

<b>PIONEER INVES</b>	TMENTS Donnelley Financial VDI-W10-PF-0638 LSW PRABGOTV 01-Oct-2024 18:56 EST	844673 FIN4 1
<b>ANNUAL REPOR</b>	T (FUNDS	<sup>img17be191a1</sup> HTE BIU 0
		Page 8 of 26
499,284	Federal National Mortgage Association, 3.190%, 6/1/29	474,610
	TOTAL U.S. GOVERNMENT AND AGENCY OBLIGATIONS	\$ 6,664,332
	(Cost \$6,868,243)	
	TOTAL INVESTMENTS IN UNAFFILIATED ISSUERS — 99.1% (Cost \$20,829,427)	\$20,813,538
	OTHER ASSETS AND LIABILITIES — 0.9%	\$ 191,098
	NET ASSETS — 100.0%	\$21,004,636

bps	Basis Points.
CMT	Constant Maturity Treasury Index.
LIBOR	London Interbank Offered Rate.
PRIME	U.S. Federal Funds Rate.
REIT	Real Estate Investment Trust.
SOFR	Secured Overnight Financing Rate.

#### The accompanying notes are an integral part of these financial statements.

10	Amundi Climate Transition Core Bond Fund   Annual R	eport 7/31/24				
Table of Contents						
SOFR30A	Secured Overnight Financing Rate 30 Day Average	e.				
(144A)	The resale of such security is exempt from registra normally to qualified institutional buyers. At July 31					
(a)	Floating rate note. Coupon rate, reference index a	nd spread shown at July 31, 2024.				
(b)	All or a portion of this senior loan position has not s settled portion.	All or a portion of this senior loan position has not settled. Rates do not take effect until settlement date. Rates shown, if any, are for the settled portion.				
(c)	The interest rate is subject to change periodically.	The interest rate and/or reference index ar	nd spread shown at July 3	1, 2024.		
(d)	Debt obligation initially issued at one coupon which converts to a higher coupon at a specific date. The rate shown is the rate at July 31, 2024.					
(e)	Securities purchased on a when-issued basis. Rate	es do not take effect until settlement date.				
*	Senior secured floating rate loan interests in which reference to a base lending rate plus a premium. T European banks, such as LIBOR or SOFR, (ii) the certificate of deposit or (iv) other base lending rate 2024.	hese base lending rates are generally (i) the prime rate offered by one or more major U	he lending rate offered by Inited States banks, (iii) th	one or more major e rate of a		
Ť	Amount rounds to less than 0.1%.					
#	Securities are restricted as to resale.					
Restricted Se	ecurities	Acquisition date	Cost	Value		
Gateway Re		7/14/2023	\$250,000	\$246,225		
Merna Re II		5/8/2024	250,000	248,125		
Sanders Re II	1	10/2/2023	240,798	241,400		
Total Restrict	ted Securities			\$735,750		
% of Net asse	ets			3.5%		

```
% of Net assets
```

### **FUTURES CONTRACTS**

### FIXED INCOME INDEX FUTURES CONTRACTS

Number of Contracts	Expiration Notional	Notional	Market	Unrealized	
Long	Description	Date	Amount	Value	Appreciation
2	U.S. 2 Year Note (CBT)	9/30/24	\$ 408,661	\$ 410,734	\$ 2,073
45	U.S. 5 Year Note (CBT)	9/30/24	4,776,577	4,855,078	78,501
11	U.S. Ultra Bond (CBT)	9/19/24	1,362,999	1,407,656	44,657
			\$6.548.237	\$6.673.468	\$125.231

The accompanying notes are an integral part of these financial statements.

Amundi Climate Transition Core Bond Fu	Ind Annual Report 7/31/24	11

Table of Contents

Schedule of Investments | 7/31/24 (continued)

Number of Contracts Short	Description	Expiration Date	Notional Amount	Market Value	Unrealized (Depreciation)
1	U.S. 10 Year Ultra Bond (CBT)	9/19/24	\$ (114,466)	\$ (115,578)	\$ (1,112)

PIONEER INVESTMENTS	Donnelley Financial	VDI-W10-PF-0638 LSW PRABGOTV	01-Oct-2024 18:56 EST	844673 FIN4	<b>1</b> 1*
<b>ANNUAL REPORT (FUNDS</b>		ICB		<sup>img17be191a1</sup> HTE B	U 0C
				Page	9 of 26
TOTAL FUTURES CONTRACTS		\$6,433,	771 \$6,557,890	\$124,119	

#### CBT Chicago Board of Trade.

Purchases and sales of securities (excluding short-term investments and all derivative contracts except for options purchased.) for the year ended July 31, 2024 were as follows:

	Purchases	Sales
Long-Term U.S. Government Securities	\$ 209,792	\$ 763,945
Other Long-Term Securities	\$6,832,072	\$5,160,786

At July 31, 2024, the net unrealized depreciation on investments based on cost for federal tax purposes of \$20,830,029 was as follows: Aggregate gross unrealized appreciation for all investments in which there is an excess of value over tax cost \$ 139,544 Aggregate gross unrealized depreciation for all investments in which there is an excess of tax (156,035) cost over value \$ (16,491) Net unrealized depreciation

#### The accompanying notes are an integral part of these financial statements.

#### 12 Amundi Climate Transition Core Bond Fund | Annual Report | 7/31/24

Table of Contents

1

3

Various inputs are used in determining the value of the Fund's investments. These inputs are summarized in the three broad levels below. Level - unadjusted quoted prices in active markets for identical securities.

Level - other significant observable inputs (including quoted prices for similar securities, interest rates, prepayment speeds, credit 2 risks, etc.). See Notes to Financial Statements - Note 1A. Level - significant unobservable inputs (including the Adviser's own assumptions in determining fair value of investments). See Notes to Financial Statements - Note 1A.

The following is a summary of the inputs used as of July 31, 2024 in valuing the Fund's investments:

	Level 1	Level 2	Level 3	Total
Senior Secured Floating Rate Loan Interests	\$ —	\$ 25,103	\$—	\$ 25,103
Asset Backed Securities	_	1,351,306	—	1,351,306
Collateralized Mortgage Obligations	—	445,620	—	445,620
Commercial Mortgage-Backed Securities	_	1,323,277	—	1,323,277
Corporate Bonds	_	9,449,671	—	9,449,671
Insurance-Linked Securities				
Event Linked Bonds	—	735,750	—	735,750
Foreign Government Bond	—	818,479	—	818,479
U.S. Government and Agency Obligations	—	6,664,332	—	6,664,332
Total Investments in Securities	\$ —	\$20,813,538	\$—	\$20,813,538
Other Financial Instruments				
Net unrealized appreciation on futures contracts	\$124,119	\$ —	\$—	\$ 124,119
Total Other Financial Instruments	\$124,119	\$ —	\$—	\$ 124,119

During the year ended July 31, 2024, there were no transfers in or out of Level 3.

				200G=i4s8h	07!\$Gsd	
PIONEER INVESTMENTS	Donnelley Financial	VDI-W10-PF-0638 2024.8.103 LSWPRABG0TV	01-Oct-2024 18:56 EST		844673 FIN4 1	1*
<b>ANNUAL REPORT (FUNDS</b>		ICB		img17be191a1	hte biu	00
					Page 10	of 26

The accompanying notes are an integral part of these financial statements.

Amundi Climate Transition Core Bond Fund | Annual Report | 7/31/24 13

Table of Contents

## Statement of Assets and Liabilities | 7/31/24

ASSETS:	
Investments in unaffiliated issuers, at value (cost \$20,829,427)	\$20,813,538
Futures collateral	252,089
Due from broker for futures	25,625
Variation margin for futures contracts	14,375
Receivables —	
Interest	152,103
Due from the Adviser	2,276
Other assets	15,053
Total assets	\$21,275,059
LIABILITIES:	
Overdraft due to custodian	\$ 24,499
Payables —	
Investment securities purchased	149,781
Fund shares repurchased	46
Distributions	11,944
Trustees' fees	680
Professional fees	74,513
Management fees	993
Administrative expenses	270
Distribution fees	177
Accrued expenses	7,520
Total liabilities	\$ 270,423
NET ASSETS:	
Paid-in capital	\$21,323,264
Distributable earnings	(318,628)
Net assets	\$21,004,636
NET ASSET VALUE PER SHARE:	
No par value (unlimited number of shares authorized)	
Class A (based on \$1,089,570/110,821 shares)	\$ 9.83
Class C (based on \$1,033,878/105,196 shares)	\$ 9.83
Class K (based on \$1,048,292/106,620 shares)	\$ 9.83
Class Y (based on \$17,832,896/1,813,756 shares)	\$ 9.83
MAXIMUM OFFERING PRICE PER SHARE:	
Class A (based on \$9.83 net asset value per share/100%-4.50% maximum sales charge)	\$ 10.29

The accompanying notes are an integral part of these financial statements.

14 Amundi Climate Transition Core Bond Fund | Annual Report | 7/31/24

Table of Contents

	200G=i4s8h07!\$C	isd
PIONEER INVESTMENTS Donnelley Financial VDI-W10-PF-0638 LSW PRABGOTV 01-Oct-2024		44673 FIN4 1 1 <sup>4</sup>
ANNUAL REPORT (FUNDS	img17be191a1	HTE BIU OC
		Page 11 of 2
	<b>*</b> 4 000 450	
Interest from unaffiliated issuers	\$1,099,150	
Total Investment Income		\$1,099,150
EXPENSES:		
Management fees	\$ 69,939	
Administrative expenses	15,289	
Transfer agent fees		
Class A	19	
Class C	7	
Class K	6	
Class Y	17	
Distribution fees		
Class A	2,535	
Class C	9,892	
Shareholder communications expense	109	
Custodian fees	189	
Registration fees	89,606	
Professional fees	82,196	
Printing expense	17,386	
Officers' and Trustees' fees	8,215	
Insurance expense	332	
Miscellaneous	15,483	
Total expenses		\$ 311,220
Less fees waived and expenses reimbursed by the Adviser		(207,923)
Net expenses		\$ 103,297
Net investment income		\$ 995,853
REALIZED AND UNREALIZED GAIN (LOSS) ON INVESTMENTS:		
Net realized gain (loss) on:		
Investments in unaffiliated issuers	\$ (308,991)	
Futures contracts	(70,918)	\$ (379,909)
Change in net unrealized appreciation (depreciation) on:		
Investments in unaffiliated issuers	\$ 395,717	
Futures contracts	186,833	\$ 582,550
Net realized and unrealized gain (loss) on investments		\$ 202,641
Net increase in net assets resulting from operations		\$1,198,494

The accompanying notes are an integral part of these financial statements.

Amundi Climate Transition Core Bond Fund   Ann	nual Report   7/31/24 15
--	--------------------------

Table of Contents

## **Statements of Changes in Net Assets**

	Year Ended to 7/31/24	Period From 12/15/22* to 7/31/23
FROM OPERATIONS:		
Net investment income (loss)	\$ 995,853	\$ 565,610
Net realized gain (loss) on investments	(379,909)	(133,890)
Change in net unrealized appreciation (depreciation) on investments	582,550	(474,320)
Net increase in net assets resulting from operations	\$ 1,198,494	\$ (42,600)
DISTRIBUTIONS TO SHAREHOLDERS:		
Class A (\$0.47 and \$0.21 per share, respectively)	\$ (49,869)	\$ (22,065)
Class C (\$0.40 and \$0.17 per share, respectively)	(41,254)	(17,208)
Class K (\$0.50 and \$0.23 per share, respectively)	(51,627)	(23,093)
Class Y (\$0.50 and \$0.23 per share, respectively)	(878,063)	(392,579)
Total distributions to shareholders	\$(1,020,813)	\$ (454,945)
FROM FUND SHARE TRANSACTIONS:		
Net proceeds from sales of shares	\$ 54,581	\$20,075,696

# 200G=i4sBh07!\$Gsd

PIONEER INVESTMENTS	Donnelley Financial	VDI-W10-PF-0638 2024.8.103 LSWPRABG0TV	01-Oct-2024 18:56 EST	844673 FIN4 1 1
ANNUAL REPORT (FUNDS		ICB	in	<sup>ng17be191a1</sup> HTE BIU O
				Page 12 of 2
Reinvestment of distributions			882,321	386,710
Cost of shares repurchased		(392)	(74,416)	
Net increase in net assets result	ing from Fund share tra	ansactions	\$ 936,510	\$20,387,990
Net increase in net assets			\$ 1,114,191	\$19,890,445
NET ASSETS:				
Beginning of period			\$19,890,445	\$ —
End of period			\$21,004,636	\$19,890,445
* The Fund commenced operation	s on December 15, 20	22		

The Fund commenced operations on December 15, 2022.

The accompanying notes are an integral part of these financial statements.

16 Amundi Climate Transition Core Bond Fund	Annual Report   7/31/24
---	-------------------------

Table of Contents

	Year Ended to 7/31/24 Shares	Year Ended to 7/31/24 Amount	Period From 12/15/22* to 7/31/23 Shares	Period From 12/15/22* to 7/31/23 Amount
Class A				
Shares sold	4,472	\$ 42,581	107,585	\$ 1,075,696
Reinvestment of distributions	4,488	43,236	1,901	18,753
Less shares repurchased	_	_	(7,625)	(74,416)
Net increase	8,960	\$ 85,817	101,861	\$ 1,020,033
Class C				
Shares sold	_	\$ —	100,000	\$ 1,000,000
Reinvestment of distributions	3,713	35,781	1,483	14,627
Less shares repurchased	—	—	—	-
Net increase	3,713	\$ 35,781	101,483	\$ 1,014,627
Class K				
Shares sold	—	\$ —	100,000	\$ 1,000,000
Reinvestment of distributions	4,631	44,606	1,989	19,630
Less shares repurchased	—	—	_	_
Net increase	4,631	\$ 44,606	101,989	\$ 1,019,630
Class Y				
Shares sold	1,211	\$ 12,000	1,700,000	\$17,000,000
Reinvestment of distributions	78,767	758,698	33,818	333,700
Less shares repurchased	(40)	(392)	—	-
Net increase	79,938	\$770,306	1,733,818	\$17,333,700

The Fund commenced operations on December 15, 2022.

				200G=i4s8h	07!\$Gsd	
PIONEER INVESTMENTS	Donnelley Financial	VDI-W10-PF-0638 2024.8.103 LSW PRABGOTV	01-Oct-2024 18:56 EST		844673 FIN4 1	1*
<b>ANNUAL REPORT (FUNDS</b>		ICB		img17be191a1	hte biu	0C
					Page 13	of 26

Amundi Climate Transition Core Bond Fund | Annual Report | 7/31/24

17

Table of Contents

## **Financial Highlights**

	Year Ended 7/31/24	12/15/22* to 7/31/23
Class A		
Net asset value, beginning of period	\$ 9.75	\$10.00
Increase (decrease) from investment operations:		
Net investment income (loss) (a)	\$ 0.46	\$ 0.27
Net realized and unrealized gain (loss) on investments	0.09	(0.31)
Net increase (decrease) from investment operations	\$ 0.55	\$ (0.04)
Distributions to shareholders:		
Net investment income	\$(0.47)	\$(0.21)
Total distributions	\$(0.47)	\$(0.21)
Net increase (decrease) in net asset value	\$ 0.08	\$ (0.25)
Net asset value, end of period	\$ 9.83	\$ 9.75
Total return (b)	5.87%	(0.36)%(c)
Ratio of net expenses to average net assets	0.71%	0.46%(d)
Ratio of net investment income (loss) to average net assets	4.79%	4.36%(d)
Portfolio turnover rate	31%	34%(c)
Net assets, end of period (in thousands)	\$1,090	\$ 994
Ratios with no waiver of fees and assumption of expenses by the Adviser and no reduction for fees paid indirectl	y:	
Total expenses to average net assets	1.75%	2.56%(d)
Net investment income (loss) to average net assets	3.75%	2.26%(d)

\* Class A commenced operations on December 15, 2022.

(a) The per-share data presented above is based on the average shares outstanding for the period presented.

(b) Assumes initial investment at net asset value at the beginning of the period, reinvestment of all distributions, the complete redemption of the investment at net asset value at the end of the period and no sales charges. Total return would be reduced if sales charges were taken into account.

(c) Not annualized.(d) Annualized.

The accompanying notes are an integral part of these financial statements.

#### 18 Amundi Climate Transition Core Bond Fund | Annual Report | 7/31/24

Table of Contents

	Year		
	Ended	12/15/22* to	
	7/31/24	7/31/23	
Class C			
Net asset value, beginning of period	\$ 9.75	\$10.00	
Increase (decrease) from investment operations:			
Net investment income (loss) (a)	\$ 0.39	\$ 0.22	
Net realized and unrealized gain (loss) on investments	0.09	(0.30)	
Net increase (decrease) from investment operations	\$ 0.48	\$ (0.08)	
Distributions to shareholders:			
Net investment income	\$ (0.40)	\$(0.17)	
Total distributions	\$ (0.40)	\$ (0.17)	
Net increase (decrease) in net asset value	\$ 0.08	\$ (0.25)	

PIONEER INVESTMENTS	Donnelley Financial	VDI-W10-PF-0638 LSW PRABG0TV 2024.8.103	01-Oct-2024 18:56 EST		844673	FIN4 1	1*
ANNUAL REPORT (FUNDS		ICB		img17be19	1a1	hte biu	00
						Page 14	of 2
Net asset value, end of period				\$ 9.83	\$ 9.75		
Total return (b)				5.09%	(0.80)%(	c)	
Ratio of net expenses to average n	iet assets			1.46%	1.21%(d	)	
Ratio of net investment income (los	ss) to average net asse	ets		4.04%	3.61%(d	)	
Portfolio turnover rate				31%	34%(c	)	
Net assets, end of period (in thousa	ands)			\$1,034	\$ 990		
Ratios with no waiver of fees and a	assumption of expenses	s by the Adviser and no reduction	on for fees paid indirectly:				
Total expenses to average net as	ssets			2.50%	3.31%(d	)	
Net investment income (loss) to	average net assets			3.00%	1.51%(d	)	

\* Class C commenced operations on December 15, 2022.

(a) The per-share data presented above is based on the average shares outstanding for the period presented.

(b) Assumes initial investment at net asset value at the beginning of the period, reinvestment of all distributions, the complete redemption of the investment at net asset value at the end of the period and no sales charges. Total return would be reduced if sales charges were taken into account.

(c) Not annualized.

(d) Annualized.

The accompanying notes are an integral part of these financial statements.

Amundi Climate Transition Core Bond Fund | Annual Report | 7/31/24

Table of Contents

### Financial Highlights (continued)

	Year Ended 7/31/24	12/15/22* to 7/31/23
Class K		
Net asset value, beginning of period	\$ 9.75	\$10.00
Increase (decrease) from investment operations:		
Net investment income (loss) (a)	\$ 0.48	\$ 0.28
Net realized and unrealized gain (loss) on investments	0.10	(0.30)
Net increase (decrease) from investment operations	\$ 0.58	\$ (0.02)
Distributions to shareholders:		
Net investment income	\$(0.50)	\$(0.23)
Total distributions	\$ (0.50)	\$ (0.23)
Net increase (decrease) in net asset value	\$ 0.08	\$ (0.25)
Net asset value, end of period	\$ 9.83	\$ 9.75
Total return (b)	6.14%	(0.21)%(c)
Ratio of net expenses to average net assets	0.45%	0.21%(d)
Ratio of net investment income (loss) to average net assets	5.05%	4.61%(d)
Portfolio turnover rate	31%	34%(c)
Net assets, end of period (in thousands)	\$1,048	\$ 995
Ratios with no waiver of fees and assumption of expenses by the Adviser and no reduction for fees paid indirec	tly:	
Total expenses to average net assets	1.50%	2.31%(d)
Net investment income (loss) to average net assets	4.00%	2.51%(d)

19

\* Class K commenced operations on December 15, 2022.

(a) The per-share data presented above is based on the average shares outstanding for the period presented.

(b) Assumes initial investment at net asset value at the beginning of the period, reinvestment of all distributions and the complete redemption of the investment at net asset value at the end of the period.

(c) Not annualized.

(d) Annualized.

# 2006=i4s8h07!\$Gsd

PIONEER INVESTMENTS	Donnelley Financial	VDI-W10-PF-0638 2024.8.103 LSWPRABGOTV	01-Oct-2024 18:56 EST		844673 FIN4 1	1*
<b>ANNUAL REPORT (FUNDS</b>		ICB		img17be191a1	hte biu	0C
					Page 15 (	of 26

The accompanying notes are an integral part of these financial statements.

20 Amundi Climate Transition Core Bond Fund | Annual Report | 7/31/24

Table of Contents

	Year Ended 7/31/24	12/15/22* to 7/31/23
Class Y		
Net asset value, beginning of period	\$ 9.75	\$ 10.00
Increase (decrease) from investment operations:		
Net investment income (loss) (a)	\$ 0.48	\$ 0.28
Net realized and unrealized gain (loss) on investments	0.10	(0.30)
Net increase (decrease) from investment operations	\$ 0.58	\$ (0.02)
Distributions to shareholders:		
Net investment income	\$ (0.50)	\$ (0.23)
Total distributions	\$ (0.50)	\$ (0.23)
Net increase (decrease) in net asset value	\$ 0.08	\$ (0.25)
Net asset value, end of period	\$ 9.83	\$ 9.75
Total return (b)	6.14%	(0.21)%(c)
Ratio of net expenses to average net assets	0.45%	0.21%(d)
Ratio of net investment income (loss) to average net assets	5.05%	4.61%(d)
Portfolio turnover rate	31%	34%(c)
Net assets, end of period (in thousands)	\$17,833	\$16,912
Ratios with no waiver of fees and assumption of expenses by the Adviser and no reduction for fees paid indirectly:		
Total expenses to average net assets	1.49%	2.31%(d)
Net investment income (loss) to average net assets	4.01%	2.51%(d)

Class Y commenced operations on December 15, 2022.

(a) The per-share data presented above is based on the average shares outstanding for the period presented.

(b) Assumes initial investment at net asset value at the beginning of the period, reinvestment of all distributions and the complete redemption of the investment at net asset value at the end of the period.

(c) Not annualized.

(d) Annualized.

The accompanying notes are an integral part of these financial statements.

				200G=i4s8h	07!\$Gsd	
PIONEER INVESTMENTS	Donnelley Financial	VDI-W10-PF-0638 2024.8.103 LSWPRABGOTV	01-Oct-2024 18:56 EST		844673 FIN4 1	1*
<b>ANNUAL REPORT (FUNDS</b>		ICB		img17be191a1	hte biu	0C
					Page 16	of 26

Amundi Climate Transition Core Bond Fund | Annual Report | 7/31/24 21

Table of Contents

# Notes to Financial Statements | 7/31/24

# 1. Organization and Significant Accounting Policies

Amundi Climate Transition Core Bond Fund (the "Fund") is one of four portfolios comprising Pioneer Series Trust IV (the "Trust"), a Delaware statutory trust. The Fund is registered under the Investment Company Act of 1940, as amended (the "1940 Act") as a diversified, open-end management investment company. The Fund's investment objective is to seek a combination of income and capital appreciation.

The Fund offers four classes of shares designated as Class A, Class C, Class K and Class Y shares. Class A, Class C, Class K and Class Y commenced operations on December 15, 2022. Each class of shares represents an interest in the same portfolio of investments of the Fund and has identical rights (based on relative net asset values) to assets and liquidation proceeds. Share classes can bear different rates of class-specific fees and expenses, such as transfer agent and distribution fees. Differences in class-specific fees and expenses will result in differences in net investment income and, therefore, the payment of different dividends from net investment income earned by each class. The Amended and Restated Declaration of Trust of the Trust gives the Board of Trustees the flexibility to specify either per-share voting or dollar-weighted voting when submitting matters for shareholder approval. Under per-share voting, each share of a class of the Fund is entitled to one vote. Under dollar-weighted voting, a shareholder's voting power is determined not by the number of shares owned, but by the dollar value of the shares on the record date. Each share class has exclusive voting rights with respect to matters affecting only that class, including with respect to the distribution plan for that class. There is no distribution plan for Class K or Class Y shares.

Amundi Asset Management US, Inc., an indirect, wholly owned subsidiary of Amundi and Amundi's wholly owned subsidiary, Amundi USA, Inc., serves as the Fund's investment adviser (the "Adviser"). Amundi Distributor US, Inc., an affiliate of the Adviser, serves as the Fund's distributor (the "Distributor").

The Fund is required to comply with Rule 18f-4 under the 1940 Act, which governs the use of derivatives by registered investment companies. Rule 18f-4 permits funds to enter into derivatives transactions (as defined in Rule 18f-4) and certain other transactions notwithstanding the restrictions on the issuance of "senior securities" under Section 18 of the 1940 Act. Rule 18f-4 requires a fund to establish and maintain a comprehensive derivatives risk management program, appoint a derivatives risk manager and comply with a relative or absolute limit on fund leverage

#### 22 Amundi Climate Transition Core Bond Fund | Annual Report | 7/31/24

#### Table of Contents

risk calculated based on value-at-risk ("VaR"), unless the fund uses derivatives in only a limited manner (a "limited derivatives user"). The Fund is currently a limited derivatives user for purposes of Rule 18f-4.

The Fund is an investment company and follows investment company accounting and reporting guidance under U.S. Generally Accepted Accounting Principles ("U.S. GAAP"). U.S. GAAP requires the management of the Fund to make estimates and assumptions that affect the reported amounts of assets and liabilities, the disclosure of contingent assets and liabilities at the date of the financial statements, and the reported amounts of income, expenses and gain or loss on investments during the reporting period. Actual results could differ from those estimates.

The following is a summary of significant accounting policies followed by the Fund in the preparation of its financial statements:

#### A. Security Valuation

The net asset value of the Fund is computed once daily, on each day the New York Stock Exchange ("NYSE") is open, as of the close of regular trading on the NYSE.

Fixed income securities are valued by using prices supplied by independent pricing services, which consider such factors as market prices, market events, quotations from one or more brokers, Treasury spreads, yields, maturities and ratings, or may use a pricing matrix or other fair value methods or techniques to provide an estimated value of the security or instrument. A pricing matrix is a means of valuing a debt security on the basis of current market prices for other debt securities, historical trading patterns in the market for fixed income securities and/or other factors. Non-U.S. debt securities that are listed on an exchange will be valued at the bid price obtained from an independent third party pricing service. When independent third party pricing services are unable to supply prices, or when prices or market quotations are considered to be unreliable, the value of that security may be determined using quotations from one or more broker-dealers.

Loan interests are valued at the mean between the last available bid and asked prices from one or more brokers or dealers as obtained from Loan Pricing Corporation, an independent third party pricing service. If price information is not available from Loan Pricing Corporation, or if the price information is deemed to be unreliable, price information will be obtained from an alternative loan interest pricing service. If no reliable price quotes are available from either the primary or alternative pricing service, broker quotes will be solicited.

				200G=i4s8h0	)7!\$Gsd	
PIONEER INVESTMENTS	Donnelley Financial	VDI-W10-PF-0638 LSW PRABGOTV	01-Oct-2024 18:56 EST		844673 FIN4 1	1*
<b>ANNUAL REPORT (FUNDS</b>		ICB		img17be191a1	hte biu	0C
					Page 17	of 26

Event-linked bonds are valued at the bid price obtained from an independent third party pricing service. Other insurance-linked securities (including reinsurance sidecars, collateralized reinsurance and industry loss warranties) may be valued at the bid price obtained from an independent pricing service, or through a third party using a pricing matrix, insurance valuation models, or other fair value methods or techniques to provide an estimated value of the instrument.

Equity securities that have traded on an exchange are valued by using the last sale price on the principal exchange where they are traded. Equity securities that have not traded on the date of valuation, or securities for which sale prices are not available, generally are valued using the mean between the last bid and asked prices or, if both last bid and asked prices are not available, at the last quoted bid price. Last sale and bid and asked prices are provided by independent third party pricing services. In the case of equity securities not traded on an exchange, prices are typically determined by independent third party pricing services using a variety of techniques and methods.

The value of foreign securities is translated into U.S. dollars based on foreign currency exchange rate quotations supplied by a third party pricing source. Trading in non-U.S. equity securities is substantially completed each day at various times prior to the close of the NYSE. The values of such securities used in computing the net asset value of the Fund's shares are determined as of such times. The Adviser may use a fair value model developed by an independent pricing service to value non-U.S. equity securities.

Futures contracts are generally valued at the closing settlement price established by the exchange on which they are traded.

Securities or loan interests for which independent pricing services or broker-dealers are unable to supply prices or for which market prices and/or quotations are not readily available or are considered to be unreliable are valued by a fair valuation team comprised of certain personnel of the Adviser. The Adviser is designated as the valuation designee for the Fund pursuant to Rule 2a-5 under the 1940 Act. The Adviser's fair valuation team is responsible for monitoring developments that may impact fair valued securities.

Inputs used when applying fair value methods to value a security may include credit ratings, the financial condition of the company, current market conditions and comparable securities. The Adviser may use fair value methods if it is determined that a significant event has occurred after the close of the exchange or market on which the security trades and prior to the determination of the Fund's net asset value. Examples

#### 24 Amundi Climate Transition Core Bond Fund | Annual Report | 7/31/24

#### Table of Contents

of a significant event might include political or economic news, corporate restructurings, natural disasters, terrorist activity or trading halts. Thus, the valuation of the Fund's securities may differ significantly from exchange prices, and such differences could be material.

#### B. Investment Income and Transactions

Dividend income is recorded on the ex-dividend date, except that certain dividends from foreign securities where the ex-dividend date may have passed are recorded as soon as the Fund becomes aware of the ex-dividend data in the exercise of reasonable diligence.

Interest income, including interest on income-bearing cash accounts, is recorded on the accrual basis. Dividend and interest income are reported net of unrecoverable foreign taxes withheld at the applicable country rates and net of income accrued on defaulted securities.

Interest and dividend income payable by delivery of additional shares is reclassified as PIK (payment-in-kind) income upon receipt and is included in interest and dividend income, respectively.

Principal amounts of mortgage-backed securities are adjusted for monthly paydowns. Premiums and discounts related to certain mortgage-backed securities are amortized or accreted in proportion to the monthly paydowns. All discounts/premiums on purchase prices of debt securities are accreted/amortized for financial reporting purposes over the life of the respective securities, and such accretion/amortization is included in interest income.

Security transactions are recorded as of trade date. Gains and losses on sales of investments are calculated on the identified cost method for both financial reporting and federal income tax purposes.

#### C. Foreign Currency Translation

The books and records of the Fund are maintained in U.S. dollars. Amounts denominated in foreign currencies are translated into U.S. dollars using current exchange rates.

Net realized gains and losses on foreign currency transactions, if any, represent, among other things, the net realized gains and losses on foreign currency exchange contracts, disposition of foreign currencies and the difference between the amount of income accrued and the U.S. dollars actually received. Further, the effects of changes in foreign currency exchange rates on investments are not segregated on the Statement of Operations from the effects of changes in the market prices

of those securities, but are included with the net realized and unrealized gain or loss on investments.

				200G=i4s8h	07!\$Gsd	
PIONEER INVESTMENTS	Donnelley Financial	VDI-W10-PF-0638 LSW PRABGOTV	01-Oct-2024 18:56 EST		844673 FIN4 1	1*
<b>ANNUAL REPORT (FUNDS</b>		ICB		img17be191a1	hte biu	0C
					Page 18	of 26

#### D. Federal Income Taxes

It is the Fund's policy to comply with the requirements of the Internal Revenue Code applicable to regulated investment companies and to distribute all of its net taxable income and net realized capital gains, if any, to its shareholders. Therefore, no provision for federal income taxes is required. As of July 31, 2024, the Fund did not accrue any interest or penalties with respect to uncertain tax positions, which, if applicable, would be recorded as an income tax expense on the Statement of Operations. Tax returns filed within the prior three years remain subject to examination by federal and state tax authorities.

The amount and character of income and capital gain distributions to shareholders are determined in accordance with federal income tax rules, which may differ from U.S. GAAP. Distributions in excess of net investment income or net realized gains are temporary over distributions for financial statement purposes resulting from differences in the recognition or classification of income or distributions for financial statement and tax purposes. Capital accounts within the financial statements are adjusted for permanent book/tax differences to reflect tax character, but are not adjusted for temporary differences.

At July 31, 2024, the Fund was permitted to carry forward indefinitely \$266,452 of short-term losses and \$53,664 of long-term losses.

The tax character of distributions paid during the year ended July 31, 2024 and July 31, 2023, was as follows:

	2024	2023
Distributions paid from:		
Ordinary income	\$1,020,813	\$454,945
Total	\$1,020,813	\$454,945
		2024
Distributable earnings/(losses):		
Undistributed ordinary income		\$ 29,924
Capital loss carryforward		(320,116)
Other book/tax temporary differences		(11,944)
Net unrealized depreciation		(16,492)
Total		\$(318,628)

The difference between book-basis and tax-basis net unrealized depreciation is attributable to the mark to market of futures contracts and adjustments related to insurance-linked securities.

#### 26 Amundi Climate Transition Core Bond Fund | Annual Report | 7/31/24

#### Table of Contents

#### E. Fund Shares

The Fund records sales and repurchases of its shares as of trade date. The Distributor did not earn underwriting commissions on the sale of Class A shares during the year ended July 31, 2024.

### F. Class Allocations

Income, common expenses and realized and unrealized gains and losses are calculated at the Fund level and allocated daily to each class of shares based on its respective percentage of adjusted net assets at the beginning of the day.

Distribution fees are calculated based on the average daily net asset value attributable to Class A and Class C shares of the Fund, respectively (see Note 5). Class K and Class Y shares do not pay distribution fees. All expenses and fees paid to the Fund's transfer agent for its services are allocated among the classes of shares based on the number of accounts in each class and the ratable allocation of related out-of-pocket expenses (see Note 4).

The Fund declares as daily dividends substantially all of its net investment income. All dividends are paid on a monthly basis. Short-term capital gain distributions, if any, may be declared with the daily dividends.

Distributions to shareholders are recorded as of the ex-dividend date. Distributions paid by the Fund with respect to each class of shares are calculated in the same manner and at the same time, except that net investment income dividends to Class A, Class C, Class K and Class Y shares can reflect different transfer agent and distribution expense rates.

### G. Risks

The value of securities held by the Fund may go up or down, sometimes rapidly or unpredictably, due to general market conditions, such as real or perceived adverse economic, political or regulatory conditions, recessions, the spread of infectious illness or other public health issues, inflation, changes in interest rates, armed conflict such as between Russia and Ukraine or in the Middle East, sanctions against Russia, other nations or individuals or companies and possible countermeasures, lack of liquidity in the bond markets or adverse investor sentiment. In the past several years, financial markets have experienced increased volatility, depressed valuations, decreased liquidity and heightened uncertainty. These conditions may continue, recur, worsen or spread. Inflation and interest rates have increased and may rise further. These

				200G=i4s8h(	07!\$Gsd	
PIONEER INVESTMENTS	Donnelley Financial	VDI-W10-PF-0638 2024.8.103 LSW PRABGOTV	01-Oct-2024 18:56 EST		844673 FIN4 1	1*
<b>ANNUAL REPORT (FUNDS</b>		ICB		img17be191a1	hte biu	0C
					Page 19	of 26

circumstances could adversely affect the value and liquidity of the Fund's investments and negatively impact the Fund's performance.

The long-term impact of the COVID-19 pandemic and its subsequent variants on economies, markets, industries and individual issuers, are not known. Some sectors of the economy and individual issuers have experienced or may experience particularly large losses. Periods of extreme volatility in the financial markets, reduced liquidity of many instruments, increased government debt, inflation, and disruptions to supply chains, consumer demand and employee availability, may continue for some time. Following Russia's invasion of Ukraine, Russian securities lost all, or nearly all, their market value. Other securities or markets could be similarly affected by past or future political, geopolitical or other events or conditions.

Governments and central banks, including the U.S. Federal Reserve, have taken extraordinary and unprecedented actions to support local and global economies and the financial markets. These actions have resulted in significant expansion of public debt, including in the U.S. The consequences of high public debt, including its future impact on the economy and securities markets, may not be known for some time.

The U.S. and other countries are periodically involved in disputes over trade and other matters, which may result in tariffs, investment restrictions and adverse impacts on affected companies and securities. For example, the U.S. has imposed tariffs and other trade barriers on Chinese exports, has restricted sales of certain categories of goods to China, and has established barriers to investments in China. Trade disputes may adversely affect the economies of the U.S. and its trading partners, as well as companies directly or indirectly affected and financial markets generally. If the political climate between the U.S. and China does not improve or continues to deteriorate, if China were to attempt unification of Taiwan by force, or if other geopolitical conflicts develop or get worse, economies, markets and individual securities may be severely affected both regionally and globally, and the value of the Fund's assets may go down.

At times, the Fund's investments may represent industries or industry sectors that are interrelated or have common risks, making the Fund more susceptible to any economic, political, or regulatory developments or other risks affecting those industries and sectors.

The market prices of the Fund's fixed income securities may fluctuate significantly when interest rates change. The value of your investment will generally go down when interest rates rise. A rise in rates tends to have a greater impact on the prices of longer term or duration securities.

28

Amundi Climate Transition Core Bond Fund | Annual Report | 7/31/24

### Table of Contents

For example, if interest rates increase by 1%, the value of a Fund's portfolio with a portfolio duration of ten years would be expected to decrease by 10%, all other things being equal. In recent years interest rates and credit spreads in the U.S. have been at historic lows. The U.S. Federal Reserve has raised certain interest rates, and interest rates may continue to go up. A general rise in interest rates could adversely affect the price and liquidity of fixed income securities. The maturity of a security may be significantly longer than its effective duration. A security's maturity and other features may be more relevant than its effective duration in determining the security's sensitivity to other factors affecting the issuer or markets generally, such as changes in credit guality or in the yield premium that the market may establish for certain types of securities (sometimes called "credit spread"). In general, the longer its maturity the more a security may be susceptible to these factors. When the credit spread for a fixed income security goes up, or "widens", the value of the security will generally go down.

If an issuer or guarantor of a security held by the Fund or a counterparty to a financial contract with the Fund defaults on its obligation to pay principal and/or interest, has its credit rating downgraded or is perceived to be less creditworthy, or the credit quality or value of any underlying assets declines, the value of your investment will typically decline. Changes in actual or perceived creditworthiness may occur quickly. The Fund could be delayed or hindered in its enforcement of rights against an issuer, guarantor or counterparty.

Russia launched a large-scale invasion of Ukraine on February 24, 2022. In response to the military action by Russia, various countries, including the U.S., the United Kingdom, and European Union issued broad-ranging economic sanctions against Russia and Belarus and certain companies and individuals. Since then, Russian securities lost all, or nearly all, their market value, and many other issuers, securities and markets have been adversely affected. The United States and other countries may impose sanctions on other countries, companies and individuals in light of Russia's military invasion. The extent and duration of the military action or future escalation of such hostilities, the extent and impact of existing and future sanctions, market disruptions and volatility, and the result of any diplomatic negotiations cannot be predicted. These and any related events could have a significant impact on the value and liquidity of certain Fund investments, on Fund performance and the value of an investment in the Fund, particularly with respect to securities and commodities, such as oil, natural gas and food commodities, as well as other sectors with exposure to Russian issuers or issuers in other

				200G=i4s8h	D7!\$Gsd	
PIONEER INVESTMENTS	Donnelley Financial	VDI-W10-PF-0638 2024.8.103 LSW PRABGOTV	01-Oct-2024 18:56 EST		844673 FIN4 1	1*
<b>ANNUAL REPORT (FUNDS</b>		ICB		img17be191a1	hte biu	0C
					Page 20	of 26

countries affected by the invasion, and are likely to have collateral impacts on market sectors globally.

Under normal circumstances, the Fund invests at least 80% of its net assets in fixed income investments that meet Amundi US's climate transition criteria (the "Climate Transition Criteria"). Amundi US's consideration of the Climate Transition Criteria in making investment decisions will result in the exclusion of investments the issuers of which do not meet the Climate Transition Criteria. To the extent other ESG information is considered in making investment decisions, such other ESG information also may result in the exclusion of investments. Excluding specific issuers limits the universe of investments available to the Fund as compared with other funds that do not consider the Climate Transition Criteria or ESG information, which may mean forgoing some investment opportunities available to funds that do not consider these criteria or information or having a portfolio with fewer holdings and/or less issuer diversification. Accordingly, the Fund may underperform other funds that do not utilize an investment strategy that considers the Climate Transition Criteria or ESG information and/or less issuer characteristics or whether an issuer has a viable sustainability plan) or ESG ratings information that it believes to be reliable, but such information may not be accurate or complete, or may be biased.

Amundi US's focus on the carbon and climate-related characteristics of issuers may increase the Fund's exposure to certain investments. The Fund is more susceptible to events or factors adversely affecting such investments, such as a decrease in governmental or other support for climate-related or environmental initiatives or an increase in the cost of implementing climate-related initiatives. The Fund's relative performance also may be affected, depending on whether such investments are in or out of favor with the market. Under certain market conditions, the Fund may underperform funds that invest in a broader array of investments.

The Fund invests in below-investment-grade (high-yield) debt securities and preferred stocks. Some of these high-yield securities may be convertible into equity securities of the issuer. Debt securities rated below-investment-grade are commonly referred to as "junk bonds" and are considered speculative with respect to the issuer's capacity to pay interest and repay principal. These securities involve greater risk of loss, are subject to greater price volatility, and may be less liquid and more difficult to value, especially during periods of economic uncertainty or change, than higher rated debt securities.

Amundi Climate Transition Core Bond Fund | Annual Report | 7/31/24

#### Table of Contents

30

The Fund's investments, payment obligations and financing terms may be based on floating rates, such as LIBOR (London Interbank Offered Rate) or SOFR (Secured Overnight Financing Rate). ICE Benchmark Administration, the administrator of LIBOR, has ceased publication of most LIBOR settings on a representative basis. Actions by regulators have resulted in the establishment of alternative reference rates to LIBOR in most major currencies. In the U.S., a common benchmark replacement is based on the SOFR published by the Federal Reserve Bank of New York, including certain spread adjustments and benchmark replacement conforming changes, although other benchmark replacements (without or without spread adjustments) may be used in certain transactions. The impact of the transition from LIBOR on the Fund's transactions and financial markets generally cannot yet be determined. The transition away from LIBOR may lead to increased volatility and illiquidity in markets for instruments that have relied on LIBOR and may adversely affect the Fund's performance.

With the increased use of technologies such as the Internet to conduct business, the Fund is susceptible to operational, information security and related risks. While the Fund's Adviser has established business continuity plans in the event of, and risk management systems to prevent, limit or mitigate, such cyber-attacks, there are inherent limitations in such plans and systems, including the possibility that certain risks have not been identified. Furthermore, the Fund cannot control the cybersecurity plans and systems put in place by service providers to the Fund such as the Fund's custodian and accounting agent, and the Fund's transfer agent. In addition, many beneficial owners of Fund shares hold them through accounts at broker-dealers, retirement platforms and other financial market participants over which neither the Fund nor the Adviser exercises control. Each of these may in turn rely on service providers to them, which are also subject to the risk of cyber-attacks. Cybersecurity failures or breaches at the Adviser or the Fund's service providers or intermediaries have the ability to calculate its net asset value, impediments to trading, the inability of Fund shareholders to effect share purchases, redemptions or exchanges or receive distributions, loss of or unauthorized access to private shareholder information and violations of applicable privacy and other laws, regulatory fines, penalties, reputational damage, or additional compliance costs. Such costs and losses may not be covered under any insurance. In addition, maintaining vigilance against cyber-attacks may involve substantial costs over time, and system enhancements may themselves be subject to cyber-attacks.

Amundi Climate Transition Core Bond Fund | Annual Report | 7/31/24

31

#### Table of Contents

The Fund's prospectus contains unaudited information regarding the Fund's principal risks. Please refer to that document when considering the Fund's principal risks.

#### H. Restricted Securities

Restricted Securities are subject to legal or contractual restrictions on resale. Restricted securities generally are resold in transactions exempt from registration under the Securities Act of 1933. Private placement securities are generally considered to be restricted except for those securities traded between qualified institutional investors under the provisions of Rule 144A of the Securities Act of 1933.

Disposal of restricted investments may involve negotiations and expenses, and prompt sale at an acceptable price may be difficult to achieve. Restricted investments held by the Fund at July 31, 2024 are listed in the Schedule of Investments.

				2006=14580	J/!\$6S0	
PIONEER INVESTMENTS	Donnelley Financial	VDI-W10-PF-0638 2024.8.103 LSW PRABGOTV	01-Oct-2024 18:56 EST		844673 FIN4 1	1*
<b>ANNUAL REPORT (FUNDS</b>		ICB		img17be191a1	hte biu	0C
					Page 21	of 26

#### I. Insurance-Linked Securities ("ILS")

The Fund invests in ILS. The Fund could lose a portion or all of the principal it has invested in an ILS, and the right to additional interest or dividend payments with respect to the security, upon the occurrence of one or more trigger events, as defined within the terms of an insurance-linked security. Trigger events, generally, are hurricanes, earthquakes, or other natural events of a specific size or magnitude that occur in a designated geographic region during a specified time period, and/or that involve losses or other metrics that exceed a specific amount. There is no way to accurately predict whether a trigger event will occur, and accordingly, ILS carry significant risk. The Fund is entitled to receive principal, and interest and/or dividend payments so long as no trigger event occurs of the description and magnitude specified by the instrument. In addition to the specified trigger events, ILS may expose the Fund to other risks, including but not limited to issuer (credit) default, adverse regulatory or jurisdictional interpretations and adverse tax consequences.

The Fund's investments in ILS may include event-linked bonds. ILS also may include special purpose vehicles ("SPVs") or similar instruments structured to comprise a portion of a reinsurer's catastrophe-oriented business, known as quota share instruments (sometimes referred to as reinsurance sidecars), or to provide reinsurance relating to specific risks to insurance or reinsurance companies through a collateralized instrument, known as collateralized reinsurance. Structured reinsurance investments also may include industry loss warranties ("ILWs"). A traditional ILW takes the form of a bilateral reinsurance contract, but

32 Amundi Climate Transition Core Bond Fund | Annual Report | 7/31/24

#### Table of Contents

there are also products that take the form of derivatives, collateralized structures, or exchange-traded instruments.

Where the ILS are based on the performance of underlying reinsurance contracts, the Fund has limited transparency into the individual underlying contracts, and therefore must rely upon the risk assessment and sound underwriting practices of the issuer. Accordingly, it may be more difficult for the Adviser to fully evaluate the underlying risk profile of the Fund's structured reinsurance investments, and therefore the Fund's assets are placed at greater risk of loss than if the Adviser had more complete information. Structured reinsurance instruments generally will be considered illiquid securities by the Fund. These securities may be difficult to purchase, sell or unwind. Illiquid securities also may be difficult to value. If the Fund is forced to sell an illiquid asset, the Fund may be forced to sell at a loss.

#### J. Futures Contracts

The Fund may enter into futures transactions in order to attempt to hedge against changes in interest rates, securities prices and currency exchange rates or to seek to increase total return. Futures contracts are types of derivatives.

All futures contracts entered into by the Fund are traded on a futures exchange. Upon entering into a futures contract, the Fund is required to deposit with a broker an amount of cash or securities equal to the minimum "initial margin" requirements of the associated futures exchange. The amount of cash deposited with the broker as collateral at July 31, 2024 is recorded as "Futures collateral" on the Statement of Assets and Liabilities.

Subsequent payments for futures contracts ("variation margin") are paid or received by the Fund, depending on the daily fluctuation in the value of the contracts, and are recorded by the Fund as unrealized appreciation or depreciation. Cash received from or paid to the broker related to previous margin movement is held in a segregated account at the broker and is recorded as either "Due from broker for futures" or "Due to broker for futures" on the Statement of Assets and Liabilities. When the contract is closed, the Fund realizes a gain or loss equal to the difference between the opening and closing value of the contract as well as any fluctuation in foreign currency exchange rates where applicable. Futures contracts are subject to market risk, interest rate risk and currency exchange rate risk. Changes in value of the contracts may not directly correlate to the changes in value of the underlying securities. With futures, there is reduced counterparty credit risk to the Fund since

Amundi Climate Transition Core Bond Fund | Annual Report | 7/31/24

33

# Table of Contents

futures are exchange-traded and the exchange's clearinghouse, as counterparty to all exchange-traded futures, guarantees the futures against default.

The average notional values of long position and short position futures contracts during the year ended July 31, 2024 were \$6,255,007 and \$418,789, respectively. Open futures contracts outstanding at July 31, 2024 are listed in the Schedule of Investments.

## 2. Management Agreement

The Adviser manages the Fund's portfolio. Management fees payable under the Fund's Investment Management Agreement with the Adviser are calculated daily and paid monthly at the annual rate of 0.35% of the Fund's average daily net assets up to \$1 billion, 0.30% of the next \$5 billion of the Fund's average daily net assets and 0.25% of the Fund's average daily net assets over \$6 billion. For the year ended July 31, 2024, the effective management fee (excluding waivers and/or assumption of expenses) was equivalent to 0.35% of the Fund's average daily net assets.

The Adviser has contractually agreed to limit ordinary operating expenses (ordinary operating expenses means all fund expenses other than taxes, brokerage commissions, acquired fund fees and expenses and extraordinary expenses, such as litigation) to the extent required to reduce Fund expenses to 0.73%, 1.48%, 0.45% and 0.45%, of the average daily net assets attributable to Class A, Class C, Class K and Class Y shares, respectively. These expense limitations will be in effect through December 1, 2025. There can be no assurance that the Adviser will extend the expense limitation agreement for a class of shares beyond the date referred to above. Fees waived and expenses reimbursed during the year ended July 31, 2024 are reflected on the Statement of Operations.

				200G=i4s8h(	07!\$Gsd	
PIONEER INVESTMENTS	Donnelley Financial	VDI-W10-PF-0638 LSW PRABGOTV	01-Oct-2024 18:56 EST		844673 FIN4 1	1*
<b>ANNUAL REPORT (FUNDS</b>		ICB		img17be191a1	hte biu	0C
					Page 22	of 26

In addition, under the management and administration agreements, certain other services and costs, including accounting, regulatory reporting and insurance premiums, are paid by the Fund as administrative reimbursements. Reflected on the Statement of Assets and Liabilities is \$993 in management fees payable to the Adviser at July 31, 2024.

# 3. Compensation of Officers and Trustees

The Fund pays an annual fee to its Trustees. The Adviser reimburses the Fund for fees paid to the Interested Trustees. Except for the chief compliance officer, the Fund does not pay any salary or other compensation to its officers. The Fund pays a portion of the chief compliance officer's compensation for his services as the Fund's chief compliance officer. Amundi US pays the remaining portion of the chief compliance officer's compensation. For the year ended July 31, 2024, the Fund paid \$8,215 in

### 34 Amundi Climate Transition Core Bond Fund | Annual Report | 7/31/24

#### Table of Contents

Officers' and Trustees' compensation, which is reflected on the Statement of Operations as Officers' and Trustees' fees. At July 31, 2024, on its Statement of Assets and Liabilities, the Fund had a payable for Trustees' fees of \$680 and a payable for administrative expenses of \$270, which includes the payable for Officers' compensation.

#### 4. Transfer Agent

BNY Mellon Investment Servicing (US) Inc. serves as the transfer agent to the Fund at negotiated rates. Transfer agent fees and payables shown on the Statement of Operations and the Statement of Assets and Liabilities, respectively, include sub-transfer agent expenses incurred through the Fund's omnibus relationship contracts.

In addition, the Fund reimbursed the transfer agent for out-of-pocket expenses incurred by the transfer agent related to shareholder communications activities such as proxy and statement mailings, and outgoing phone calls. For the year ended July 31, 2024, such out-of-pocket expenses by class of shares were as follows:

Shareholder Communications:

Class A	\$ 22
Class C	11
Class K	11
Class Y	65
Total	\$109

#### 5. Distribution Plan

The Fund has adopted a distribution plan (the "Plan") pursuant to Rule 12b-1 under the 1940 Act with respect to its Class A and Class C shares. Pursuant to the Plan, the Fund pays the Distributor 0.25% of the average daily net assets attributable to Class A shares as compensation for personal services and/or account maintenance services or distribution services with regard to Class A shares. Pursuant to the Plan, the Fund also pays the Distributor 1.00% of the average daily net assets attributable to Class C shares. The fee for Class C shares consists of a 0.25% service fee and a 0.75% distribution fee paid as compensation for personal services and/or account maintenance services C shares. Reflected on the Statement of Assets and Liabilities is \$177 in distribution fees payable to the Distributor at July 31, 2024.

In addition, redemptions of Class A and Class C shares may be subject to a contingent deferred sales charge ("CDSC"). A CDSC of 1.00% may be imposed on redemptions of certain net asset value purchases of Class A shares within 12 months of purchase. Redemptions of Class C shares within 12 months of purchase are subject to a CDSC of 1.00%, based on the lower

Amundi Climate Transition Core Bond Fund | Annual Report | 7/31/24

35

#### Table of Contents

of cost or market value of shares being redeemed. Shares purchased as part of an exchange remain subject to any CDSC that applied to the original purchase of those shares. There is no CDSC for Class K or Class Y shares. Proceeds from the CDSCs are paid to the Distributor. For the year ended July 31, 2024, no CDSCs were paid to the Distributor.

#### 6. Additional Disclosures about Derivative Instruments and Hedging Activities

The Fund's use of derivatives may enhance or mitigate the Fund's exposure to the following risks:

Interest rate risk relates to the fluctuations in the value of interest-bearing securities due to changes in the prevailing levels of market interest rates.

Credit risk relates to the ability of the issuer of a financial instrument to make further principal or interest payments on an obligation or commitment that it has to the Fund.

Foreign exchange rate risk relates to fluctuations in the value of an asset or liability due to changes in currency exchange rates.

Equity risk relates to the fluctuations in the value of financial instruments as a result of changes in market prices (other than those arising from interest rate risk or foreign exchange rate risk), whether caused by factors specific to an individual investment, its issuer, or all factors affecting all instruments traded in a market or market segment.

Commodity risk relates to the risk that the value of a commodity or commodity index will fluctuate based on increases or decreases in the commodities market and factors specific to a particular industry or commodity.

The fair value of open derivative instruments (not considered to be hedging instruments for accounting disclosure purposes) by risk exposure at July 31, 2024, was as follows:

PIONEER INVESTMENTS	Donnelley Financial	VDI-W10-PF-0638 2024.8.103	ABGOTV	01-Oct-2024 18:56 EST		844673 FIN4 1	1*
ANNUAL REPORT (FUNDS		ICB			img17be191a1	hte biu	0C
						Page 23	of 26
				Foreign			
Statement of Assets		Interest	Credit	Exchange	Equity	Commodity	
and Liabilities		Rate Risk	Risk	Rate Risk	Risk	Risk	
Assets							
Net unrealized appreciation on fut	ures contracts*	\$124,119	\$—	\$—	\$—	\$—	
Total Value		\$124,119	\$—	\$—	\$—	\$—	

\* Includes cumulative unrealized appreciation (depreciation) of futures contracts as reported in the Schedule of Investments. Only net variation margin is reported within the assets and/or liabilities on the Statement of Assets and Liabilities.

#### Amundi Climate Transition Core Bond Fund | Annual Report | 7/31/24

#### Table of Contents

36

The effect of derivative instruments (not considered to be hedging instruments for accounting disclosure purposes) on the Statement of Operations by risk exposure at July 31, 2024 was as follows:

Statement of Operations	Interest Rate Risk	Credit Risk	Foreign Exchange Rate Risk	Equity Risk	Commodity Risk
Net Realized Gain (Loss) on					
Futures contracts	\$(70,918)	\$—	\$—	\$—	\$—
Total Value	\$ (70,918)	\$—	\$—	\$—	\$—
Change in Net Unrealized Appreciation (Depreciation) on					
Futures contracts	\$186,833	\$—	\$—	\$—	\$—
Total Value	\$186,833	\$—	\$—	\$—	\$—

#### 7. Definitive Agreement

The Fund's Adviser is currently an indirect, wholly-owned subsidiary of Amundi. On July 9, 2024, Amundi announced that it had entered into a definitive agreement with Victory Capital Holdings, Inc. ("Victory Capital") to combine the Adviser with Victory Capital, and for Amundi to become a strategic shareholder of Victory Capital (the "Transaction"). Victory Capital is headquartered in San Antonio, Texas. The closing of the Transaction is subject to certain regulatory approvals and other conditions. There is no assurance that the Transaction will close.

The closing of the Transaction would cause the Fund's current investment advisory agreement with the Adviser to terminate. Under the terms of the Transaction, the Fund's Board of Trustees will be asked to approve a reorganization of the Fund into a corresponding, newly established Victory Fund advised by Victory Capital Management Inc., an affiliate of Victory Capital. The proposed reorganization of the Fund would be sought in connection with the closing of the Transaction. If approved by the Board, the proposal to reorganize the Fund will be submitted to the shareholders of the Fund for their approval. There is no assurance that the Board or the shareholders of the Fund will approve the proposal to reorganize the Fund.

Amundi Climate Transition Core Bond Fund | Annual Report | 7/31/24

37

Table of Contents

# **Report of Independent Registered Public Accounting Firm**

# To the Board of Trustees of Pioneer Series Trust IV and the Shareholders of Amundi Climate Transition Core Bond Fund:

#### **Opinion on the Financial Statements and Financial Highlights**

We have audited the accompanying statement of assets and liabilities of Amundi Climate Transition Core Bond Fund (the "Fund") (one of the funds constituting Pioneer Series Trust IV), including the schedule of investments, as of July 31, 2024, the related statements of operations, changes in net assets, and the financial highlights for the year then ended and the related notes. The statements of changes in net assets and financial highlights for the period from December 15, 2022 (commencement of operations) through July 31, 2023 were audited by other auditors. Those auditors expressed an unqualified opinion on those financial statements and financial highlights in their report dated September 29, 2023. In our opinion, the financial statements and financial highlights present fairly, in all material respects, the financial position of the Fund as of July 31, 2024 and the results of its operations, the changes in its net assets, and the financial highlights for the year then ended, in conformity with accounting principles generally accepted in the United States of America.

				200G=i4s8h0	)7!\$Gsd	
PIONEER INVESTMENTS	Donnelley Financial	VDI-W10-PF-0638 LSW PRABGOTV	01-Oct-2024 18:56 EST		844673 FIN4 1	1*
<b>ANNUAL REPORT (FUNDS</b>		ICB		img17be191a1	hte biu	0C
					Page 24	of 26

These financial statements and financial highlights are the responsibility of the Fund's management. Our responsibility is to express an opinion on the Fund's financial statements and financial highlights based on our audits. We are a public accounting firm registered with the Public Company Accounting Oversight Board (United States) (PCAOB) and are required to be independent with respect to the Fund in accordance with the U.S. federal securities laws and the applicable rules and regulations of the Securities and Exchange Commission and the PCAOB.

We conducted our audits in accordance with the standards of the PCAOB. Those standards require that we plan and perform the audit to obtain reasonable assurance about whether the financial statements and financial highlights are free of material misstatement, whether due to error or fraud. The Fund is not required to have, nor were we engaged to perform, an audit of its internal control over financial reporting. As part of our audits we are required to obtain an understanding of internal control over financial reporting but not for the purpose of expressing an opinion on the effectiveness of the Fund's internal control over financial reporting. Accordingly, we express no such opinion.

38 Amundi Climate Transition Core Bond Fund | Annual Report | 7/31/24

# Table of Contents

Our audits included performing procedures to assess the risks of material misstatement of the financial statements and financial highlights, whether due to error or fraud, and performing procedures that respond to those risks. Such procedures included examining, on a test basis, evidence regarding the amounts and disclosures in the financial statements and financial highlights. Our audits also included evaluating the accounting principles used and significant estimates made by management, as well as evaluating the overall presentation of the financial statements and financial highlights. Our procedures included confirmation of securities owned as of July 31, 2024, by correspondence with the custodian and brokers; when replies were not received from brokers, we performed other auditing procedures. We believe that our audits provide a reasonable basis for our opinion.

DELOITTE & TOUCHE LLP Boston, Massachusetts September 27, 2024

We have served as the auditor of one or more of the Pioneer investment companies since 2024.

Amundi Climate Transition Core Bond Fund | Annual Report | 7/31/24

Table of Contents

# Additional Information (unaudited)

On March 25, 2024, Ernst & Young LLP (the "Prior Auditor") resigned as the independent registered public accounting firm of the Fund due to the independence considerations resulting from a change of the independent registered public accounting firm of a related party. The Prior Auditor's reports on the financial statements of the Fund for the period from December 15, 2022 (commencement of operations) through July 31, 2023, did not contain an adverse opinion or disclaimer of opinion, and were not qualified or modified as to uncertainty, audit scope or accounting principles.

During the period from December 15, 2022 (commencement of operations) through July 31, 2023 and the subsequent interim period through March 25, 2024, there were no (1) disagreements with the Prior Auditor on any matter of accounting principles or practices, financial statement disclosure, or auditing scope or procedure, which disagreements, if not resolved to the Prior Auditor's satisfaction, would have caused it to make reference to that matter in connection with its reports on the Fund's financial statements for such periods; or (2) "reportable events" related to the Fund, as that term is defined in Item 304 (a)(1)(v) of Regulation S-K under the Securities Exchange Act of 1934.

On March 25, 2024, the Audit Committee of the Board approved, and on March 25, 2024, the Board approved, Deloitte & Touche LLP as the independent registered accounting firm of the Fund for fiscal periods ending after March 25, 2024.

39

				200G=i4s8h	17!\$Gsd	
PIONEER INVESTMENTS	Donnelley Financial	VDI-W10-PF-0638 2024.8.103 LSW PRABGOTV	01-Oct-2024 18:56 EST		844673 FIN4 1	1*
<b>ANNUAL REPORT (FUNDS</b>		ICB		img17be191a1	hte biu	0C
					Page 25	of 26

Qualified interest income is exempt from nonresident alien (NRA) tax withholding. The percentage of the Fund's ordinary income distributions derived from qualified interest income was 97.85%.

40 Amundi Climate Transition Core Bond Fund | Annual Report | 7/31/24

#### Table of Contents

# How to Contact Amundi

We are pleased to offer a variety of convenient ways for you to contact us for assistance or information.

#### Call us for:

Account Information, including existing accounts, new accounts, prospectuses, applications and service forms 1-800-225-6292

FactFone<sup>SM</sup> for automated fund yields, prices, account information and transactions 1-800-225-4321

**Retirement plans information** 

1-800-622-0176

#### Write to us:

Amundi P.O. Box 534427 Pittsburgh, PA 15253-4427

Our toll-free fax

Our internet e-mail address

us.askamundi@amundi.com (for general questions about Amundi only)

1-800-225-4240

Visit our web site: www.amundi.com/us

This report must be preceded or accompanied by a prospectus.

The Fund files a complete schedule of portfolio holdings with the Securities and Exchange Commission for the first and third quarters of each fiscal year as an exhibit to its reports on Form N-PORT. Shareholders may view the filed Form N-PORT by visiting the Commission's web site at https://www.sec.gov.

Table of Contents



Amundi Asset Management US, Inc. 60 State Street Boston, MA 02109

				200G=i4s8h	17!\$Gsd	
PIONEER INVESTMENTS	Donnelley Financial	VDI-W10-PF-0638 2024.8.103 LSW PRABGOTV	01-Oct-2024 18:56 EST		844673 FIN4 1	1*
<b>ANNUAL REPORT (FUNDS</b>		ICB		img17be191a1	hte biu	0C
					Page 26	of 26

www.amundi.com/us

Securities offered through Amundi Distributor US, Inc. 60 State Street, Boston, MA 02109 Underwriter of Pioneer Mutual Funds, Member SIPC © 2024 Amundi Asset Management US, Inc. 33458-01-0924

				200G=i4s8g&08cJmc	
PIONEER INVESTMENTS	Donnelley Financial	VDI-W10-PF-0642 LSW gaikt0ap	01-Oct-2024 16:51 EST	844673 ITEM8 1	3*
<b>ANNUAL REPORT (FUNDS</b>	None	ICB		XHT ESS	00

Page 1 of

ITEM 8. CHANGES IN AND DISAGREEMENTS WITH ACCOUNTANTS FOR OPEN-END MANAGEMENT INVESTMENT COMPANIES.

Included in Item 1

ITEM 9. DISCLOSURE OF PROXY VOTING POLICIES AND PROCEDURES FOR OPEN-END MANAGEMENT INVESTMENT COMPANIES. (Unaudited)

### Introduction

This Proxy Voting policy and the procedures set forth below are designed to complement Amundi US' investment policies and procedures regarding its general responsibility to monitor the performance and/or corporate events of companies that are issuers of securities held in accounts managed by Amundi US. This policy sets forth Amundi US' position on a number of issues for which proxies may be solicited but it does not include all potential voting scenarios or proxy events. Furthermore, because of the special issues associated with proxy solicitations by closed-end Funds, Amundi US will vote shares of closed-end Funds on a case- by-case basis.

#### Purpose

The purpose of this policy is to ensure that proxies for United States ("US") and non-US companies that are received in a timely manner will be voted in accordance with the principles stated above. Unless the Proxy Voting Oversight Group (as described below) specifically determines otherwise, all shares in a company held by Amundi US-managed accounts for which Amundi US has proxy-voting authority will be voted alike, unless a client has given specific voting instructions on an issue.

				200G=i4s8g&FQijmw	
PIONEER INVESTMENTS	Donnelley Financial	VDI-W10-PF-0166 LSW rupag0an	01-Oct-2024 17:21 EST	844673 ITEM8 2	2*
<b>ANNUAL REPORT (FUNDS</b>	None	ICB		XHT ESS	0C
				Page 1 of	f 1

### Scope

Amundi US does not delegate the authority to vote proxies relating to securities held by its clients to any of its affiliates. Any questions about this policy should be directed to Amundi US' Chief of Staff U.S. Investments (the "Proxy Coordinator").

### **Oversight and Governance**

# Administration

The development, implementation, and management, to this Policy is the responsibility of the Policy Contact, in conjunction with the Policy Owner and relevant stakeholders.

### **Policy Exceptions**

Temporary deviation from the requirements of this Policy is deemed an Exception. Exceptions are expected to be infrequent but may be justified to address and/or resolve specific internal business needs. Exceptions are to be raised to the Policy Owner for approval.

#### **Policy Requirements**

### **Roles and Responsibility**

The below table outlines the roles and responsibilities applicable to this policy:

Individual Role	Responsibility
Policy Owner and Contact	Reviews and updates of this Policy as necessary.
Pioneer Funds Board of Trustees and US Compliance Committee	Provides final approval of material updates to this Policy, as necessary.

# Policy

Each of the Pioneer Funds and certain other clients of Amundi Asset Management US, Inc. ("Amundi US") have delegated responsibility to vote proxies related to portfolio holdings to Amundi US. Amundi US is a fiduciary that owes each of its clients the duties of care and loyalty with respect to all services undertaken on the client's behalf, including voting proxies for securities held by the client. When Amundi US has been delegated proxy-voting authority for a client, the duty of care requires Amundi US to monitor corporate events and to vote the proxies. To satisfy its duty of loyalty, Amundi US must place the client's interests ahead of its own and must cast proxy votes in a manner consistent with the best interest of the client. It is Amundi US' policy to vote proxies presented to Amundi US in a timely manner in accordance with these principles.

Amundi US' fundamental concern in voting proxies is the economic effect of the proposal on the value of portfolio holdings, considering both the short- and long-term impact. In many instances, Amundi US believes that supporting the company's strategy and voting "for" management's proposals builds portfolio value. In other cases, however, proposals set forth by management may have a negative effect on that value, while some shareholder proposals may hold the best prospects for enhancing it. Amundi US monitors developments in the proxy voting arena and will revise this policy as needed.

Amundi US believes that environmental, social and governance (ESG) factors can affect companies' long-term prospects for success and the sustainability of their business models. Since ESG factors that may affect corporate performance and economic value are considered by our investment professionals as part of the investment management process, Amundi US also considers these factors when reviewing proxy proposals. This approach is consistent with the stated investment objectives and policies of funds and investment strategies.

				200G=i4s8g&FRrzD0
PIONEER INVESTMENTS	Donnelley Financial	VDI-W10-PF-0166 LSW rupag0an	01-Oct-2024 17:21 EST	844673 ITEM8 3 2*
<b>ANNUAL REPORT (FUNDS</b>	None	ICB		XHT ESS OC
				Page 1 of 1

It should be noted that the proxy voting guidelines below are guidelines, not rules, and Amundi US reserves the right in all cases to vote contrary to guidelines where doing so is determined to represent the best economic interests of our clients. Further, the Pioneer Funds or other clients of Amundi US may direct Amundi US to vote contrary to guidelines.

Amundi US' clients may request copies of their proxy voting records and of Amundi US' proxy voting policies and procedures by either sending a written request to Amundi US' Proxy Coordinator, or clients may review Amundi US' proxy voting policies and procedures on-line at <u>amundi.com/usinvestors</u>. Amundi US may describe to clients its proxy voting policies and procedures by delivering a copy of Amundi US' Form ADV (Part II), by separate notice to the client or by other means.

### Procedures

### **Proxy Voting Service**

Amundi US has engaged an independent proxy voting service to assist in the voting of proxies. The proxy voting service works with custodians to ensure that all proxy materials are received by the custodians and are processed in a timely fashion. The proxy voting service votes all proxies in accordance with the proxy voting guidelines established by Amundi US and set forth herein, to the extent applicable. The proxy voting service will refer proxy questions to the Proxy Coordinator (described below) for instructions under circumstances where: (1) the application of the proxy voting guidelines is unclear; (2) a particular proxy question is not covered by the guidelines; or (3) the guidelines call for specific instructions on a case-by-case basis. The proxy voting service is also requested to call to the Proxy Coordinator's attention specific proxy questions that, while governed by a guideline, appear to involve unusual or controversial issues. Amundi US reserves the right to attend a meeting in person and may do so when it determines that the company or the matters to be voted on at the meeting are strategically important to its clients.

To supplement its own research and analysis in determining how to vote on a particular proxy proposal, Amundi US may utilize research, analysis or recommendations provided by the proxy voting service on a case-by-case basis. Amundi US does not, as a policy, follow the assessments or recommendations provided by the proxy voting service without its own analysis and determination.

### **Proxy Coordinator**

The Proxy Coordinator coordinates the voting, procedures and reporting of proxies on behalf of Amundi US' clients. The Proxy Coordinator will deal directly with the proxy voting service and, in the case of proxy questions referred by the proxy voting service, will solicit voting recommendations and instructions from the Portfolio Management Group, or, to the extent applicable, investment sub-advisers. The Proxy Coordinator is responsible for ensuring that these questions and referrals are responded to in a timely fashion and for transmitting appropriate voting instructions to the proxy voting service. The Proxy Coordinator is responsible for verifying with the General Counsel or his or her designee whether Amundi US' voting power is subject to any limitations or guidelines issued by the client (or in the case of an employee benefit plan, the plan's trustee or other fiduciaries).

# **Referral Items**

The proxy voting service will refer proxy questions to the Proxy Coordinator or his or her designee that are described by Amundi US' proxy voting guidelines as to be voted on a case- by-case basis, that are not covered by Amundi US' guidelines or where Amundi US' guidelines may be unclear with respect to the matter to be voted on. Under such circumstances, the Proxy Coordinator will seek a written voting recommendation from the Chief Investment Officer, U.S or his or her designated equity portfolio-management representative. Any such recommendation will include: (i) the manner in which the proxies should be voted; (ii) the rationale underlying any such decision; and (iii) the disclosure of any contacts or communications made between Amundi US and any outside parties concerning the proxy proposal prior to the time that the voting instructions are provided.

				200G=i4s8g&FY7mD-
PIONEER INVESTMENTS	Donnelley Financial	VDI-W10-PF-0166 LSW rupag0an	01-Oct-2024 17:21 EST	844673 ITEM8 4 2*
<b>ANNUAL REPORT (FUNDS</b>	None	ICB		XHT ESS OC
				Page 1 of 1

### **Securities Lending**

In accordance with industry standards, proxies are not available to be voted when the shares are out on loan through either Amundi US' lending program or a client's managed security lending program. However, Amundi US will reserve the right to recall lent securities so that they may be voted according to Amundi US' instructions. If a portfolio manager would like to vote a block of previously lent shares, the Proxy Coordinator will work with the portfolio manager and Investment Operations to recall the security, to the extent possible, to facilitate the vote on the entire block of shares. Certain clients participate in securities lending programs. Although such programs allow for the recall of securities for any reason, Amundi US may determine not to vote securities on loan and it may not always be possible for securities on loan to be recalled in time to be voted.

# Share-Blocking

"Share-blocking" is a market practice whereby shares are sent to a custodian (which may be different than the account custodian) for record keeping and voting at the general meeting. The shares are unavailable for sale or delivery until the end of the blocking period (typically the day after general meeting date).

Amundi US will vote in those countries with "share-blocking." In the event a manager would like to sell a security with "share-blocking", the Proxy Coordinator will work with the Portfolio Manager and Investment Operations Department to recall the shares (as allowable within the market time-frame and practices) and/or communicate with executing brokerage firm. A list of countries with "share-blocking" is available from the Investment Operations Department upon request.

# **Proxy Voting Oversight Group**

The members of the Proxy Voting Oversight Group include Amundi US' Chief Investment Officer, U.S. or his or her designated equity portfolio management representative, the Chief of Staff, U.S., and the Chief Compliance Officer of the Adviser and Funds. Other members of Amundi US will be invited to attend meetings and otherwise participate as necessary. The Chief of Staff, U.S. will chair the Proxy Voting Oversight Group.

The Proxy Voting Oversight Group is responsible for developing, evaluating, and changing (when necessary) Amundi US' proxy voting policies and procedures. The Group meets at least annually to evaluate and review this policy and the services of its third-party proxy voting service. In addition, the Proxy Voting Oversight Group will meet as necessary to vote on referral items and address other business as necessary.

#### Amendments

Amundi US may not amend this policy without the prior approval of the Proxy Voting Oversight Group. Amendments to this policy with respect to votes to be cast on behalf of any of the Pioneer Funds also shall be presented to the Board of Trustees of the Pioneer Funds for its review and advance approval.

#### Form N-PX

The Proxy Coordinator and the Director of Regulatory Reporting are responsible for ensuring that Form NP-X documents receive the proper review by a member of the Proxy Voting Oversight Group prior to a Fund officer signing the forms.

The Proxy Coordinator will provide the Compliance department with a copy of each Form N-PX filing prepared by the proxy voting service.

Compliance files N-PX. The Compliance department will ensure that a corresponding Form N- PX exists for each Amundi US registered investment company.

Following this review, each Form N-PX is formatted for public dissemination via the EDGAR system.

				200G=i4s8g&F=1qmk	
PIONEER INVESTMENTS	Donnelley Financial	VDI-W10-PF-0166 LSW rupag0an	01-Oct-2024 17:21 EST	844673 ITEM8 5	2*
<b>ANNUAL REPORT (FUNDS</b>	None	ICB		XHT ESS	0C

Page 1 of 1

Prior to submission, each Form N-PX is to be presented to the Fund officer for a final review and signature.

Copies of the Form N-PX filings and their submission receipts are maintained according to Amundi US record keeping policies.

### **Proxy Voting Guidelines**

## Administrative

While administrative items appear infrequently in U.S. issuer proxies, they are quite common in non-U.S. proxies.

We will generally support these and similar management proposals:

- Corporate name change.
- A change of corporate headquarters.
- Stock exchange listing.
- Establishment of time and place of annual meeting.
- Adjournment or postponement of annual meeting.
- Acceptance/approval of financial statements.
- Approval of dividend payments, dividend reinvestment plans and other dividend-related proposals.
- Approval of minutes and other formalities.
- Authorization of the transferring of reserves and allocation of income.
- Amendments to authorized signatories.
- Approval of accounting method changes or change in fiscal year-end.
- Acceptance of labor agreements.
- Appointment of internal auditors.

Amundi US will vote on a case-by-case basis on other routine administrative items; however, Amundi US will oppose any routine proposal if insufficient information is presented in advance to allow Amundi US to judge the merit of the proposal. Amundi US has also instructed its proxy voting service to inform Amundi US of its analysis of any administrative items that may be inconsistent, in its view, with Amundi US' goal of supporting the value of its clients' portfolio holdings so that Amundi US may consider and vote on those items on a case-by-case basis in its discretion.

				200G=i4s8g&Fdgomh	
PIONEER INVESTMENTS	Donnelley Financial	VDI-W10-PF-0166 LSW rupag0an	01-Oct-2024 17:21 EST	844673 ITEM8 6	2*
<b>ANNUAL REPORT (FUNDS</b>	None	ICB		XHT ESS	0C
				Page 1 of	1

# Auditors

We normally vote for proposals to:

• Ratify the auditors. We will consider a vote against if we are concerned about the auditors' independence or their past work for the company. Specifically, we will oppose the ratification of auditors and withhold votes for audit committee members if non-audit fees paid by the company to the auditing firm exceed the sum of audit fees plus audit-related fees plus permissible tax fees according to the disclosure categories proposed by the Securities and Exchange Commission.

• Restore shareholder rights to ratify the auditors.

We will normally oppose proposals that require companies to:

- Seek bids from other auditors.
- Rotate auditing firms, except where the rotation is statutorily required or where rotation would demonstrably strengthen financial disclosure.
- Indemnify auditors.
- Prohibit auditors from engaging in non-audit services for the company.

# **Board of Directors**

On issues related to the board of directors, Amundi US normally supports management. We will, however, consider a vote against management in instances where corporate performance has been poor or where the board appears to lack independence. We also believe that a well balanced board with diverse perspectives is conducive to sound corporate governance. In our view, diversity of expertise, skill, gender, ethnicity, and race may contribute to the overall quality of decision making and risk management.

# **General Board Issues**

Amundi US will vote for:

- Audit, compensation and nominating committees composed of independent directors exclusively.
- Indemnification for directors for actions taken in good faith in accordance with the business judgment rule. We will vote against proposals for broader indemnification.
- Changes in board size that appear to have a legitimate business purpose and are not primarily for anti-takeover reasons.
- Election of an honorary director.

#### We will vote against:

- Minimum stock ownership by directors.
- Term limits for directors. Companies benefit from experienced directors, and shareholder control is better achieved through annual votes.

PIONEER INVESTMENTS	Donnelley Financial	VDI-W10-PF-0166 LSW rupag0an	01-Oct-2024 17:21 EST	844673 ITEM8 7 2*
<b>ANNUAL REPORT (FUNDS</b>	None	ICB		XHT ESS OC
				Page 1 of 1

- Requirements for union or special interest representation on the board.
- Requirements to provide two candidates for each board seat.

We will vote on a case-by case basis on these issues:

• Separate chairman and CEO positions. We will consider voting with shareholders on these issues in cases of poor corporate performance.

# **Elections of Directors**

In uncontested elections of directors we will vote against:

- Individual directors with absenteeism above 25% without valid reason. We support proposals that require disclosure of director attendance.
- Insider directors and affiliated outsiders who sit on the audit, compensation, stock option or nominating committees. For the purposes of our policy, we use the definition of affiliated directors provided by our proxy voting service.

We will also vote against:

- Directors who have failed to act on a takeover offer where the majority of shareholders have tendered their shares.
- Directors who appear to lack independence or are associated with poor corporate or governance performance.

We will vote on a case-by case basis on these issues:

- Re-election of directors who have implemented or renewed a dead hand or modified dead-hand poison pill (a "dead-hand poison pill" is a shareholder rights plan that may be altered only by incumbent or "dead" directors. These plans prevent a potential acquirer from disabling a poison pill by obtaining control of the board through a proxy vote).
- Contested election of directors.
- Election of a greater number of independent directors (in order to move closer to a majority of independent directors) in cases of poor performance.
- Mandatory retirement policies.
- Directors who have ignored a shareholder proposal that has been approved by shareholders for two consecutive years.

We will vote for:

• Precatory and binding resolutions requesting that the board changes the company's bylaws to stipulate that directors need to be elected with affirmative majority of votes cast, provided that the resolutions allow for plurality voting in cases of contested elections.

				200G=i4s8g&FhVxm5
PIONEER INVESTMENTS	Donnelley Financial	VDI-W10-PF-0166 LSW rupag0an	01-Oct-2024 17:21 EST	844673 ITEM8 8 2*
<b>ANNUAL REPORT (FUNDS</b>	None	ICB		XHT ESS OC
				Page 1 of 1

# **Takeover-Related Measures**

Amundi US is generally opposed to proposals that may discourage takeover attempts. We believe that the potential for a takeover helps ensure that corporate performance remains high.

Amundi US will vote for:

- Cumulative voting.
- Increasing the ability for shareholders to call special meetings.
- Increasing the ability for shareholders to act by written consent.
- Restrictions on the ability to make greenmail payments.
- Submitting rights plans to shareholder vote.
- Rescinding shareholder rights plans ("poison pills").
- Opting out of the following state takeover statutes:
  - Control share acquisition statutes, which deny large holders voting rights on holdings over a specified threshold.
  - Control share cash-out provisions, which require large holders to acquire shares from other holders.

PIONEER INVESTMENTS	Donnelley Financial	VDI-W10-PF-0166 LSW rupag0an	01-Oct-2024 17:21 EST	844673 ITEM8 9	2*
<b>ANNUAL REPORT (FUNDS</b>	None	ICB		XHT ESS	0C
				Page 1 of	1

- Freeze-out provisions, which impose a waiting period on large holders before they can attempt to gain control.
  - Stakeholder laws, which permit directors to consider interests of non-shareholder constituencies.
- Disgorgement provisions, which require acquirers to disgorge profits on purchases made before gaining control.
- Fair price provisions.
- Authorization of shareholder rights plans.
- Labor protection provisions.
- Mandatory classified boards.

We will vote on a case-by-case basis on the following issues:

- Fair price provisions. We will vote against provisions requiring supermajority votes to approve takeovers. We will also consider voting against proposals that require a supermajority vote to repeal or amend the provision. Finally, we will consider the mechanism used to determine the fair price; we are generally opposed to complicated formulas or requirements to pay a premium.
- Opting out of state takeover statutes regarding fair price provisions. We will use the criteria used for fair price provisions in general to determine our vote on this issue.
- Proposals that allow shareholders to nominate directors.

We will vote against:

- Classified boards, except in the case of closed-end funds, where we shall vote on a case-by-case basis.
- Limiting shareholder ability to remove or appoint directors. We will support proposals to restore shareholder authority in this area. We will review on case-by-case basis proposals that authorize the board to make interim appointments.
- Classes of shares with unequal voting rights.
- Supermajority vote requirements.
- Severance packages ("golden" and "tin" parachutes). We will support proposals to put these packages to shareholder vote.

				2000-Hobger R20mb	
PIONEER INVESTMENTS	Donnelley Financial	VDI-W10-PF-0166 LSW rupag0an	01-Oct-2024 17:21 EST	844673 ITEM8 10	2*
<b>ANNUAL REPORT (FUNDS</b>	None	ICB		XHT ESS	0C
				Page 1 of	1

- Reimbursement of dissident proxy solicitation expenses. While we ordinarily support measures that encourage takeover bids, we believe that management should have full control over corporate funds.
- Extension of advance notice requirements for shareholder proposals.
- Granting board authority normally retained by shareholders, particularly the right to amend the corporate charter.
- Shareholder rights plans ("poison pills"). These plans generally allow shareholders to buy additional shares at a belowmarket price in the event of a change in control and may deter some bids.

# **Capital Structure**

Managements need considerable flexibility in determining the company's financial structure, and Amundi US normally supports managements' proposals in this area. We will, however, reject proposals that impose high barriers to potential takeovers.

Amundi US will vote for:

- Changes in par value.
- Reverse splits, if accompanied by a reduction in number of shares.
- Shares repurchase programs, if all shareholders may participate on equal terms.
- Bond issuance.
- Increases in "ordinary" preferred stock.
- Proposals to have blank-check common stock placements (other than shares issued in the normal course of business) submitted for shareholder approval.
- Cancellation of company treasury shares.

We will vote on a case-by-case basis on the following issues:

- Reverse splits not accompanied by a reduction in number of shares, considering the risk of delisting.
- Increase in authorized common stock. We will make a determination considering, among other factors:
  - Number of shares currently available for issuance;
  - Size of requested increase (we would normally approve increases of up to 100% of current authorization);

PIONEER INVESTMENTS	Donnelley Financial	VDI-W10-PF-0166 LSW rupag0an	01-Oct-2024 17:21 EST	844673 ITEM8 11	2*
<b>ANNUAL REPORT (FUNDS</b>	None	ICB		XHT ESS	0C
				Page 1 of	f 1

- Proposed use of the proceeds from the issuance of additional shares; and
- Potential consequences of a failure to increase the number of shares outstanding (e.g., delisting or bankruptcy).
- Blank-check preferred. We will normally oppose issuance of a new class of blank-check preferred, but may approve an increase in a class already outstanding if the company has demonstrated that it uses this flexibility appropriately.
- Proposals to submit private placements to shareholder vote.
- Other financing plans.

We will vote against preemptive rights that we believe limit a company's financing flexibility.

### Compensation

Amundi US supports compensation plans that link pay to shareholder returns and believes that management has the best understanding of the level of compensation needed to attract and retain qualified people. At the same time, stock-related compensation plans have a significant economic impact and a direct effect on the balance sheet. Therefore, while we do not want to micromanage a company's compensation programs, we place limits on the potential dilution these plans may impose.

Amundi US will vote for:

- 401(k) benefit plans.
- Employee stock ownership plans (ESOPs), as long as shares allocated to ESOPs are less than 5% of outstanding shares. Larger blocks of stock in ESOPs can serve as a takeover defense. We will support proposals to submit ESOPs to shareholder vote.
- Various issues related to the Omnibus Budget and Reconciliation Act of 1993 (OBRA), including:
  - Amendments to performance plans to conform with OBRA;
  - Caps on annual grants or amendments of administrative features;
  - Adding performance goals; and
  - Cash or cash-and-stock bonus plans.
- Establish a process to link pay, including stock-option grants, to performance, leaving specifics of implementation to the company.
- Require that option repricing be submitted to shareholders.
- Require the expensing of stock-option awards.

				2000-Hooger Hoop	
PIONEER INVESTMENTS	Donnelley Financial	VDI-W10-PF-0166 LSW rupag0an	01-Oct-2024 17:21 EST	844673 ITEM8 12	2*
<b>ANNUAL REPORT (FUNDS</b>	None	ICB		XHT ESS	00
				Page 1 of	1

- Require reporting of executive retirement benefits (deferred compensation, split dollar life insurance, SERPs, and pension benefits).
- Employee stock purchase plans where the purchase price is equal to at least 85% of the market price, where the offering period is no greater than 27 months and where potential dilution (as defined below) is no greater than 10%.

We will vote on a case-by-case basis on the following issues:

- Shareholder proposals seeking additional disclosure of executive and director pay information.
- Executive and director stock-related compensation plans. We will consider the following factors when reviewing these plans:
  - The program must be of a reasonable size. We will approve plans where the combined employee and director plans together would generate less than 15% dilution. We will reject plans with 15% or more potential dilution.

Dilution = (A + B + C) / (A + B + C + D), where

- A = Shares reserved for plan/amendment,
- B = Shares available under continuing plans,
- $\mathbf{C}=\mathbf{Shares}$  granted but unexercised and
- D = Shares outstanding.
- The plan must not:
  - Explicitly permit unlimited option repricing authority or have allowed option repricing in the past without shareholder approval.
  - Be a self-replenishing "evergreen" plan or a plan that grants discount options and tax offset payments.
- We are generally in favor of proposals that increase participation beyond executives.
- We generally support proposals asking companies to adopt rigorous vesting provisions for stock option plans such as those that vest incrementally over, at least, a three- or four-year period with a pro rata portion of the shares becoming exercisable on an annual basis following grant date.

#### PIONEER INVESTMENTS Donnelley Financial VDI-W10-PF-0166 24.08.200 LSW rupag0an 01-Oct-2024 17:21 EST 844673 ITEM8 13 844673 ITEM8 13 2\* 2\* ANNUAL REPORT (FUNDS None ICB XHT ESS 0C

• We generally support proposals asking companies to disclose their window period policies for stock transactions. Window period policies ensure that employees do not exercise options based on insider information contemporaneous with quarterly earnings releases and other material corporate announcements.

Page 1 of 1

- We generally support proposals asking companies to adopt stock holding periods for their executives.
- All other employee stock purchase plans.
- All other compensation-related proposals, including deferred compensation plans, employment agreements, loan guarantee programs and retirement plans.
- All other proposals regarding stock compensation plans, including extending the life of a plan, changing vesting restrictions, repricing options, lengthening exercise periods or accelerating distribution of awards and pyramiding and cashless exercise programs.

We will vote against:

- Pensions for non-employee directors. We believe these retirement plans reduce director objectivity.
- Elimination of stock option plans.

We will vote on a case-by case basis on these issues:

- Limits on executive and director pay.
- Stock in lieu of cash compensation for directors.

### **Corporate Governance**

Amundi US will vote for:

- Confidential voting.
- Equal access provisions, which allow shareholders to contribute their opinions to proxy materials.
- Proposals requiring directors to disclose their ownership of shares in the company.

We will vote on a case-by-case basis on the following issues:

• Change in the state of incorporation. We will support reincorporations supported by valid business reasons. We will oppose those that appear to be solely for the purpose of strengthening takeover defenses.

				5
PIONEER INVESTMENTS	Donnelley Financial	VDI-W10-PF-0166 LSW rupag0an	01-Oct-2024 17:21 EST	844673 ITEM8 14 2*
<b>ANNUAL REPORT (FUNDS</b>	None	ICB		XHT ESS OC
				Page 1 of 1

- Bundled proposals. We will evaluate the overall impact of the proposal.
- Adopting or amending the charter, bylaws or articles of association.
- Shareholder appraisal rights, which allow shareholders to demand judicial review of an acquisition price.

# We will vote against:

- Shareholder advisory committees. While management should solicit shareholder input, we prefer to leave the method of doing so to management's discretion.
- Limitations on stock ownership or voting rights.
- Reduction in share ownership disclosure guidelines.

## **Mergers and Restructurings**

Amundi US will vote on the following and similar issues on a case-by-case basis:

- Mergers and acquisitions.
- Corporate restructurings, including spin-offs, liquidations, asset sales, joint ventures, conversions to holding company and conversions to self-managed REIT structure.
- Debt restructurings.
- Conversion of securities.
- Issuance of shares to facilitate a merger.
- Private placements, warrants, convertible debentures.
- Proposals requiring management to inform shareholders of merger opportunities.

We will normally vote against shareholder proposals requiring that the company be put up for sale.

### **Investment Companies**

Many of our portfolios may invest in shares of closed-end funds or open-end funds (including exchange-traded funds). The non-corporate structure of these investments raises several unique proxy voting issues.

# PIONEER INVESTMENTS Donnelley Financial VDI-W10-PF-0166 24.06.20.0 LSW rupag0an 01-Oct-2024 17:21 EST 844673 ITEM8 15 2\* ANNUAL REPORT (FUNDS None ICB XHT ESS 0C

Amundi US will vote for:

- Establishment of new classes or series of shares.
- Establishment of a master-feeder structure.

Amundi US will vote on a case-by-case basis on:

• Changes in investment policy. We will normally support changes that do not affect the investment objective or overall risk level of the fund. We will examine more fundamental changes on a case-by-case basis.

Page 1 of 1

- Approval of new or amended advisory contracts.
- Changes from closed-end to open-end format.
- Election of a greater number of independent directors.
- Authorization for, or increase in, preferred shares.
- Disposition of assets, termination, liquidation, or mergers.
- Classified boards of closed-end funds, but will typically support such proposals.

In general, business development companies (BDCs) are not considered investment companies for these purposes but are treated as corporate issuers.

### **Environmental and Social Issues**

Amundi US believes that environmental and social issues may influence corporate performance and economic return. Indeed, by analyzing all of a company's risks and opportunities, Amundi US can better assess its intrinsic value and long-term economic prospects.

When evaluating proxy proposals relating to environmental or social issues, decisions are made on a case-by-case basis. We consider each of these proposals based on the impact to the company's shareholders and economic return, the specific circumstances at each individual company, any potentially adverse economic concerns, and the current policies and practices of the company.

For example, shareholder proposals relating to environmental and social issues, and on which we will vote on a base-by-case basis, may include those seeking that a company:

- Conduct studies regarding certain environmental or social issues;
- Study the feasibility of the company taking certain actions with regard to such issues; or

				200G=i4s8g&FvcDDr	
PIONEER INVESTMENTS	Donnelley Financial	VDI-W10-PF-0166 LSW rupag0an	01-Oct-2024 17:21 EST	844673 ITEM8 16	2*
<b>ANNUAL REPORT (FUNDS</b>	None	ICB		XHT ESS	0C

• Take specific action, including adopting or ceasing certain behavior and adopting company standards and principles, in relation to such issues.

Page 1 of 1

In general, Amundi US believes these issues are important and should receive management attention.

Amundi US will support proposals where we believe the proposal, if implemented, would improve the prospects for the long-term success of the business and would provide value to the company and its shareholders. Amundi US may abstain on shareholder proposals with regard to environmental and social issues in cases where we believe the proposal, if implemented, would not be in the economic interests of the company, or where implementing the proposal would constrain management flexibility or would be unduly difficult, burdensome or costly.

When evaluating proxy proposals relating to environmental or social issues, Amundi US may consider the following factors or other factors deemed relevant, given such weight as deemed appropriate:

- approval of the proposal helps improve the company's practices;
- approval of the proposal can improve shareholder value;
- the company's current stance on the topic is likely to have negative effects on its business position or reputation in the short, medium, or long term;
- the company has already put appropriate action in place to respond to the issue contained in the proposal;
- the company's reasoning against approving the proposal responds appropriately to the various points mentioned by the shareholder when the proposal was presented;
- the solutions recommended in the proposal are relevant and appropriate, and if the topic of the proposal would not be better addressed through another means.

In the event of failures in risk management relating to environmental and social issues, Amundi US may vote against the election of directors responsible for overseeing those areas. Issues of special concern to Amundi US include corporate commitments to mitigating climate effects; achieving a diverse board of directors and employee base; And maintaining sound and safe working conditions, equitable compensation practices, and opportunities for career advancement. Amundi US will vote against proposals calling for substantial changes in the company's business or activities. We will also normally vote against proposals with regard to contributions, believing that management should control the routine disbursement of funds. In each case, fundamental consideration governing votes cast on behalf of any of the Pioneer Funds in these areas is Amundi US' assessment of the potential impact on shareholder value.

PIONEER INVESTMENTS	Donnelley Financial	VDI-W10-PF-0166 LSW rupag0an	01-Oct-2024 17:21 EST	844673 ITEM8 17	2*
<b>ANNUAL REPORT (FUNDS</b>	None	ICB		XHT ESS	0C
				Page 1 of	1

# **Conflicts of Interest**

Amundi US recognizes that in certain circumstances a conflict of interest may arise when Amundi US votes a proxy.

A conflict of interest occurs when Amundi US' interests interfere, or appear to interfere, with the interests of Amundi US' clients.

A conflict may be actual or perceived and may exist, for example, when the matter to be voted on concerns:

- An affiliate of Amundi US, such as another company belonging to the Credit Agricole banking group ( "Credit Agricole Affiliate");
- An issuer of a security for which Amundi US acts as a sponsor, advisor, manager, custodian, distributor, underwriter, broker, or other similar capacity (including those securities specifically declared by its parent Amundi to present a conflict of interest for Amundi US);
- An issuer of a security for which Amundi has informed Amundi US that a Credit Agricole Affiliate acts as a sponsor, advisor, manager, custodian, distributor, underwriter, broker, or other similar capacity; or
- A person with whom Amundi US (or any of its affiliates) has an existing, material contract or business relationship.

Any member of the Proxy Voting Oversight Group and any other associate involved in the proxy voting process with knowledge of any apparent or actual conflict of interest must disclose such conflict to the Proxy Coordinator and the Chief Compliance Officer of Amundi US and the Funds. If any associate is lobbied or pressured with respect to any voting decision, whether within or outside of Amundi US, he or she should contact a member of the Proxy Voting Oversight Group or Amundi US' Chief Compliance Officer.

The Proxy Voting Oversight Group will review each item referred to Amundi US by the proxy voting service to determine whether an actual or potential conflict of interest exists in connection with the proposal(s) to be voted upon. The review will be conducted by comparing the apparent parties affected by the proxy proposal being voted upon against the Controller's and Compliance Department's internal list of interested persons and, for any matches found, evaluating the anticipated magnitude and possible probability of any conflict of interest being present. The Proxy Voting Oversight Group may cause any of the following actions to be taken when a conflict of interest is present:

- Vote the proxy in accordance with the vote indicated under "Voting Guidelines," if a vote is indicated, or
- Direct the independent proxy voting service to vote the proxy in accordance with its independent assessment or that of another independent adviser appointed by Amundi US or the applicable client for this purpose.

# PIONEER INVESTMENTS Donnelley Financial VDI-WID-PF-0166 24.08.200 LSW rupag0an 01-Oct-2024 17:21 EST 844673 ITEM8 18 2\* ANNUAL REPORT (FUNDS None ICB XHT ESS 0C

Page 1 of 1

If the Proxy Voting Oversight Group perceives a material conflict of interest, the Group may also choose to disclose the conflict to the affected clients and solicit their consent to proceed with the vote or their direction (including through a client's fiduciary or other adviser), or may take such other action in good faith (in consultation with counsel) that would protect the interests of clients.

For each referral item, the determination regarding the presence or absence of any actual or potential conflict of interest will be documented in a Conflicts of Interest Report prepared by the Proxy Coordinator.

The Proxy Voting Oversight Group will review periodically the independence of the proxy voting service. This may include a review of the service's conflict management procedures and other documentation and an evaluation as to whether the service continues to have the competency and capacity to vote proxies.

# **Decisions Not to Vote Proxies**

Although it is Amundi US' general policy to vote all proxies in accordance with the principles set forth in this policy, there may be situations in which the Proxy Voting Oversight Group does not vote a proxy referred to it. For example, because of the potential conflict of interest inherent in voting shares of a Credit Agricole Affiliate, Amundi US will abstain from voting the shares unless otherwise directed by a client. In such a case, the Proxy Coordinator will inform Amundi Compliance before exercising voting rights.

There exist other situations in which the Proxy Voting Oversight Group may refrain from voting a proxy. For example, if the cost of voting a foreign security outweighs the benefit of voting, the Group may not vote the proxy. The Group may not be given enough time to process a vote, perhaps because its receives a meeting notice too late or it cannot obtain a translation of the agenda in the time available. If Amundi US has outstanding "sell" orders, the proxies for shares subject to the order may not be voted to facilitate the sale. Although Amundi US may hold shares on a company's record date, if the shares are sold prior to the meeting date the Group may decide not to vote those shares.

# Recordkeeping

The Proxy Coordinator shall ensure that Amundi US' proxy voting service:

- Retains a copy of each proxy statement received (unless the proxy statement is available from the SEC's Electronic Data Gathering, Analysis, and Retrieval (EDGAR) system);
- Retains a record of the vote cast;
- Prepares Form N-PX for filing on behalf of each client that is a registered investment company; and
- Is able to promptly provide Amundi US with a copy of the voting record upon its request.

PIONEER INVESTMENTS	Donnelley Financial	VDI-W10-PF-0166 LSW rupag0an	01-Oct-2024 17:21 EST	844673 ITEM8 19	2*
<b>ANNUAL REPORT (FUNDS</b>	None	ICB		XHT ESS	0C
				Page 1 of	f 1

The Proxy Coordinator shall ensure that for those votes that may require additional documentation (i.e. conflicts of interest, exception votes and case-by-case votes) the following records are maintained:

- A record memorializing the basis for each referral vote cast;
- A copy of any document created by Amundi US that was material in making the decision on how to vote the subject proxy;
- A copy of any recommendation or analysis furnished by the proxy voting service; and
- A copy of any conflict notice, conflict consent or any other written communication (including emails or other electronic communications) to or from the client (or in the case of an employee benefit plan, the plan's trustee or other fiduciaries) regarding the subject proxy vote cast by, or the vote recommendation of, Amundi US.

Amundi US shall maintain the above records in the client's file in accordance with applicable regulations.

Copies of this policy, and copies of records related to this policy shall be kept in accordance with Amundi US' Books and Records Policy. This policy and procedure shall be periodically reviewed and updated consistent with the requirements and standards established by Amundi US.

## **Escalation and Management Reporting**

#### Escalation

It is each associate's responsibility to contact his or her business unit head, the Proxy Coordinator, a member of the Proxy Voting Oversight Group or Amundi US' Chief Compliance Officer if he or she becomes aware of any possible noncompliance with this policy.

# **Management Reporting**

Reporting is done to senior leadership on an as needed basis.

# Training

Amundi US will conduct periodic training regarding proxy voting and this policy. It is the responsibility of the business line policy owner and the applicable Compliance Department to coordinate and conduct such training.

				200G=i4s8g&G3jam
PIONEER INVESTMENTS	Donnelley Financial	VDI-W10-PF-0166 LSW ru	bag0an 01-Oct-2024 17:21 EST	844673 ITEM8 20 2*
<b>ANNUAL REPORT (FUNDS</b>	None	ICB		XHT ESS OC
				Page 1 of 1

# **Review and Approval**

# Review

This Policy must be reviewed and validated annually (12-months) by the Policy Contact or designee, in conjunction with the Policy Owner and relevant stakeholders.

# Approval

Material Updates to this Policy must be approved by the Pioneer Funds' Board of Trustees and/or US Compliance Committee, as necessary.

# **Related regulations**

- Rule 30b1-4, Rule 31a1-3, and Rule 38a-1 under the Investment Company Act of 1940
- Rule 206(4)-6 and Rule 204-2 under the Investment Advisers Act of 1940
- Form N-1A
- Form N-PX

Item 10. REMUNERATION PAID TO DIRECTORS, OFFICERS, AND OTHERS OF OPEN-END MANAGEMENT INVESTMENT COMPANIES. (Unaudited)

Each Board Member also serves as a Board Member of other Funds in the Pioneer Family of Funds complex. Annual retainer fees and attendance fees are allocated to each Fund based on net assets. Trustees' fees paid by the Fund are within Item 7. Statement of Operations as Trustees' fees and expenses.

# Item 11. STATEMENT REGARDING BASIS FOR APPROVAL OF INVESMENT ADVISORY CONTRACT. (Unaudited) N/A

# ITEM 12. DISCLOSURE OF PROXY VOTING POLICIES AND PROCEDURES FOR CLOSED-END MANAGEMENT INVESTMENT COMPANIES. (Unaudited)

A closed-end management investment company that is filing an annual report on this Form N-CSR must, unless it invests exclusively in non-voting securities, describe the policies and procedures that it uses to determine how to vote proxies relating to portfolio securities, including the procedures that the company uses when a vote presents a conflict between the interests of its shareholders, on the one hand, and those of the company's investment adviser; principal underwriter; or any affiliated person (as defined in Section 2(a)(3) of the Investment Company Act of 1940 (15 U.S.C. 80a-2(a)(3)) and the rules thereunder) of the company, its investment adviser, or its principal underwriter, on the other. Include any policies and procedures of the company's investment adviser, or any other third party, that the company uses, or that are used on the company's behalf, to determine how to vote proxies relating to portfolio securities.

Not applicable to open-end management investment companies.

# ITEM 13. PORTFOLIO MANAGERS OF CLOSED-END MANAGEMENT INVESTMENT COMPANIES.

(a) If the registrant is a closed-end management investment company that is filing an annual report on this Form N-CSR, provide the following information:

(1) State the name, title, and length of service of the person or persons employed by or associated with the registrant or an investment adviser of the registrant who are primarily responsible for the day-to-day management of the registrant's portfolio ("Portfolio Manager"). Also state each Portfolio Manager's business experience during the past 5 years.

				200G=i4s8g&GDW2DD	
PIONEER INVESTMENTS	Donnelley Financial	VDI-W10-PF-0166 LSW rupag0an	01-Oct-2024 17:21 EST	844673 ITEM8 21	3*
<b>ANNUAL REPORT (FUNDS</b>	None	ICB		XHT ESS	00
				Page 1 of	1

Not applicable to open-end management investment companies.

# ITEM 14. PURCHASES OF EQUITY SECURITIES BY CLOSED-END MANAGEMENT INVESTMENT COMPANY AND AFFILIATED PURCHASERS.

(a) If the registrant is a closed-end management investment company, in the following tabular format, provide the information specified in paragraph (b) of this Item with respect to any purchase made by or on behalf of the registrant or any affiliated purchaser, as defined in Rule 10b-18(a)(3) under the Exchange Act (17 CFR 240.10b-18(a)(3)), of shares or other units of any class of the registrant's equity securities that is registered by the registrant pursuant to Section 12 of the Exchange Act (15 U.S.C. 781).

Not applicable to open-end management investment companies.

### ITEM 15. SUBMISSION OF MATTERS TO A VOTE OF SECURITY HOLDERS.

Describe any material changes to the procedures by which shareholders may recommend nominees to the registrant's board of directors, where those changes were implemented after the registrant last provided disclosure in response to the requirements of Item 407(c)(2)(iv) of Regulation S-R(17 CFR 229.407)(as required by Item 22(b)(15)) of Schedule 14A (17 CFR 240.14a-101), or this Item.

There have been no material changes to the procedures by which the shareholders may recommend nominees to the registrant's board of directors since the registrant last provided disclosure in response to the requirements of Item 407(c)(2)(iv) of Regulation S-R of Schedule 14(A) in its definitive proxy statement, or this item.

# ITEM 16. CONTROLS AND PROCEDURES.

(a) Disclose the conclusions of the registrant's principal executive and principal financials officers, or persons performing similar functions, regarding the effectiveness of the registrant's disclosure controls and procedures (as defined in Rule 30a-3(c) under the Act (17 CFR 270.30a-3(c))) as of a date within 90 days of the filing date of the report that includes the disclosure required by this paragraph, based on the evaluation of these controls and procedures required by Rule 30a-3(b) under the Act (17 CFR 270.30(a)-3(b) and Rules 13a-15(b) or 15d-15(b) under the Exchange Act (17 CFR 240.13a-15(b) or 240.15d-15(b)).

The registrant's principal executive officer and principal financial officer have concluded that the registrant's disclosure controls and procedures are effective based on the evaluation of these controls and procedures as of a date within 90 days of the filing date of this report.

(b) Disclose any change in the registrant's internal control over financial reporting (as defined in Rule 30a-3(d) under the Act (17CFR 270.30a-3(d)) that occurred during the period covered by this report that has materially affected, or is reasonably likely to materially affect, the registrant's internal control over financial reporting.

There were no significant changes in the registrant's internal control over financial reporting that occurred during the period covered by this report that have materially affected, or are reasonably likely to materially affect, the registrant's internal control over financial reporting.

				200G=i4s8g&CpJXD5	
PIONEER INVESTMENTS	Donnelley Financial	VDI-W10-PF-0642 LSW gaikt0ap	01-Oct-2024 17:17 EST	844673 ITEM8 22	2*
<b>ANNUAL REPORT (FUNDS</b>	None	ICB		XHT ESS	0C

Page 1 of 1

Item 17. DISCLOSURE OF SECURITIES LENDING ACTIVITIES FOR CLOSED-END MANAGEMENT INVESTMENT COMPANIES.

(a) If the registrant is a closed-end management investment company, provide the following dollar amounts of income and compensation related to the securities lending activities of the registrant during its most recent fiscal year:

N/A

(1) Gross income from securities lending activities;

N/A

(2) All fees and/or compensation for each of the following securities lending activities and related services: any share of revenue generated by the securities lending program paid to the securities lending agent(s) (revenue split); fees paid for cash collateral management services (including fees deducted from a pooled cash collateral reinvestment vehicle) that are not included in the revenue split; administrative fees that are not included in the revenue split; fees for indemnification that are not included in the revenue split; rebates paid to borrowers; and any other fees relating to the securities lending program that are not included in the revenue split, including a description of those other fees;

N/A

(3) The aggregate fees/compensation disclosed pursuant to paragraph (2); and

N/A

(4) Net income from securities lending activities (i.e., the dollar amount in paragraph (1) minus the dollar amount in paragraph (3)).

If a fee for a service is included in the revenue split, state that the fee is included in the revenue split.

N/A

(b) If the registrant is a closed-end management investment company, describe the services provided to the registrant by the securities lending agent in the registrants most recent fiscal year.

N/A

Item 18. RECOVERY OF ERRONEOUSLY AWARDED COMPENSATION.

N/A

ITEM 19. EXHIBITS.

(a) File the exhibits listed below as part of this Form. Letter or number the exhibits in the sequence indicated.

(1) Any code of ethics, or amendment thereto, that is the subject of the disclosure required by Item 2, to the extent that the registrant intends to satisfy the Item 2 requirements through filing of an exhibit.

(2) A separate certification for each principal executive officer and principal financial officer of the registrant as required by Rule 30a-2(a) under the Act (17 CFR 270.30a-2(a)), exactly as set forth below:

Filed herewith.

# 200G=i4s8g&Crc@DE

PIONEER INVESTMENTS	Donnelley Financial	VDI-W10-PF-0642 LSW gaikt0ap	01-Oct-2024 17:17 EST	844673 ITEM8 23	2*
<b>ANNUAL REPORT (FUNDS</b>	None	ICB		XHT ESS	0C
				Page 1 of	1

(b) Certifications pursuant to Rule 30a-2(b) under the 1940 Act and Section 906 of the Sarbanes-Oxley Act of 2002 are attached hereto.

(3) Not applicable.

(4) Registrant's Independent Public Accountant, attached as Exhibit 99.ACCT.

				200G=i4s8g%%g7Wm+	
PIONEER INVESTMENTS	Donnelley Financial	VDI-W10-PF-0613 LSW jadhsapn	01-Oct-2024 16:47 EST	844673 SIG 1	3*
ANNUAL REPORT (FUNDS	None	ICB		XHT ESS	0C

# SIGNATURES

Page 1 of 1

# [See General Instruction F]

Pursuant to the requirements of the Securities Exchange Act of 1934 and the Investment Company Act of 1940, the registrant has duly caused this report to be signed on its behalf by the undersigned, thereunto duly authorized.

(Registrant) Pioneer Series Trust IV

By (Signature and Title)\* /s/ Lisa M. Jones Lisa M. Jones, Principal Executive Officer

Date October 8, 2024

Pursuant to the requirements of the Securities Exchange Act of 1934 and the Investment Company Act of 1940, this report has been signed below by the following persons on behalf of the registrant and in the capacities and on the dates indicated.

By (Signature and Title)\* /s/ Lisa M. Jones Lisa M. Jones, Principal Executive Officer

Date October 8, 2024

By (Signature and Title)\* /s/ Anthony J. Koenig, Jr. Anthony J. Koenig, Jr., Principal Financial Officer

Date October 8, 2024

\* Print the name and title of each signing officer under his or her signature.

# CODE OF ETHICS FOR

### SENIOR OFFICERS

### POLICY

This Code of Ethics for Senior Officers (this "Code") sets forth the policies, practices and values expected to be exhibited by Senior Officers of the Pioneer Funds (collectively, the "Funds" and each, a "Fund"). This Code does not apply generally to officers and employees of service providers to the Funds, including Amundi Asset Management US, Inc., and Amundi Distributor US, Inc. (collectively, "Amundi US"), unless such officers and employees are also Senior Officers.

The term "Senior Officers" shall mean the principal executive officer, principal financial officer, principal accounting officer and controller of the Funds, although one person may occupy more than one such office. Each Senior Officer is identified by title in Exhibit A to this Code.

The Chief Compliance Officer ("CCO") of the Pioneer Funds is primarily responsible for implementing and monitoring compliance with this Code, subject to the overall supervision of the Board of Trustees of the Funds (the "Board"). The CCO has the authority to interpret this Code and its applicability to particular situations. Any questions about this Code should be directed to the CCO or his or her designee.

#### PURPOSE

The purposes of this Code are to:

- Promote honest and ethical conduct, including the ethical handling of actual or apparent conflicts of interest between personal and professional relationships;
- Promote full, fair, accurate, timely and understandable disclosure in reports and documents that the Fund files with, or submits to, the Securities and Exchange Commission ("SEC") and in other public communications made by the Fund;

1

Last revised January 2021

Page 1 of 1

				200G=i4s8g&3C5WoC	
PIONEER INVESTMENTS	Donnelley Financial	VDI-W10-PF-0613 24.08.20.0 LSW jadhsapn	01-Oct-2024 17:01 EST	844673 EX99_CODE 2	4*
<b>ANNUAL REPORT (FUNDS</b>	None	ICB		HTM ESS	00

- Promote compliance with applicable laws and governmental rules and regulations;
- Promote the prompt internal reporting of violations of the Code to an appropriate person or persons identified in the Code; and
- Establish accountability for adherence to the Code.

Each Senior Officer should adhere to a high standard of business ethics and should be sensitive to situations that may give rise to actual as well as apparent conflicts of interest.

#### **RESPONSIBILITIES OF SENIOR OFFICERS**

#### Conflicts of Interest

A "conflict of interest" occurs when a Senior Officer's private interests interfere in any way – or even appear to interfere – with the interests of or his/her service to a Fund. A conflict can arise when a Senior Officer takes actions or has interests that may make it difficult to perform his or her Fund work objectively and effectively. Conflicts of interest also arise when a Senior Officer or a member of his/her family receives improper personal benefits as a result of the Senior Officer's position with the Fund.

Certain conflicts of interest arise out of the relationships between Senior Officers and the Fund and already are subject to conflict of interest provisions in the Investment Company Act of 1940, as amended (the "ICA"), and the Investment Advisers Act of 1940, as amended (the "IAA"). For example, Senior Officers may not individually engage in certain transactions (such as the purchase or sale of securities or other property) with the Funds because of their status as "affiliated persons" of the Funds. The Fund's and Amundi US' compliance programs and procedures are designed to prevent, or identify and correct, violations of these provisions. This Code does not, and is not intended to, repeat or replace such policies and procedures, and such conflicts fall outside of the parameters of this Code.

Although typically not presenting an opportunity for improper personal benefit, conflicts arise as a result of the contractual relationship between the Fund and Amundi US because the Senior Officers are officers or employees of both. As a result, this Code recognizes that Senior Officers will, in the normal course of their duties (whether formally for a Fund or for Amundi US, or for both), be involved in establishing policies and implementing decisions that will have different effects on Amundi US and the Fund. The participation of Senior Officers in such activities is inherent in the contractual relationship between a Fund and Amundi US and is consistent with the performance by the Senior Officers of their duties as officers of the Fund and, if addressed in conformity with the provisions of the ICA and the IAA, will be deemed to have been handled ethically. In addition, it is recognized by the Board that Senior Officers may also be officers of investment companies other than the Pioneer Funds.

Other conflicts of interest are covered by this Code, even if such conflicts of interest are not subject to provisions of the ICA or the IAA. In reading the following examples of conflicts of interest under this Code, Senior Officers should keep in mind that such a list cannot ever be exhaustive or cover every possible scenario. It follows that the overarching principle is that the personal interest of a Senior Officer should not be placed improperly before the interest of a Fund.

2

Last revised January 2021

Page 1 of 1

# PIONEER INVESTMENTS Donnelley Financial VDI-W10-PF-0613 VSW jadhsapn O1-Oct-2024 17:02 EST 844673 EX99\_CODE 3 ANNUAL REPORT (FUNDS None ICB HTM ESS

Each Senior Officer must:

- Not use his or her personal influence or personal relationships improperly to influence investment decisions or financial reporting by a Fund whereby the Senior Officer would benefit personally to the detriment of the Fund;
- Not cause a Fund to take action, or fail to take action, for the individual personal benefit of the Senior Officer rather than the benefit of the Fund; and
- Report at least annually any affiliations or other relationships that give rise to conflicts of interest.

Any material conflict of interest situation should be approved by the CCO, his or her designee or the Board. Examples of these include:

- Service as a director on the board of any public or private company;
- The receipt of any gift with a value in excess of an amount established from time to time by Amundi US' Business Gift and Entertainment Policy from any single non-relative person or entity. Customary business lunches, dinners and entertainment at which both the Senior Officer and the giver are present, and promotional items of insignificant value are exempt from this prohibition;
- The receipt of any entertainment from any company with which a Fund has current or prospective business dealings unless such entertainment is business-related, reasonable in cost, appropriate as to time and place, and not so frequent as to raise any question of impropriety;
- Any ownership interest in, or any consulting or employment relationship with, any of a Fund's service providers other than its investment adviser, principal underwriter, administrator or any affiliated person thereof; and
- A direct or indirect financial interest in commissions, transaction charges or spreads paid by a Fund for effecting portfolio transactions or for selling or redeeming shares other than an interest arising from the Senior Officer's employment, such as compensation or equity ownership.

#### **Corporate Opportunities**

Senior Officers may not (a) take for themselves personally opportunities that are discovered through the use of a Fund's property, information or position; (b) use a Fund's property, information, or position for personal gain; or (c) compete with a Fund. Senior Officers owe a duty to the Funds to advance their legitimate interests when the opportunity to do so arises.

3

Last revised January 2021

00

Page 1 of 1

				200G=i4s8g&hMC4GF	1
PIONEER INVESTMENTS	Donnelley Financial	VDI-W10-PF-0642 LSW gaikt0ap	01-Oct-2024 17:56 EST	844673 EX99_CODE 4 5*	-
<b>ANNUAL REPORT (FUNDS</b>	None	ICB		HTM ESS OC	;
				Page 1 of 1	•

Confidentiality

Senior Officers should maintain the confidentiality of information entrusted to them by the Funds, except when disclosure is authorized or legally mandated. Confidential information includes all non-public information that might be of use to competitors, or harmful to the Funds, if disclosed.

Fair dealing with Fund shareholders, suppliers, and competitors

Senior Officers should endeavor to deal fairly with the Funds' shareholders, suppliers, and competitors. Senior Officers should not take unfair advantage of anyone through manipulation, concealment, abuse of privileged information, misrepresentation of material facts, or any other unfair-dealing practice. Senior Officers should not knowingly misrepresent or cause others to misrepresent facts about a Fund to others, whether within or outside the Fund, including to the Board, the Funds' auditors or to governmental regulators and self-regulatory organizations.

#### Compliance with Law

Each Senior Officer must not knowingly violate any law, rule and regulation applicable to his or her activities as an officer of the Funds. In addition, Senior Officers are responsible for understanding and promoting compliance with the laws, rules and regulations applicable to his or her particular position and by persons under the Senior Officer's supervision. Senior Officers should endeavor to comply not only with the letter of the law, but also with the spirit of the law.

#### Disclosure

Each Senior Officer should familiarize himself or herself with the disclosure requirements generally applicable to the Funds. Each Senior Officer should, to the extent appropriate within his or her area of responsibility, consult with other officers of the Funds and Amundi US with the goal of promoting full, fair, accurate, timely and understandable disclosure in the reports and documents a Fund files with, or submits to, the SEC and in other public communications made by the Funds.

#### INITIAL AND ANNUAL CERTIFICATIONS

Upon becoming a Senior Officer the Senior Officer is required to certify that he or she has received, read, and understands this Code. On an annual basis, each Senior Officer must certify that he or she has complied with all of the applicable requirements of this Code.

#### ADMINISTRATION AND ENFORCEMENT OF THE CODE

#### Report of Violations

Amundi US relies on each Senior Officer to report promptly if he or she knows of any conduct by a Senior Officer in violation of this Code. All violations or suspected violations of this Code must be reported to the CCO or a member of Amundi US' Legal and Compliance Department. Failure to do so is itself a violation of this Code.

4

Last revised January 2021

				200G=i4s8g&3JWGoU
PIONEER INVESTMENTS	Donnelley Financial	VDI-W10-PF-0613 LSW jadhsapn	01-0ct-2024 17:02 EST	844673 EX99_CODE 5 4*
<b>ANNUAL REPORT (FUNDS</b>	None	ICB		HTM ESS 0C
				Page 1 of 1

#### Investigation of Violations

Upon notification of a violation or suspected violation, the CCO or other members of Amundi US' Compliance Department will take all appropriate action to investigate the potential violation reported. If, after such investigation, the CCO believes that no violation has occurred, the CCO and Compliance Department is not required to take no further action. Any matter the CCO believes is a violation will be reported to the Independent Trustees. If the Independent Trustees concur that a violation has occurred, they will inform and make a recommendation to the full Board. The Board shall be responsible for determining appropriate action. The Funds, their officers and employees, will not retaliate against any Senior Officer for reports of potential violations that are made in good faith and without malicious intent.

The CCO or his or her designee is responsible for applying this Code to specific situations in which questions are presented under it and has the authority to interpret this Code in any particular situation. The CCO or his or her designee shall make inquiries regarding any potential conflict of interest.

#### Violations and Sanctions

Compliance with this Code is expected and violations of its provisions will be taken seriously and could result in disciplinary action. In response to violations of the Code, the Board may impose such sanctions as it deems appropriate within the scope of its authority over Senior Officers, including termination as an officer of the Funds.

#### Waivers from the Code

The Independent Trustees will consider any approval or waiver sought by any Senior Officer.

The Independent Trustees will be responsible for granting waivers, as appropriate. Any change to or waiver of this Code will, to the extent required, be disclosed as provided by SEC rules.

#### OTHER POLICIES AND PROCEDURES

This Code shall be the sole Code of Ethics adopted by the Funds for purposes of Section 406 of the Sarbanes-Oxley Act and the rules and forms applicable to registered investment companies thereunder. The Funds' and Amundi US' Codes of Ethics under Rule 17j-1 under the ICA and Rule 204A-1 of the IAA are separate requirements applying to the Senior Officers and others, and are not a part of this Code. To the extent any other policies and procedures of the Funds or Amundi US overlap or conflict with the provisions of the Code, they are superseded by this Code.

#### SCOPE OF RESPONSIBILITIES

A Senior Officer's responsibilities under this Code are limited to Fund matters over which the Senior Officer has direct responsibility or control, matters in which the Senior Officer routinely participates, and matters with which the Senior Officer is otherwise involved. In addition, a Senior Officer is responsible for matters of which the Senior Officer has actual knowledge.

5

Last revised January 2021

				200G=i4s8g&3M68G!		
PIONEER INVESTMENTS	Donnelley Financial	VDI-W10-PF-0613 LSW jadhsapn	01-Oct-2024 17:02 EST	844673 EX99	CODE 6	4*
<b>ANNUAL REPORT (FUNDS</b>	None	ICB			HTM ESS	0C
					Page 1 of	1

#### AMENDMENTS

This Code other than Exhibit A may not be amended except in a writing that is specifically approved or ratified by a majority vote of the Board, including a majority of the Independent Trustees.

#### CONFIDENTIALITY

All reports and records prepared or maintained pursuant to this Code will be considered confidential and shall be maintained and protected accordingly. Except as otherwise required by law or this Code, such matters shall not be disclosed to anyone other than the Board and their counsel, or to Amundi US' Legal and Compliance Department.

#### INTERNAL USE

This Code is intended solely for the internal use by the Funds and does not constitute an admission, by or on behalf of any Fund, as to any fact, circumstance, or legal conclusion.

6

Last revised January 2021

## 

PIONEER INVESTMENTS	Donnelley Financial	VDI-W10-PF-0613 LSW jadhsapn	01-Oct-2024 17:02 EST	844673 EX99_CODE 7	4*
<b>ANNUAL REPORT (FUNDS</b>	None	ICB		HTM ESS	0C
				Page 1 of	1

EXHIBIT A – SENIOR OFFICERS OF THE PIONEER FUNDS (EFFECTIVE AS OF AUGUST 14, 2008)

President (Principal Executive Officer)

Treasurer (Principal Financial Officer)

Code of Ethics for Senior Officers

### PIONEER INVESTMENTS Donnelley Financial VDI-W10-PF-0166 24.06.20.0 LSW rupag0an 01-Oct-2024 17:31 EST 844673 EX99\_CERT 1 3\* ANNUAL REPORT (FUNDS None ICB HTM ESS 0C

### CERTIFICATION PURSUANT TO RULE 30a-2(a)

Page 1 of 1

UNDER THE 1940 ACT AND SECTION 302

#### OF THE SARBANES-OXLEY ACT OF 2002

I, Lisa M. Jones, certify that:

1. I have reviewed this report on Form N-CSR of Pioneer Series Trust IV;

2. Based on my knowledge, this report does not contain any untrue statement of a material fact or omit to state a material fact necessary to make the statements made, in light of the circumstances under which such statements were made, not misleading with respect to the period covered by this report;

3. Based on my knowledge, the financial statements, and other financial information included in this report, fairly present in all material respects the financial condition, results of operations, changes in net assets, and cash flows (if the financial statements are required to include a statement of cash flows) of the registrant as of, and for, the periods presented in this report;

4. The registrant's other certifying officer and I are responsible for establishing and maintaining disclosure controls and procedures (as defined in Rule 30a-3(c) under the Investment Company Act of 1940) and internal control over financial reporting (as defined in Rule 30a-3(d) under the Investment Company Act of 1940) for the registrant and have:

a. Designed such disclosure controls and procedures, or caused such disclosure controls and procedures to be designed under our supervision, to ensure that material information relating to the registrant, including its consolidated subsidiaries, is made known to us by others within those entities, particularly during the period in which this report is being prepared;

b. Designed such internal control over financial reporting, or caused such internal control over financial reporting to be designed under our supervision, to provide reasonable assurance regarding the reliability of financial reporting and the preparation of financial statements for external purposes in accordance with generally accepted accounting principles;

c. Evaluated the effectiveness of the registrant's disclosure controls and procedures and presented in this report our conclusions about the effectiveness of the disclosure controls and procedures, as of a date within 90 days prior to the filing date of this report based on such evaluation; and

d. Disclosed in this report any change in the registrants internal control over financial reporting that occurred during the period covered by this report that has materially affected, or is reasonably likely to materially affect, the registrants internal control over financial reporting; and

5. The registrants other certifying officer and I have disclosed to the registrant's auditors and the audit committee of the registrant's board of directors (or persons performing the equivalent functions):

a. All significant deficiencies in the design or operation of internal controls over financial reporting which are reasonably likely to adversely affect the registrant's ability to record, process, summarize, and report financial information; and

b. Any fraud, whether or not material, that involves management or other employees who have a significant role in the registrant's internal control over financial reporting.

Date: October 8, 2024

/s/ Lisa M. Jones

Lisa M. Jones

Principal Executive Officer

#### **PIONEER INVESTMENTS** <sup>YF-0166</sup> LSW rupag0an 844673 EX99 **Donnelley Financial** 01-Oct-2024 17:31 EST **ANNUAL REPORT (FUNDS** HTM ESS None ICB 0C

### CERTIFICATION PURSUANT TO RULE 30a-2(a)

UNDER THE 1940 ACT AND SECTION 302

#### OF THE SARBANES-OXLEY ACT OF 2002

I, Anthony J. Koenig, Jr., certify that:

1. I have reviewed this report on Form N-CSR of Pioneer Series Trust IV;

2. Based on my knowledge, this report does not contain any untrue statement of a material fact or omit to state a material fact necessary to make the statements made, in light of the circumstances under which such statements were made, not misleading with respect to the period covered by this report;

3. Based on my knowledge, the financial statements, and other financial information included in this report, fairly present in all material respects the financial condition, results of operations, changes in net assets, and cash flows (if the financial statements are required to include a statement of cash flows) of the registrant as of, and for, the periods presented in this report;

4. The registrants other certifying officer and I are responsible for establishing and maintaining disclosure controls and procedures (as defined in Rule 30a-3(c) under the Investment Company Act of 1940) and internal control over financial reporting (as defined in Rule 30a-3(d) under the Investment Company Act of 1940) for the registrant and have:

a. Designed such disclosure controls and procedures, or caused such disclosure controls and procedures to be designed under our supervision, to ensure that material information relating to the registrant, including its consolidated subsidiaries, is made known to us by others within those entities, particularly during the period in which this report is being prepared;

b. Designed such internal control over financial reporting, or caused such internal control over financial reporting to be designed under our supervision, to provide reasonable assurance regarding the reliability of financial reporting and the preparation of financial statements for external purposes in accordance with generally accepted accounting principles;

c. Evaluated the effectiveness of the registrant's disclosure controls and procedures and presented in this report our conclusions about the effectiveness of the disclosure controls and procedures, as of a date within 90 days prior to the filing date of this report based on such evaluation: and

d. Disclosed in this report any change in the registrants internal control over financial reporting that occurred during the period covered by this report that has materially affected, or is reasonably likely to materially affect, the registrants internal control over financial reporting; and

5. The registrants other certifying officer and I have disclosed to the registrant's auditors and the audit committee of the registrant's board of directors (or persons performing the equivalent functions):

a. All significant deficiencies in the design or operation of internal controls over financial reporting which are reasonably likely to adversely affect the registrant's ability to record, process, summarize, and report financial information; and

b. Any fraud, whether or not material, that involves management or other employees who have a significant role in the registrant's internal control over financial reporting.

Date: October 8, 2024

/s/ Anthony J. Koenig, Jr.

Anthony J. Koenig, Jr.

Principal Financial Officer

Page 1 of 1

0C

CERTIFICATION PURSUANT TO

18 U.S.C. SECTION 1350,

AS ADOPTED PURSUANT TO

#### SECTION 906 OF THE SARBANES-OXLEY

ACT OF 2002

I, Lisa M. Jones, certify that, to the best of my knowledge:

1. The Form N-CSR (the Report) of Pioneer Series Trust IV fully complies for the period covered by the Report with the requirements of Section 13(a) or 15 (d), as applicable, of the Securities Exchange Act of 1934; and

2. The information contained in the Report fairly presents, in all material respects, the financial condition and results of the operations of the Trust.

Date: October 8, 2024

/s/ Lisa M. Jones

Lisa M. Jones

Principal Executive Officer

This certification is being furnished pursuant to Rule 30a-2(b) under the Investment Company Act of 1940, as amended, and 18 U.S.C. section 1350 and is not being filed as part of the Report with the Securities and Exchange Commission.

A signed original of this written statement required by section 906 has been provided to the Trust and will be retained by the Trust and furnished to the Securities Exchange Commission or its staff upon request.

HTM ESS OC Page 1 of 1

### CERTIFICATION PURSUANT TO

18 U.S.C. SECTION 1350,

AS ADOPTED PURSUANT TO

#### SECTION 906 OF THE SARBANES-OXLEY

#### ACT OF 2002

I, Anthony J. Koenig, Jr., certify that, to the best of my knowledge:

1. The Form N-CSR (the Report) of Pioneer Series Trust IV fully complies for the period covered by the Report with the requirements of Section 13(a) or 15 (d), as applicable, of the Securities Exchange Act of 1934; and

2. The information contained in the Report fairly presents, in all material respects, the financial condition and results of the operations of the Trust.

Date: October 8, 2024

/s/ Anthony J. Koenig, Jr.

Anthony J. Koenig, Jr.

Principal Financial Officer

This certification is being furnished pursuant to Rule 30a-2(b) under the Investment Company Act of 1940, as amended, and 18 U.S.C. section 1350 and is not being filed as part of the Report with the Securities and Exchange Commission.

A signed original of this written statement required by section 906 has been provided to the Trust and will be retained by the Trust and furnished to the Securities Exchange Commission or its staff upon request.

				200G=i4s8h8aC1goT
PIONEER INVESTMENTS	Donnelley Financial	VDI-W10-PF-0381 LSW vijas2dc	02-Oct-2024 14:20 EST	844673 EX99_ACCT 1 4*
<b>ANNUAL REPORT (FUNDS</b>	None	ICB		HTM ESS OC
				Page 1 of 1

#### Change in auditor:

On March 25, 2024, Ernst & Young LLP (the "Prior Auditor") resigned as the independent registered public accounting firm of Pioneer Series Trust IV due to the independence considerations resulting from a change of the independent registered public accounting firm of a related party. The Prior Auditor's reports on the financial statements of the Trust for the past two fiscal years, the years ended July 31, 2023 and July 31, 2022, and Amundi Climate Transition Core Bond Fund prior Auditor's reports on the financial statements of the Fund for the period from December 15, 2022 (commencement of operations) through July 31, 2023, did not contain an adverse opinion or disclaimer of opinion, and were not qualified or modified as to uncertainty, audit scope or accounting principles.

During the last two fiscal year-ends and the subsequent interim period through March 25, 2024, there were no (1) disagreements with the Prior Auditor on any matter of accounting principles or practices, financial statement disclosure, or auditing scope or procedure, which disagreements, if not resolved to the Prior Auditor's satisfaction, would have caused it to make reference to that matter in connection with its reports on the Trust's financial statements for such periods; or (2) "reportable events" related to the Trust, as that term is defined in Item 304 (a)(1)(v) of Regulation S-K under the Securities Exchange Act of 1934.

The Board requested that the Prior Auditor address a letter to the U.S. Securities and Exchange Commission stating whether or not it agrees with the above statements. A copy of such letter, is attached as Attachment A.

On March 25, 2024, the Audit Committee of the Board approved, and on March 25, 2024, the Board approved, Deloitte & Touche LLP as the independent registered accounting firm of the Trust for fiscal periods ending after March 25, 2024.

				200G=i4s8i3h=FeGΩ
PIONEER INVESTMENTS	Donnelley Financial	VDI-W10-PF-0679 24.08.20.0 LSW mohkm0dc	07-Oct-2024 10:14 EST	844673 EX99_ACCT 2 4*
<b>ANNUAL REPORT (FUNDS</b>	None	ICB		HTM ESS 0C
				Page 1 of 1

October 8, 2024

Securities and Exchange Commission 100 F Street, N. E. Washington, D.C. 20549

Ladies and Gentlemen:

We have read Form N-CSR dated October 8, 2024 of Pioneer Series Trust IV and are in agreement with the statements contained in paragraphs 1-2 under the caption "Additional Information (unaudited)" and the statement contained in paragraph 1 under the captions "Changes in Accountants". We have no basis to agree or disagree with other statements of the registrant contained therein.

We have also read the Exhibit "EX99\_ACCT" to Form N-CSR dated October 8, 2024, of Pioneer Series Trust IV and are in agreement with the statements contained in paragraphs 1-3 under the caption "Change in auditor". We have no basis to agree or disagree with other statements of the registrant contained therein.

Yours very truly,

/s/ Ernst & Young LLP

Boston, Massachusetts