Amundi Investment Institute

# Weekly Market Directions

3 May 2024



Trust must be earned



*"In the search for equity opportunities, Emerging Markets may offer appealing valuations and exposure to long-term growth opportunities".* 

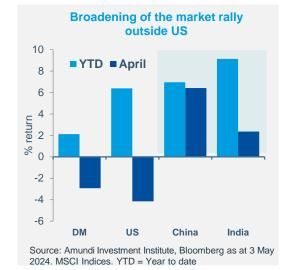
Monica Defend Head of Amundi Investment Institute

# Emerging markets are gaining interest

The latest market movements are indicating a broadening of the rally beyond developed markets.

Better growth prospects and valuations in emerging markets (EM) are supporting this move.

The case for long term EM investing is boosted by domestic consumption, rising incomes and exports.



The year to date performance of developed market (DM) equities including US has undoubtedly been strong, owing to resilient growth and positive sentiment around US tech.

However, in April, we saw a broadening of this rally to emerging markets (EM) with China posting positive performances and Indian equities continuing to deliver positive returns.

At a time of extreme valuations in some areas of Developed Market equities, EM equities may offer appealing valuations, positive growth premium compared to the developed world, exposure to domestic demand and long-term growth stories. The region remains divergent and calls for vigilance around country specific factors.

### Actionable ideas



**Emerging market equities** 

EM is home to many divergent regions and offers opportunities across Latin America (Brazil) and Asia (India, Indonesia) with attractive earnings prospects.

## -

#### India equities

India is a long-term story supported by structural factors, domestic demand, and stable policymaking that should continue to offer opportunities in 2024 and beyond.

#### This week at a glance

Stocks were impacted by the earnings season as US and Japanese markets rose. The yen was also up for the week as authorities intervened to support the currency. In contrast, bond yields declined owing to a lesshawkish Fed, while oil prices also fell amid rising US crude inventories.



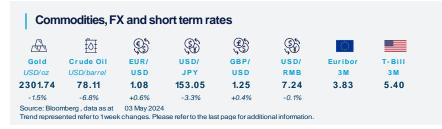
Ι		2YR		10YR	
Government bond yields 2 and 10 years government bond yields and 1 week change	US	4.82	•	4.51	•
	Germany	2.92	▼	2.49	▼
	France	3.00	▼	2.97	▼
	Italy	3.40	▼	3.81	▼
	UK	4.35	▼	4.22	▼
	Japan	0.29	▼	0.90	

Source: Bloomberg, data as at 03 May 2024

Key

Dates

Trend represented refer to 1 week changes. Please refer to the last page for additional information.



### Amundi Institute Macro Focus

#### Americas



## US consumer confidence falls to lowest level since July 2022.

In April, the Conference Board Consumer Confidence Index fell to 97 (down from 103.1 in March) versus consensus expectations of 104. This was likely due to the elevated inflation and a cooling labour market. Consumers are also worried about their families' financial situations over the next 6 months. This may hint at a reduction in discretionary spending in the coming months.

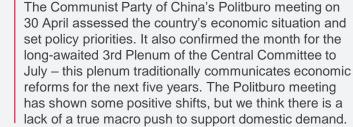
#### EZ economy performs above expectations in Q1.



Asia

Q1 GDP delivered positive surprises across the Eurozone (EZ). All the big 4 economies expanded at a faster-than-expected pace - Germany (0.2%, QoQ), France (0.2%), Italy (0.3%) and Spain (0.7%). The composition of growth was varied but domestic consumption may have been the main driver of growth, especially in France and Spain. In addition, external demand was a significant factor across the region.

## The April Politburo meeting doesn't change our view on China.



6 Mav

9 May

Indonesia GDP, EZ

PP

Bank of England rate, Mexico CPI



Japan trade, US consumer sentiment



#### **NOTES**

Page 2

#### Equity and bond markets (chart)

Source: Bloomberg. Markets are represented by the following indices: World Equities = MSCI AC World Index (USD) United States = S&P 500 (USD), Europe = Europe Stoxx 600 (EUR), Japan = TOPIX (YEN), Emerging Markets = MSCI Emerging (USD), Global Aggregate = Bloomberg Global Aggregate USD Euro Aggregate = Bloomberg Euro Aggregate (EUR), Emerging = JPM EMBI Global Diversified (USD)

All indices are calculated on spot prices and are gross of fees and taxation.

## Government bond yields (table), Commodities, FX and short term rates.

Source: Bloomberg, data as **3 May 2024**. The chart shows Global Bonds= Bloomberg Global Aggregate Bond Index, Global Equity = MSCI World. Both indexes are in local currency.

\*Diversification does not guarantee a profit or protect against a loss.

#### GLOSSARY

**Conference Board Consumer Confidence Index:** A tool to measure the optimism or pessimism of households about their financial situation.

CPI: Consumer price index, PPI: Producer Price Index.

**GDP:** Gross Domestic Product

Hawkish Fed: A bias towards tightening monetary policy

**IFO Business Climate Index** is an economic indicator that gauges the business sentiment in Germany

MoM: month over month growth, QoQ: quarter on quarter.

**Purchasing Managers' Indices (PMIs):** PMIs are economic indicators derived from monthly surveys of private sector companies. A reading above 50 indicates an improvement of the economic outlook, while a reading below 50 indicates a deterioration.

YoY: Year over year growth. YTD: Year to date.

# Discover <u>more insights</u> from the Amundi Investment Institute.

· 🕞 🛛 in 🎯



#### **IMPORTANT INFORMATION**

This document is solely for informational purposes.

This document does not constitute an offer to sell, a solicitation of an offer to buy, or a recommendation of any security or any other product or service. Any securities, products, or services referenced may not be registered for sale with the relevant authority in your jurisdiction and may not be regulated or supervised by any governmental or similar authority in your jurisdiction.

Any information contained in this document may only be used for your internal use, may not be reproduced or redisseminated in any form and may not be used as a basis for or a component of any financial instruments or products or indices.

Furthermore, nothing in this document is intended to provide tax, legal, or investment advice.

Unless otherwise stated, all information contained in this document is from Amundi Asset Management SAS and is as of 3 May 2024. Diversification does not guarantee a profit or protect against a loss. This document is provided on an "as is" basis and the user of this information assumes the entire risk of any use made of this information. Historical data and analysis should not be taken as an indication or guarantee of any future performance analysis, forecast or prediction. The views expressed regarding market and economic trends are those of the author and not necessarily Amundi Asset Management SAS and are subject to change at any time based on market and other conditions, and there can be no assurance that countries, markets or sectors will perform as expected. These views should not be relied upon as investment advice, a security recommendation, or as an indication of trading for any Amundi product.

Investment involves risks, including market, political, liquidity and currency risks.

Furthermore, in no event shall any person involved in the production of this document have any liability for any direct, indirect, special, incidental, punitive, consequential (including, without limitation, lost profits) or any other damages.

Date of first use: 6 May 2024.

Doc ID: 3556675

Document issued by Amundi Asset Management, "société par actions simplifiée"- SAS with a capital of €1,143,615,555 - Portfolio manager regulated by the AMF under number GP04000036 – Head office: 90-93 boulevard Pasteur – 75015 Paris – France – 437 574 452 RCS Paris – www.amundi.com

Photo credit: ©iStock/Getty Images Plus

MSCI Disclaimer available here

