Global Investment Views

MAY 2024



Trust must be earned

Searching for bright spots in a trickier phase

Recent inflation and growth data from the US indicates continued strength in the economy, leading us and various institutions including the IMF to revise up US growth. We see the current strong momentum to continue into Q2 but expect a deceleration in H2, without negative growth in any quarter. Data on the inflation side also points to stickier prices, with upside risks from the recent geopolitical escalation (oil). This opens a difficult phase for central banks such as the Fed for which we expect fewer rate cuts but higher uncertainty around policy actions. In addition, investors should assess the following factors:

- The dichotomy in US economy. Small business vulnerability to high rates vs large business resilience and the low income households fragility vs the high income strong consumption are key features of this cycle. Higher for longer rates will further increase these vulnerabilities. We still see the Fed cutting rates but at a slower pace, with a small risk of no cuts.
- Europe shows a clearer picture vs US allowing the ECB to start cutting earlier. Here as well we see slower rate cuts and also highlight that divergences in Central Bank actions will require FX to be closely monitored.
- Emerging markets offer bright spots to consider. Asian economies in particular prove overall much more resilient and more autonomous/driven by regional forces. India remains a bright spot and a structural growth story.
- Rising geopolitical risks will affect overall market visibility. With inflation risk in focus, geopolitics is increasingly relevant for oil prices, while demand for gold as a safe-haven diversifier could support the metal.



VINCENT MORTIER GROUP CIO



MATTEO GERMANO DEPUTY GROUP CIO



US inflation ticked up recently, but disinflation process should continue

Source: Amundi Investment Institute, Bloomberg, as on 29 April 2024. Supercore = Price of services ex-energy and housing.

Markets seem to have priced in much of the good news on resilient growth and slowing inflation, and there are risks to consider. Investors should focus on these bright spots that could provide better risk-return:

- In cross asset, we maintain a slightly constructive view on risk assets but focus on resilient market segments. US duration offers potential but we continue to diversify into Italian BTPs. On Japanese bonds, however, we are cautious. In our view, Euro high quality is the brightest spot in credit. We also like EM debt for carry, but we slightly reduced our stance as sticky EM inflation lowers the potential for further rates compression. In equities, we are positive on Japan and now also on the UK. We did some recalibration in EM towards our long term convictions. While we are positive on India, Indonesia and South Korea, we reduced the stance on Korea slightly but turned positive on Mexico.
- With an active duration stance overall, we have reduced our expectations of Fed rate cuts owing to strong US growth and inflation. However, rates volatility would remain high. There is good value in the short to intermediate portion of the US Treasury curve. In Europe, we are neutral on duration, positive on UK but cautious Japan. Selection is important in credit, leading us to maintain our preference for investment grade (IG) over high yield (HY), both in Europe and the US.
- In equities, there are signals of rotations within equity markets, that favour global equity approaches. We expect top-of-market earnings to decelerate in the US, supporting a catch-up of the rest of the market which should favour an equal weighted approach. In Europe, we stay balanced and slightly raised the tilt towards defensives through utilities. Overall, we are positive on industrials and consumer staples and cautious on tech and consumer discretionary (slightly less though).
- We are positive on EM, but recognise that sentiment in bonds is less supportive due to a delayed Fed pivot/fewer rate cuts). However, yields remain attractive and so is economic growth. In hard currency, we prefer HY over IG due to better valuations and carry. The EM universe offers plenty of opportunities even in equities. We choose to be more selective in favour of Brazil, Mexico, Indonesia, India and Korea (sightly less than before). But geopolitical risks present a major overhang.

As uncertainty on Fed policy and inflation fronts persists, we think bright spots can be found in attractivelypriced equities, and investment grade credit. EM bonds are attractive from a medium term perspective.

Overall risk sentiment

backdrop.



Changes vs previous month

- Cross asset: Recalibration in risky assets, with positive view on UK equities. Less constructive on EM bonds and oil.
- Equities: More constructive on global value.

Overall risk sentiment is a qualitative view towards risk assets (credit, equity, commodities) expressed by the various investment platforms and shared at the global investment committee (GIC) held **on 24 April 2024**. It reflects views over a one month horizon, from one GIC to the other. Our stance may be adjusted to reflect changes in the market and economic backdrop.

ECB= European Central Bank, DM= Developed Markets, EM = Emerging Markets, CBs = central banks, IG = investment grade, HY = high yield, BTPs = Italian government bonds, JBGs = Japanese government bonds. For other definitions see the last page of this document.

Three hot questions

What is your outlook for US and European growth?

We upgraded our US growth expectations from 1.8% to 2.3% for this year, but still see a deceleration in the second half. Inflation, which is key for the Fed's decisions, could be sticky and disinflation slower than anticipated. But the overall disinflationary trend is likely to continue, albeit inflation volatility will remain high. We think Fed rate cuts will be fewer in number (than expected before), starting in H2. But uncertainty is high as the central bank is keenly monitoring incoming data. In EZ, we lifted our growth forecasts for 2024 owing to better trade and domestic demand, with divergences across countries.

Investment Consequences

- Equities: Favour US equal weighted over market capweighted; positive Japan and the UK
- Close to neutral/positive US duration

How do you view the Q1 GDP growth data for China?

Q1 GDP growth at 5.3% (YoY) was definitely above our and market's expectations but this doesn't change our cautious outlook (a similar sharp jump was witnessed in 2023 reopening). Given this better Q1, we revised up our full-year forecast to 4.5% but lowered our Q2 growth expectations to take into account reversal of consumption growth. Deteriorating capacity utilisation signal underlying weaknesses in domestic demand and persistent excess capacity. In addition, housing markets is not showing signs of stabilization.

Investment Consequences

- Neutral on China govies and equities
- Cautious on CNH

Do you expect the rally in gold prices to continue this year?

Gold prices have been rising despite prospects of a delayed Fed pivot and expectations of fewer rate cuts. Although we may see a pause in the near term, the metal could benefit from near-term doubts over disinflation process, geopolitical tensions and fiscal profligacy of governments. Increasingly, as the world becomes more multipolar, governments and central banks would like to diversify away from the dollar and gold could benefit from that in the long run. On oil, geopolitical risks in the middle east are supportive but we think the upside is still limited, given ample spare capacity.

Investment Consequences

- Gold: 6M target upgraded to \$2,300/oz.
- Oil: 6M target \$85/bbl for Brent.

Europe is displaying a clearer picture with respect to continued disinflation vs the US, and hence this leaves room for the ECB to act before the Fed.

MONICA DEFEND HEAD OF AMUNDI INVESTMENT INSTITUTE



MULTI-ASSET

Recalibrate amid an evolving global economy

As the year progresses, we are getting more clarity on how economic growth and inflation are behaving in the developed world. Growth is resilient and inflation stalling but not resurging. Central banks are still expected to move towards cutting rates, albeit more cautiously. This backdrop is positive but is already priced in by the markets. Thus, investors should look across asset classes and within each region to adjust their stance and explore ideas offering robust risk-reward potential in Pan-Europe and EM.

In this economic environment, we turned slightly constructive on DM equities, mainly through the UK and our existing positive views on Japan, whereas we stay neutral on the US. UK markets should benefit from high dividend, low valuations and exposure to energy sector. In EM, we are positive on Asia. But we adjusted our views, becoming slightly less positive on South Korea and diversifying our stance in favour of Mexico.

Our stance on US duration remains positive. Yields have risen significantly since the start of the year amid market's assessment of Fed actions. We acknowledge this hawkish assessment but continue to believe that rate cuts would still materialise this year. The picture is slightly more clear in Europe where we stay constructive, and even on Italian BTPs we are positive. But on Japanese bonds risk-return profile appears asymmetric, leading us to remain negative. Japanese growth and inflation are main risks to monitor.

On the other hand, European IG credit remains a bright spot to us. This segment should benefit from better valuations vs HY, and a clearer path of monetary policy easing by the ECB. In EM bonds, while we remain positive, we think stickier inflation in the US may lead the Fed to reduce rates by a lower than expected amount. This may affect US dollar and returns from EM bonds in the near term.

USD may benefit from a move up in US yields and a spike in rates volatility. Thus we stay positive on dollar in short term and are no longer cautious on the currency against the yen. However, yen should do well against the CHF, and the regional FX EUR/GBP is likely to benefit from better carry. In addition, we are constructive on INR/CNH and BRL/EUR.

Hedging for US duration and geopolitical risks is crucial, and oil provides an attractive backdrop for the latter. But after the strong oil price movements this year, we slightly reduced our stance on the commodity.

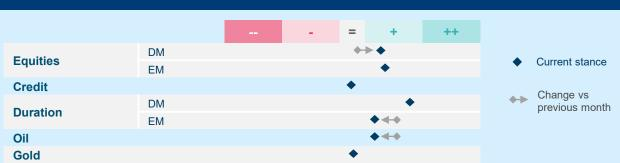
JOHN O'TOOLE HEAD OF MULTI-ASSET INVESTMENT SOLUTIONS

AUTHORS

FRANCESCO SANDRINI HEAD OF MULTI-ASSET

STRATEGIES

Amid better-thanexpected growth in developed markets, we keep a slightly positive risk stance, with a preference for equities over credit.



Source: Amundi. The table represents a cross-asset assessment on a three- to six-month horizon based on views expressed at the most recent global investment committee held on 24 April 2024. The outlook, changes in outlook and opinions on the asset class assessment reflect the expected direction (+/-) and the strength of the conviction (+/++). This assessment is subject to change and includes the effects of hedging components. FX = foreign exchange, BTP = Italian government bonds, BoJ = Bank of Japan, JGB = Japanese govt. bonds, BoE = Bank of England, NIRP =.Negative interest rate policy, DM = Developed markets, EM = Emerging markets. For other definitions and currency abbreviations see the last page.

Amundi Cross-Asset Convictions

FIXED INCOME

Bonds remain attractive on a medium-term horizon

The latest US inflation readings have led the markets to assess the relevance of 'higher for longer rates' narrative as the Fed shows signs of delaying rate cuts. This more nuanced picture, has made US policy actions difficult. Consequently, this is a time to be very active on duration, and monitor inflation carefully. Bond yields are still attractive from a medium to long term perspective. And given that we expect rate cuts in the US and EZ to materialize this year amid a backdrop of weak growth, bonds offer strong value amid continued disinflation. In risk assets, quality is the way to navigate this environment, and investors may explore yields in high grade segments in developed and emerging markets.

Global & European fixed income

- We believe EZ growth would be muted but slightly better than expected.
- This tricky situation calls for a flexible approach to duration. For now, our view is neutral overall, mainly through Europe. But we are positive UK.
- We like quality EU credit mainly through financials and subordinated debt. In HY, we are selective and becoming more cautious amid the recent spread tightening, in particular in low quality credit.

US fixed income

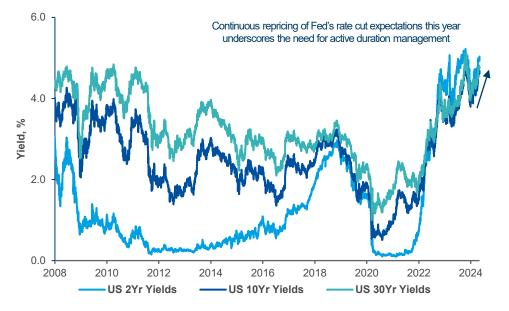
- Current nominal and real US rates levels support a positive duration stance with an active management approach to benefit from market movements.
- In corporate credit our preference is for IG vs HY.
 We are increasingly positive on shorter maturities amid flat credit curves. Sector wise, we prefer financials to non-financials.
- Securitised credit still offers long-term value, but we are selective after the recent strong performance.

EM bonds

- Sentiment has deteriorated a bit recently amid a more prudent Fed and its views on rate cuts. We remain positive on HC debt, while we are increasingly selective in LC.
- We continue to favour HY vs IG given the high carry.
- We like countries with good fundamentals, and those that are part of the global easing cycle such as Brazil, Mexico and Peru in LatAm. In Asia, Indian bonds should gain from inclusion in major benchmarks.

Current yield levels are appealing on a medium-term horizon

AUTHORS



Source: Amundi Investment Institute, Bloomberg as at 2 May 2024.

AMAURY D'ORSAY HEAD OF FIXED INCOME

YERLAN SYZDYKOV GLOBAL HEAD OF

GLOBAL HEAD OF EMERGING MARKETS

> MARCO PIRONDINI CIO OF US INVESTMENT MANAGEMENT

EQUITIES

Search for relative value in Europe and Emerging Markets

The rally this year has been led by optimism around tech and US large caps, and resilient growth so far. But stocks may see a breather now as the rally broadens towards other regions and segments. For instance, a slightly better growth outlook for Europe this year and more clarity on ECB rate cuts (vs the Fed), along with indications of bottoming out of the manufacturing sector could improve prospects for quality and value stocks in the region. However, earnings strength should be the key driver of future returns as valuations are full in select corners of the market. This is also true for Emerging Markets where country dynamics, geopolitical risks and inherent strength of the business models are all equally important criteria for us. Overall, we see opportunities in Asia (Japan, EM), US value and Europe.

European Equities

- We maintain a balanced view, combining exposure to defensive and quality cyclical businesses. In the former, we are positive on utilities and staples.
- In cyclicals, we like industrials and discretionary but believe there are opportunities to trim the view after price movements in the recent past. In financials, select insurers have attractive valuations.
- Finally, the appetite for price increases and margin strength are crucial factors.

Europe sees profit upgrades

US & Global Equities

- We expect narrowing earnings growth gap between top of the market megacaps and the broader market for this year. This leads us to be positive on an equal weighted approach and on value.
- In financials, we like large cap names that show low credit risks. In defensive, our approach goes beyond the traditional sectors and we find defensive tilt through idiosyncratic cases.
- However, we are cautious on growth and large caps.

EM Equities

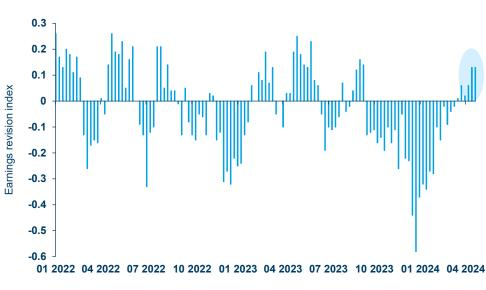
- The macro story for EM is well in place, but we prefer to benefit from the divergences in Asia, LatAm.
- In Asia, although we see better growth prospects in China, the underlying demand is likely to remain weak. However, countries like Korea, Indonesia (financials) and India (changes to global supply chain) look appealing. Brazilian valuations are also attractive.
- But we are cautious on energy, materials sectors.

AUTHORS

BARRY GLAVIN HEAD OF EQUITY PLATFORM

YERLAN SYZDYKOV GLOBAL HEAD OF EMERGING MARKETS

> MARCO PIRONDINI CIO OF US INVESTMENT MANAGEMENT



Citigroup Pan European earnings revision index

Source: Amundi Investment Institute, Bloomberg, 26 April 2024. Positive reading means an optimistic earnings outlook, whereas negative reading indicates the opposite.

VIEWS

Amundi asset class views

In focus this month

• Value stocks in EU, Japan and US could benefit from a broadening of the rally outside of US tech and large caps. This would be further supported by its valuation gap with growth in the US and Europe.

Equity and global factors

Regions	Change vs M-1		-	=	+	++		Global Factors	Change vs M-1		-	=	+	++	
US		•						Growth		•					
Europe					•			Value					•		
Japan		◆						Small caps		•					
EM					•	•		Quality					•		
China				٠				Low Volatility				٠			
EM ex China					•	•		Momentum				٠			
India					•	•		High Dividend				٠			

Fixed income & FX

Govies	Change vs M-1	 -	=	+	++	Credit	Change vs M-1	 -	=	+	++
US				•		US IG			•		
EU core			٠			US HY		•			
EU periph.			٠			EU IG				•	
UK				•		EU HY	•	•			
Japan		•									
EM Bonds	Change vs M-1	 -	=	+	++	FX	Change vs M-1	 -	=	+	++
China govt.			٠			USD				•	
India govt.				•		EUR		•			
EM HC				•		GBP		•	•		
EM LC	\bullet		٠			JPY				•	
EM corp.						CNY					

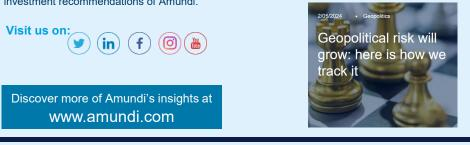
Source: Summary of views expressed at the most recent global investment committee held on **24 April 2024**. Views relative to a EUR-based investor. Views range from double minus to double positive, = refers to a neutral stance. This material represents an assessment of the market at a specific time and is not intended to be a forecast of future events or a guarantee of future results. This information should not be relied upon by the reader as research, investment advice or a recommendation regarding any fund or any security in particular. This information is strictly for illustrative and educational purposes and is subject to change. This information does not represent the actual current, past or future asset allocation or portfolio of any Amundi product. FX table shows absolute FX views of the Global Investment Committee.

Downgrade vs previous month Upgrade vs previous month



Amundi Investment Institute

In an increasingly complex and changing world, investors have expressed a critical need to better understand their environment and the evolution of investment practices in order to define their asset allocation and help construct their portfolios. Situated at the heart of the global investment process, the Amundi Investment Institute's objective is to provide thought leadership, strengthen the advice, training and daily dialogue on these subjects across all assets for all its clients – distributors, institutions and corporates. The Amundi Investment Institute brings together Amundi's research, market strategy, investment insights and asset allocation advisory activities. Its aim is to project the views and investment recommendations of Amundi.



Contributors

BERTINO Claudia, Head of Amundi Investment Insights & Publishing

FIOROT Laura, Head of Investment Insights & Client Division

CARULLA Pol, Investment Insights and Client Division Specialist

DHINGRA Ujjwal, Investment Insights and Client Division Specialist

NIALL Paula, Investment Insights and Client Division Specialist

PANELLI Francesca, Investment Insights and Client Division Specialist

DEFINITION ABBREVIATIONS

Currency abbreviations: USD – US dollar, BRL – Brazilian real, JPY – Japanese yen, GBP – British pound sterling, EUR – Euro, CAD – Canadian dollar, SEK – Swedish krona, NOK – Norwegian krone, CHF – Swiss Franc, NZD – New Zealand dollar, AUD – Australian dollar, CNY – Chinese Renminbi, CLP – Chilean Peso, MXN – Mexican Peso, IDR – Indonesian Rupiah, RUB – Russian Ruble, ZAR – South African Rand, TRY – Turkish lira, KRW – South Korean Won, THB – Thai Baht, HUF – Hungarian Forint.

IMPORTANT INFORMATION

The MSCI information may only be used for your internal use, may not be reproduced or disseminated in any form and may not be used as a basis for or a component of any financial instruments or products or indices. None of the MSCI information is intended to constitute investment advice or a recommendation to make (or refrain from making) any kind of investment decision and may not be relied on as such. Historical data and analysis should not be taken as an indication or guarantee of any future performance analysis, forecast or prediction. The MSCI information is provided on an "as is" basis and the user of this information assumes the entire risk of any use made of this information. MSCI, each of its affiliates and each other person involved in or related to compiling, computing or creating any MSCI information (collectively, the "MSCI Parties") expressly disclaims all warranties (including, without limitation, any warranty of originality, accuracy, completeness, timeliness, non-infringement, merchantability and fitness for a particular purpose) with respect to this information. Without limiting any of the foregoing, in no event shall any MSCI Party have any liability for any direct, indirect, special, incidental, punitive, consequential (including, without limitation, lost profits) or any other damages. (www.mscibarra.com). The Global Industry Classification Standard (GICS) SM was developed by and is the exclusive property and a service mark of Standard & Poor's and MSCI. Neither Standard & Poor's, MSCI nor any other party involved in making or compiling any GICS classifications makes any express or implied warranties or representations with respect to such standard or classification (or the results to be obtained by the use thereof), and all such parties hereby expressly disclaim all warranties of originality, accuracy, completeness, merchantability or fitness for a particular purpose with respect to any of such standard or classification. Without limiting any of the forgoing, in no event shall Standard & Poor's, MSCI, any of their affiliates or any third party involved in making or compiling any GICS classification have any liability for any direct, indirect, special, punitive, consequential or any other damages (including lost profits) even if notified of the possibility of such damages.

This document is solely for informational purposes. This document does not constitute an offer to sell, a solicitation of an offer to buy, or a recommendation of any security or any other product or service. Any securities, products, or services referenced may not be registered for sale with the relevant authority in your jurisdiction and may not be regulated or supervised by any governmental or similar authority in your jurisdiction. Any information contained in this document may only be used for your internal use, may not be reproduced or redisseminated in any form and may not be used as a basis for or a component of any financial instruments or products or indices. Furthermore, nothing in this document is intended to provide tax, legal, or investment advice. Unless otherwise stated, all information contained in this document is from Amundi Asset Management S.A.S. and is as of 24 April 2024. Diversification does not guarantee a profit or protect against a loss. This document is provided on an "as is" basis and the user of this information assumes the entire risk of any use made of this information. Historical data and analysis should not be taken as an indication or guarantee of any future performance analysis, forecast or prediction. The views expressed regarding market and economic trends are those of the author and not necessarily Amundi Asset Management S.A.S. and are subject to change at any time based on market and other conditions, and there can be no assurance that countries, markets or sectors will perform as expected. These views should not be relied upon as investment advice, a security recommendation, or as an indication of trading for any Amundi product. Investment involves risks, including market, political, liquidity and currency risks. Furthermore, in no event shall Amundi have any liability for any direct, indirect, special, incidental, punitive, consequential (including, without limitation, lost profits) or any other damages due to its use. Date of first use: 30 April 2024.

Document issued by Amundi Asset Management, "société par actions simplifiée"- SAS with a capital of €1,143,615,555 - Portfolio manager regulated by the AMF under number GP04000036 - Head office: 91-93 boulevard Pasteur, 75015 Paris - France - 437 574 452 RCS Paris - www.amundi.com.